For a Listing of Upcoming Board Meetings See Page vi of this Table of Contents Santa Monica-Malibu Unified School District Board of Education Meeting MINUTES

February 9, 2013

A special meeting of the Santa Monica-Malibu Unified School District Board of Education was held on Saturday, February 9, 2013, in the District Administrative Offices: 1651 16th Street, Santa Monica, CA. The Board of Education called the meeting to order at 8:42 a.m.

I. CALL TO ORDER

A. Roll Call

Board of Education Members

Laurie Lieberman – President – *excused absence*Maria Leon-Vazquez – Vice President
Ben Allen

Jose Escarce
Ralph Mechur
Nimish Patel

Oscar de la Torre – excused absence

B. Pledge of Allegiance Led by Nimish Patel.

II. BUDGET WORKSHOP

As the District receives information regarding the State budget, as it relates to the development of our budget, Staff will regularly update the Board. These updates will be scheduled at each regular meeting of the Board as well as at this budget workshop until the District budget is adopted in June. These updates may include: new statewide projections, proposed changes to the district budget, enrollment projections, staffing ratios, and other budget-related details.

The presentation and budget priority survey results are attached.

Ms. Maez explained the details of the Governor's new school funding model, called the Local Control Funding Formula (LCFF), including the base grant, two supplemental grants, and the funding formula. Considering one of the two supplemental grants is based on the number of students participating in the Free and Reduced Meal Program, Dr. Escarce wondered if there were strategies to help ensure the more families take advantage of the program.

Ms. Maez projected an interactive Excel sheet to run budget scenarios. Ms. Lyon emphasized the need for each department and school site to examine its duties/programs, determine whether or not those duties/programs are effective or still required, how many people perform those duties or are involved in those programs, and where a 2% reduction can be made. The list of across-the-district reductions will be reviewed by all managers.

Dr. Deloria presented information on the budget priority workshops that staff and parents participated in during November 2012 and the subsequent surveys they completed. About 150-160 people attended the workshops in total, and about one third responded to the anonymous online survey. The results of the budget priority surveys will be shared with principals and managers during their conversations about the 2% across-the-district reductions.

Senior staff answered board member questions regarding whether or not Proposition 98 would be affected by the Governor's new school funding model; if the legislature was

considering lowering the passage threshold for parcel taxes from 2/3; the effects federal budget sequestration would have on local schools; employer contributions to PERS and STRS pensions; how outside funding for personnel would be affected by centralized fundraising; and how some departments' budgets encroach onto the district's general fund.

Ms. Maez summarized the next steps for budget planning for 2013-14. Ms. Lyon reported that Dr. Kelly would be coming forward at a future board meeting with the policy regarding interdistrict permit applications. Dr. Escarce requested that that discussion include an update on the two extra kindergarten classes that were added this year.

Mr. Allen commended staff, especially Ms. Maez, in pulling this comprehensive information together in a very short amount of time. Ms. Lyon also thanked Dr. Deloria and Ms. Washington for conducting the pathway budget priority meetings and compiling the survey information.

II. PUBLIC COMMENTS

Public Comments is the time when members of the audience may address the Board of Education on items not scheduled on the meeting's agenda. All speakers are limited to three (3) minutes. When there is a large number of speakers, the Board may reduce the allotted time to two (2) minutes per speaker. The Brown Act (Government Code) states that Board members may not engage in discussion of issues raised during "VIII. Public Comments" except to ask clarifying questions, make a brief announcement, make a brief report on his or her own activities, or to refer the matter to staff. This Public Comment section is limited to twenty (20) minutes. If the number of persons wishing to address the Board of Education exceeds the time limit, additional time will be provided in **Section XVI. CONTINUATION OF PUBLIC COMMENTS.**

V. ADJOURNMENT

It was moved by Mr. Patel, seconded by Dr. Escarce, and voted 5/0 (Ms. Lieberman and Mr. de la Torre were absent) to adjourn the special meeting at 11:17 a.m. The next regularly scheduled meeting will be on **Thursday, February 21, 2013**, at 5:30 p.m. in the District Administrative Offices: 1651 16th Street, Santa Monica, CA.

| Approved: | 2-21-13 | Janua Jan |
|-----------|---------|-------------------------------|
| 4.22 | | President |
| | | Superintendent Superintendent |

SANTA MONICA-MALIBU UNIFIED SCHOOL DISTRICT

Board of Education Budget Workshop February 9, 2013

Presentation Outline

- Review budget development considerations
- Review the Governor's proposed 2013-14 budget
- Examine SMMUSD 5-year projection using current state funding model
- Look at the impact of the Local Control Funding Formula (LCFF) and Site/Department reductions
- Utilize an interactive spreadsheet "what ifs"
- Review results of Pathway Budget Meeting participants survey
- Discuss plans and timeline moving forward

What are important considerations when developing a school district budget? Educational

- Maintain and develop strong programs that meet the needs of all students
- Support programs designed to close the achievement gap
- Meet State and Federal education requirements for all students

What are important considerations when developing a school district budget? <u>Fiscal</u>

- Fiscal solvency and responsibility including a balanced budget
- Maintain a credit rating that allows the district to fully support a capital facilities program
- Run an smooth, efficient operation

What are important considerations when developing a school district budget? <u>Staffing and Support</u>

- Maintain safe, clean environments for all students, staff and visitors
- Staff all educational and support operations at adequate levels
- Provide fair and comparable salaries to all employees

Governor's Proposed 2013-14 Budget

- On January 17th staff presented information about the Governor's proposed 2013-14 State Budget
- The good news was that for the first time in five years, education funding is expected to go up on a perstudent basis
- Staff also described how fragile the national and state economies were and how that could change the fiscal picture for schools in California
- An outline of the Governor's Local Control Funding Formula was also presented

SMMUSD Revenue Assumptions

- District enrollment 11401
- State Funding
 - Revenue Limit funding at \$5,407.32/student ADA after a 22.272% deficit
 - Lottery Funds are projected to be \$155/ADA
 - Tier III Flexibility is \$4.4 million
- Federal Funding
 - No increases/reductions have been projected
- Local Funding
 - Measure R Parcel Tax is estimated at \$11.2 million
 - Prop Y is estimated at \$6.56 million
 - Cities of Santa Monica and Malibu contribute \$8.4 million
 - Lease revenue is estimated at \$2.3 million

SMMUSD Expenditure Assumptions

| | care / 135amperons |
|--------------|---|
| 25:1 | Statutory Employee Benefits (STRS, PERS, Medicare, SUI, W Comp) remain constant |
| 30:1 25:1 | Step and Column Costs 1.5% increase |
| 30:1 27:1 | • Health and Welfare Costs 7.0% increase |
| 35:1 33:1 | Site Formula dollars remain unchanged K - 5 \$37.75/pupil 6 - 8 \$42.66/pupil 9 - 12 \$63.48/pupil |
| 36:1 |) — y-f-/f-uf |
| | 25:1 30:1 25:1 30:1 27:1 35:1 33:1 |

| SANTA MONICA - MALIBU USD | | | | | |
|---------------------------------|--------------|--------------|---------------|---------------|--------------|
| MULTI-YEAR PROJECTION | | | | | |
| UNRESTRICTED GENERAL FUND | - ASSUMPTION | NS | | | 1/31/2013 |
| Factor | 2012-13 | 2013-14 | 2014-15 | 2015-16 | 2016-17 |
| Statutory COLA | 3.24% | 1.65% | 2.20% | 2.40% | 2.70% |
| Base Revenue Limit Per P2 ADA | \$ 6,844.99 | \$ 6,956.72 | \$ 7,108.70 | \$ 7,278.70 | \$ 7,474.70 |
| Deficit Factor | -22.272% | -22.272% | -22.272% | -22.272% | -22.272% |
| Enrollment Projection* | 11,401 | 11,401 | 11,401 | 11,401 | 11,401 |
| P2 ADA Projection | 10,878 | 10,878 | 10,878 | 10,878 | 10,878 |
| Revenue Limit ADA (Prior Yr) | 10,927 | 10,878 | 10,878 | 10,878 | 10,878 |
| Federal Revenues | 0% | 0% | 0% | 0% | 100% |
| City of Santa Monica | \$ 8,120,245 | \$ 8,282,650 | \$ 8,448,303 | \$ 8,617,269 | \$ 8,789,614 |
| Measure "R" | \$10,924,607 | \$11,208,647 | \$ 11,533,698 | \$ 11,879,708 | \$12,236,100 |
| City of SM /Prop. Y | \$ 6,380,000 | \$ 6,560,000 | \$ 6,756,800 | \$ 6,959,504 | \$ 7,168,289 |
| Lottery | \$154/ADA | \$155/ADA | \$155/ADA | \$155/ADA | \$155/ADA |
| Special Ed COLA - State | 0% | 0% | 0% | 0% | 0% |
| Salary Increase: Certificated* | 0% | 0% | 0% | 0% | 0% |
| Salary Increase: Management | 0% | 0% | 0% | 0% | 0% |
| Salary Increase: Classified | 0% | 0% | 0% | 0% | 0% |
| Step & Column Incr Certificated | 1.50% | 1.50% | 1.50% | 1.50% | 1.50% |
| Step & Column Incr Mgmt. | 1.50% | 1.50% | 1.50% | 1.50% | 1.50% |
| Step & Column Incr Classified | 1.50% | 1.50% | 1.50% | 1.50% | 1.50% |
| Health/Welfare -Annualized | 7% | 7% | 7% | 7% | 7% |
| Workers' Compensation | 2.40% | 2.40% | 2.40% | 2.40% | 2.40% |
| Other Postemployment Benefits | 1.25% | 1.25% | 1.25% | 1.25% | 1.25% |
| Interest Rate | 1.00% | 1.00% | 1.00% | 1.00% | 1.00% |
| Reserve for Uncertainties | 3% | 3% | 3% | 3% | 3% |

| SA | NOM ATNA | NICA - MAL | IBU USD | | | | | | | | |
|---------------------------------|--------------|--------------|--------------|--------------|--------------|--|--|--|--|--|--|
| I | MULTI-YE | AR PROJE | CTION | | | | | | | | |
| UNRESTRICTED GENERAL FUND | | | | | | | | | | | |
| | 2012-13 | 2013-14 | 2014-15 | 2015-16 | 2016-17 | | | | | | |
| Description | 1ST INTERIM | PROJECTED | PROJECTED | PROJECTED | PROJECTED | | | | | | |
| Revenue Limit | 57,874,863 | 58,539,214 | 59,796,960 | 61,197,598 | 62,814,399 | | | | | | |
| Federal Revenue | 300,000 | 300,000 | 300,000 | 300,000 | 300,001 | | | | | | |
| State Revenue | 8,233,407 | 8,432,362 | 8,446,906 | 8,467,852 | 8,489,447 | | | | | | |
| Local Revenue | 28,536,659 | 29,007,045 | 29,744,548 | 30,462,229 | 31,149,752 | | | | | | |
| Local General Fund Contribution | (19,995,197) | (19,284,252) | (19,284,252) | (19,284,252) | (19,284,252) | | | | | | |
| TOTAL REVENUE | 74,949,732 | 76,994,368 | 79,004,163 | 81,143,428 | 83,469,347 | | | | | | |
| TOTAL EXPENDITURE | 80,723,194 | 81,133,735 | 82,924,883 | 84,826,412 | 86,740,901 | | | | | | |
| Increase (Decrease) Fund Bal | (5,773,462) | (4,139,367) | (3,920,720) | (3,682,984) | (3,271,554) | | | | | | |
| Beginning Fund Balance | 17,566,662 | 11,793,200 | 7,653,833 | 3,733,113 | 50,129 | | | | | | |
| EndingFund Balance | 11,793,200 | 7,653,833 | 3,733,113 | 50,129 | (3,221,427) | | | | | | |
| Reserve - Revolving cash, Store | 80,000 | 80,000 | 80,000 | 80,000 | 80,000 | | | | | | |
| Reserve - Deficit Spending | 4,139,367 | 3,920,720 | | | | | | | | | |
| 3% Contingency Reserve | 3,621,527 | 3,624,208 | 3,645,994 | 3,620,000 | 3,620,000 | | | | | | |
| Unappropriated Balance | 3,952,306 | 28,905 | 7,119 | (3,649,871) | (6,921,427) | | | | | | |

Local Control Funding Formula

- Calculated by grade level K-3, 4-6, 7-8 and 9-12
- Begin with Base Grant amounts by grade level
- Add to the Base Grant a Differential Amount for K-3 and 9-12 (CSR and CTE)
- Add an additional 35% above the Base Grant for every student eligible for Free and Reduced, ELD and Foster Care (Unduplicated)
- Compare this entitlement to the current Revenue Limit Calculation plus CSR, EIA and Tier III
- The difference is funded at 10% in the 2013-14 fiscal year

| LOCAL CONTROL FUND | OIN | G FORMULA | CA | LCULATION | | | | | |
|--------------------|-----|------------|----|------------|------------------|-----|-------------|-----|------------|
| | | | | | | | | | |
| | | K-3 | | 4-6 | 7-8 | | 9-12 | тот | AL |
| ADA | | 3,148 | | 2,435 | 1,688 | | 3,595 | | |
| BASE GRANT | \$ | 6,342 | \$ | 6,437 | \$ 6,628 | \$ | 7,680 | | |
| DIFFERENTIAL AMT | \$ | 710 | | | | \$ | 215 | | |
| | \$ | 22,199,696 | \$ | 15,674,095 | \$ 11,188,064 | \$ | 28,382,525 | \$ | 77,444,380 |
| SUPPLEMENTAL AMT | | | | | | | | | |
| FREE & REDUCE | | 850 | | 679 | 469 | | 1,066 | | |
| ELD | | | | | | | | | |
| 35% OF BASE | \$ | 2,220 | \$ | 2,253 | \$ 2,320 | \$ | 2,688 | | |
| | \$ | 1,886,745 | \$ | 1,529,753 | \$ 1,087,986 | \$ | 2,865,408 | \$ | 7,369,892 |
| | | | | | | LCF | F | \$ | 84,814,272 |
| | | | | | | RE | /ENUE LIMIT | \$ | 64,194,895 |
| | | | | | | DIF | FERENCE | \$ | 20,619,377 |
| | | | | | | | 10% | \$ | 2,061,938 |

Budget Reductions

- Staff has been asked to examine their individual site or department budgets and identify a minimum of 2% in ongoing reduction
- The total amount expected to be reduced will be approximately \$2.0 million
- Additionally, Senior Cabinet plans to conduct an operational efficiency study and identify additional reductions

Interactive Spreadsheet

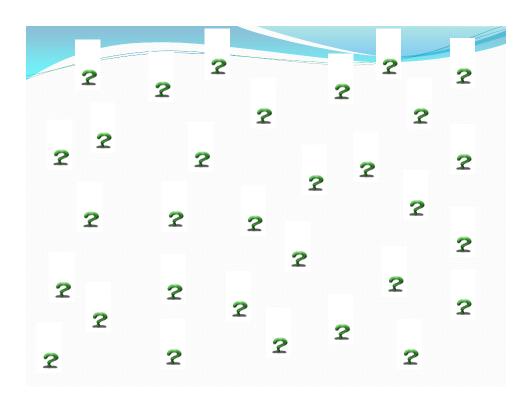


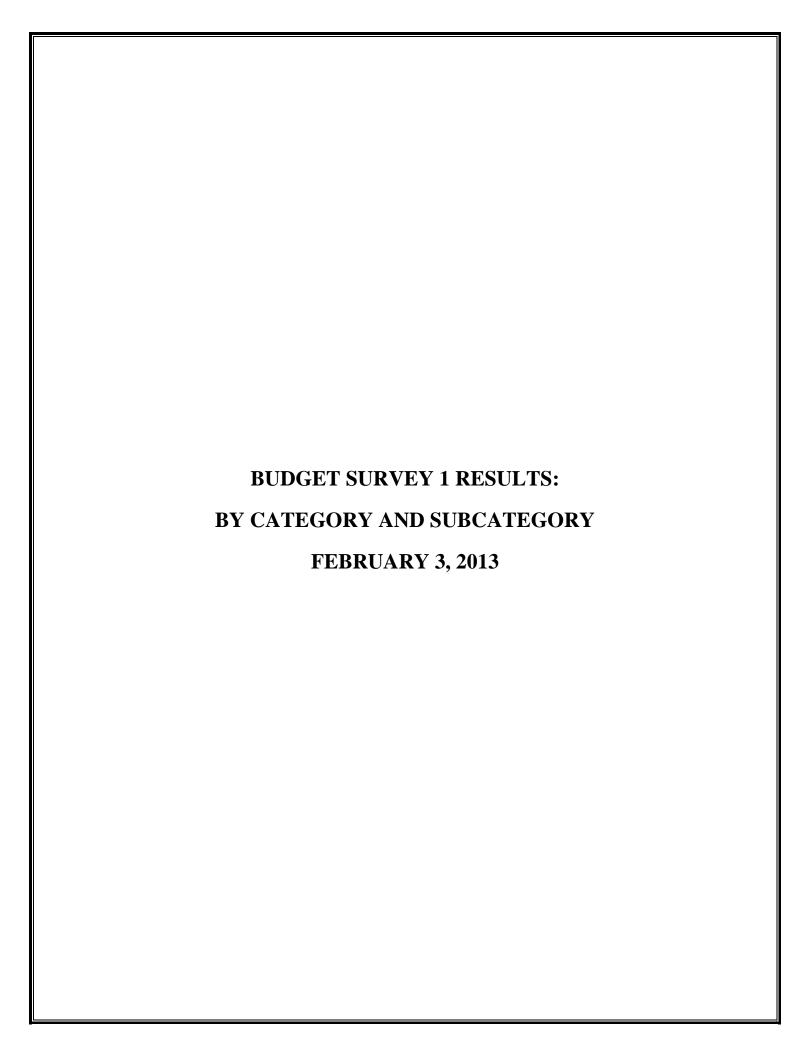
Pathway Budget Meetings and Survey

- A webinar was presented by Superintendent Lyon and CFO Maez on November 2, 2012 to begin the 2013-14 Budget season
- Throughout November, Asst. Superintendents Deloria and Washington lead Budget Pathway meetings
- Participation included site administrators, teachers, classified staff and parents
- Each group was asked to develop priority lists to assist in the budget development
- A survey document was developed to gain additional input and rank the priorities identified during the meetings
- Asst. Superintendent Deloria will present the results of that survey

Next Steps

- Follow the legislative activity and monitor the progress of the Governor's budget
- Meet and work with site administrators and department to identify reductions
- Provide regular Board updates at BOE meetings
- Prepare and present a preliminary budget at the June 6th BOE meeting
- Conduct a public hearing prior the budget adoption at the June 26th BOE meeting





INSTRUCTIONAL PROGRAMS

| MATERIAL RESOURCES AND TECHNOLOGY | | | | |
|--|----|----|----|----|
| | 1 | 2 | 3 | 4 |
| Classroom technology for student Use (Laptops, tablets, etc.) | 0 | 15 | 45 | 40 |
| Technology for teacher use (ELMOs, SMART Boards, etc.) | 2 | 15 | 38 | 43 |
| Computer labs | 17 | 23 | 30 | 30 |
| Science labs | 4 | 26 | 23 | 47 |
| Instructional software | 6 | 19 | 43 | 32 |
| Science equipment | 9 | 17 | 38 | 36 |
| Textbooks | 6 | 19 | 34 | 40 |
| High Interest Reading Materials | 4 | 13 | 45 | 38 |
| Supplemental materials/Teacher resources (Leveled readers, math resources, etc.) | 6 | 21 | 36 | 34 |
| Student materials for common core standards practice | 2 | 15 | 43 | 40 |
| Diagnostic/Formative software | 9 | 17 | 38 | 34 |
| Library books, periodicals, e-books, etc. | 13 | 23 | 40 | 23 |
| Classroom art/student supplies | 19 | 40 | 26 | 15 |
| Programs During the School Day | .1 | | | |
| | 1 | 2 | 3 | 4 |
| Physical education | 4 | 15 | 43 | 38 |
| Public speaking/Presentation skills | 11 | 36 | 30 | 23 |
| Debate | 26 | 38 | 21 | 15 |
| Drama | 23 | 47 | 15 | 15 |
| Elementary Science | 4 | 9 | 28 | 57 |
| Middle School Science | 2 | 13 | 19 | 62 |
| High School Science | 2 | 6 | 17 | 70 |
| Elementary Art | 19 | 26 | 34 | 21 |
| Elementary Music | 11 | 19 | 43 | 26 |
| Elementary Dance | 40 | 34 | 15 | 11 |
| Secondary Art | 11 | 26 | 34 | 26 |
| Secondary Music | 9 | 23 | 28 | 34 |
| Secondary Dance | 30 | 34 | 17 | 13 |
| Positive/Safe schools programs (Anti-bullying, character-building, etc.) | 4 | 23 | 32 | 38 |
| CAHSEE Classes | 19 | 19 | 28 | 26 |
| Library | 11 | 17 | 38 | 34 |
| AP Classes | 2 | 11 | 28 | 53 |
| Advanced/Honors Classes | 2 | 9 | 21 | 62 |
| AVID | 11 | 19 | 32 | 34 |
| ELD for English Learners | 4 | 19 | 17 | 57 |
| Reading support/Intervention | 4 | 6 | 19 | 38 |
| Math support/Intervention | 4 | 4 | 23 | 68 |
| Writing support/Intervention | 6 | 4 | 28 | 62 |
| Enrichment in reading, math, etc. | 11 | 9 | 43 | 36 |
| STEM | 6 | 2 | 43 | 49 |
| Immersion Education | 23 | 23 | 34 | 15 |
| | | | | 11 |

| MATERIAL RESOURCES AND TECHNOLOGY | | | | | | | | | |
|---|----|----|----|----|--|--|--|--|--|
| | 1 | 2 | 3 | 4 | | | | | |
| Foreign Language | 2 | 23 | 34 | 38 | | | | | |
| Secondary course variety | 6 | 26 | 40 | 23 | | | | | |
| Study Skills | 6 | 21 | 34 | 34 | | | | | |
| STAFFING AND OTHER | | | | | | | | | |
| | 1 | 2 | 3 | 4 | | | | | |
| Instructional Assistants | 13 | 21 | 28 | 38 | | | | | |
| Teacher leaders | 15 | 17 | 30 | 38 | | | | | |
| Counselors/Advisors | 4 | 9 | 36 | 47 | | | | | |
| Assistant Principals | 11 | 4 | 51 | 30 | | | | | |
| Department Chairs/Grade Level Leaders | 13 | 17 | 57 | 9 | | | | | |
| High Quality Teachers | 0 | 2 | 17 | 79 | | | | | |
| Reading Intervention Teachers | 0 | 11 | 36 | 53 | | | | | |
| Math Intervention Teachers | 0 | 13 | 34 | 53 | | | | | |
| Elementary Music Teachers | 13 | 36 | 28 | 21 | | | | | |
| Elementary Specialists (Art, science, technology, etc.) | 11 | 32 | 26 | 28 | | | | | |
| Maintain/Lower class size | 6 | 19 | 30 | 40 | | | | | |
| Protect Instructional Time/Number of Days | 4 | 6 | 32 | 55 | | | | | |

STUDENT SUPPORT

| HEALTH AND SAFETY | | | | |
|---|----|----|----|----|
| | 1 | 2 | 3 | 4 |
| Student access to physical/mental health services | 0 | 13 | 38 | 47 |
| Social-emotional student support | 0 | 11 | 40 | 49 |
| Character education | 4 | 26 | 38 | 32 |
| Anti-bullying education | 4 | 13 | 43 | 38 |
| Nutritional meals | 6 | 15 | 26 | 53 |
| Student wellness education | 4 | 27 | 40 | 26 |
| Disaster preparedness (Earthquake, intruder, fire, etc.) | 4 | 9 | 28 | 55 |
| Positive school climate | 2 | 11 | 30 | 57 |
| Campus supervision | 4 | 2 | 32 | 62 |
| Safe and clean facilities | 0 | 0 | 17 | 83 |
| Secure schools | 2 | 6 | 21 | 70 |
| Crisis intervention | 0 | 11 | 34 | 53 |
| Physical activity daily | 6 | 13 | 36 | 45 |
| STAFFING | | | 1 | |
| | 1 | 2 | 3 | 4 |
| Administrative/Office support staff | 0 | 11 | 51 | 32 |
| Effective (Non-clerical) instructional assistants | 6 | 21 | 38 | 32 |
| On-site Nurse/Health staff | 0 | 13 | 53 | 34 |
| Middle school counselors | 4 | 15 | 45 | 30 |
| High school counselors/advisors | 4 | 4 | 34 | 49 |
| High school college counselors | 2 | 9 | 32 | 51 |
| Assistant Principals | 6 | 6 | 40 | 43 |
| Special Education Counselors | 17 | 26 | 30 | 23 |
| Attendance Clerks | 9 | 28 | 32 | 32 |
| Psychologists (for all students) | 2 | 26 | 28 | 40 |
| Bilingual office staff | 21 | 26 | 26 | 28 |
| Speech Pathologist | 4 | 21 | 43 | 32 |
| Librarians/Elementary Library Clerks | 13 | 13 | 40 | 32 |
| Campus/School security staff | 4 | 13 | 36 | 45 |
| Lunch aides | 21 | 28 | 32 | 15 |
| PE aides | 19 | 40 | 49 | 15 |
| Community outreach liaisons | 19 | 32 | 21 | 19 |
| Math specialists/Coaches | 11 | 13 | 43 | 34 |
| Literacy specialists/Coaches | 9 | 15 | 36 | 40 |
| Support Programs | | | | |
| | 1 | 2 | 3 | 4 |
| Intervention/Parallel classes during the school day (Grades 6 – 12_ | 4 | 23 | 23 | 45 |
| Targeted small group intervention during the school day (K-5) | 6 | 23 | 23 | 45 |
| Peer tutoring program | 13 | 36 | 34 | 11 |
| Targeted small group enrichment during the school day (K-5) | 9 | 36 | 15 | 36 |
| Support for English Learners | 9 | 28 | 34 | 28 |
| Summer school: Remedial | 11 | 28 | 28 | 32 |
| Summer school: Enrichment | 34 | 32 | 21 | 11 |
| Afterschool/Saturday AP exam preparation | 26 | 23 | 32 | 11 |

STUDENT SUPPORT

| Support Programs | | | | |
|--|----|----|----|----|
| | 1 | 2 | 3 | 4 |
| Afterschool homework support | 4 | 21 | 38 | 36 |
| Afterschool intervention: Content specific (Spanish, chemistry, etc.) | 6 | 38 | 30 | 21 |
| Online courses for credit recovery (APEX) | 6 | 30 | 28 | 28 |
| Afterschool tutoring (1-1) | 15 | 26 | 38 | 19 |
| Career exploration | 17 | 38 | 28 | 15 |
| Gifted education | 19 | 36 | 23 | 17 |
| Transition programs (Elementary to Middle, Middle to High) | 15 | 40 | 28 | 15 |
| Childcare | 30 | 13 | 30 | 26 |
| AVID or other college prep. support | 15 | 21 | 30 | 32 |
| Field trips | 26 | 28 | 30 | 17 |
| Grief groups | 15 | 43 | 26 | 17 |
| Counseling groups (anger, divorce, etc.) | 6 | 34 | 32 | 26 |
| Substance abuse groups (AA, MA, Alateen, etc.) | 15 | 28 | 34 | 19 |
| Advocacy programs for under-represented students (Hispanic, black, male, etc.) | 15 | 21 | 32 | 30 |
| Professional Development | , | • | | |
| | 1 | 2 | 3 | 4 |
| Teacher training (Differentiated instruction) | 4 | 15 | 26 | 53 |
| Instructional assistants | 9 | 17 | 21 | 49 |
| Parent education | 19 | 38 | 28 | 15 |
| Teacher training: Special education topics | 4 | 26 | 23 | 43 |
| Mental health training: parents, staff | 9 | 30 | 28 | 30 |
| Substitute teacher training | 15 | 28 | 38 | 19 |
| Staff training: Cultural proficiency, diversity, etc. | 13 | 28 | 23 | 36 |
| Technology | • | • | | |
| | 1 | 2 | 3 | 4 |
| Student access to technology and adaptive equipment | 4 | 13 | 40 | 34 |
| At-home access to technology tools | 23 | 32 | 26 | 19 |
| Illuminate or other efficient and effective student information system | 9 | 4 | 28 | 60 |
| Every student should have his/her own computer for home and school use | 30 | 21 | 26 | 23 |
| Math software to assess, diagnose and reteach | 6 | 11 | 40 | 43 |
| Reading/writing software that can assess, diagnose and reteach | 6 | 15 | 36 | 40 |
| Other | , | • | | |
| | 1 | 2 | 3 | 4 |
| Appropriate homework | 6 | 6 | 32 | 53 |
| Promote good school attendance | 4 | 6 | 26 | 64 |
| Fair discipline process | 2 | 2 | 36 | 55 |
| Quality intervention materials | 4 | 9 | 40 | 43 |
| Service learning with community mentors | 21 | 32 | 3 | 17 |
| 201/100 100111115 //// 001111101110/ | | | | |

EFFICIENCY IDEAS

Instructional Programs

- 1. Good, district-wide instructional framework
- 2. Good evaluation systems for teachers
- 3. Invest in quality, ongoing teacher training (for all teachers!)
- 4. Align the afterschool program to what kids see during the day or what they need

Student Support

- 1. Better software and systems
- 2. Convene regular support meetings to review kids in trouble
- 3. Start quality intervention for reading and math in K-5 so problems do accumulate by high school
- 4. Secondary in-class tutors
- 5. Parent volunteers to work in libraries, etc. (make sure they are trained)
- 6. Leverage community programs so that district/school programs can be reduced
- 7. Has one job for counselors (extra pay for advisors isn't warranted)

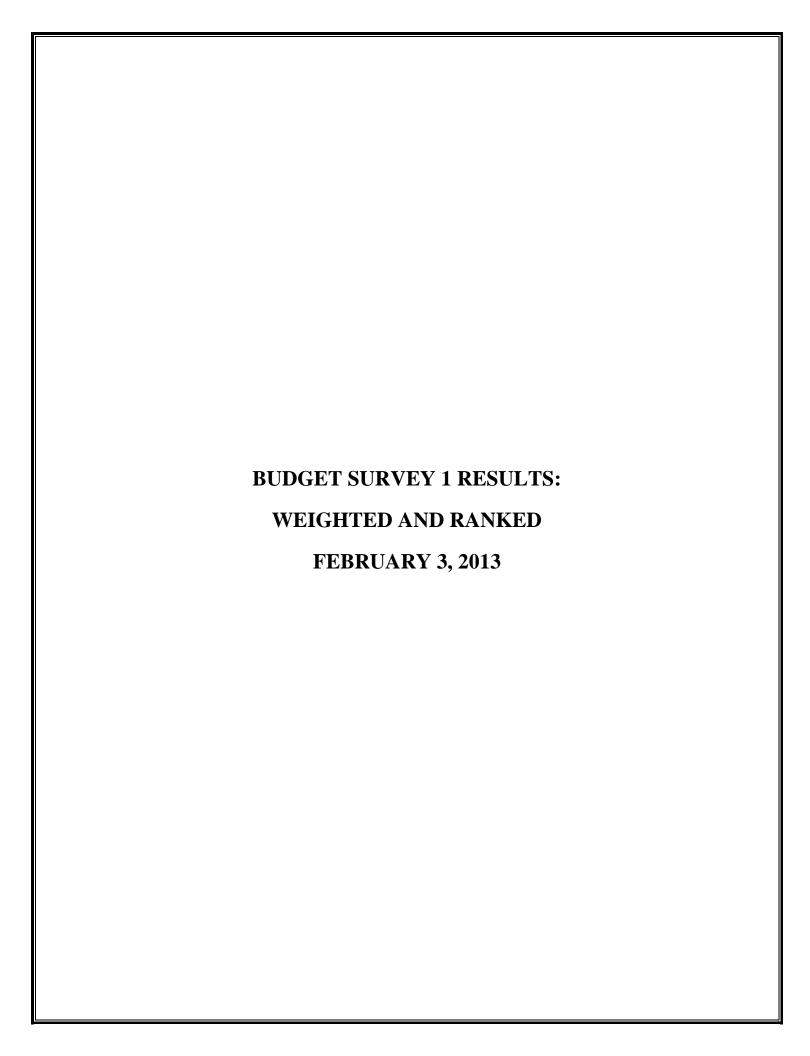
POSSIBLE CUTS

Instructional Program

- 1. Music
- 2. AP Classes
- 3. Summer School
- 4. Counseling
- 5. Art
- 6. Anything not core
- 7. Anything that has two teachers (Band at high school)
- 8. 6th grade electives
- 9. Middle school ASB
- 10. Instructional assistants

Student Support

- 1. Counselors, psychologists
- 2. Fewer administrators
- 3. Less finance staff
- 4. Outreach specialists
- 5. Pullout academic support (it isn't working)
- 6. Community liaisons
- 7. Non-academic afterschool programs
- 8. HS advisors



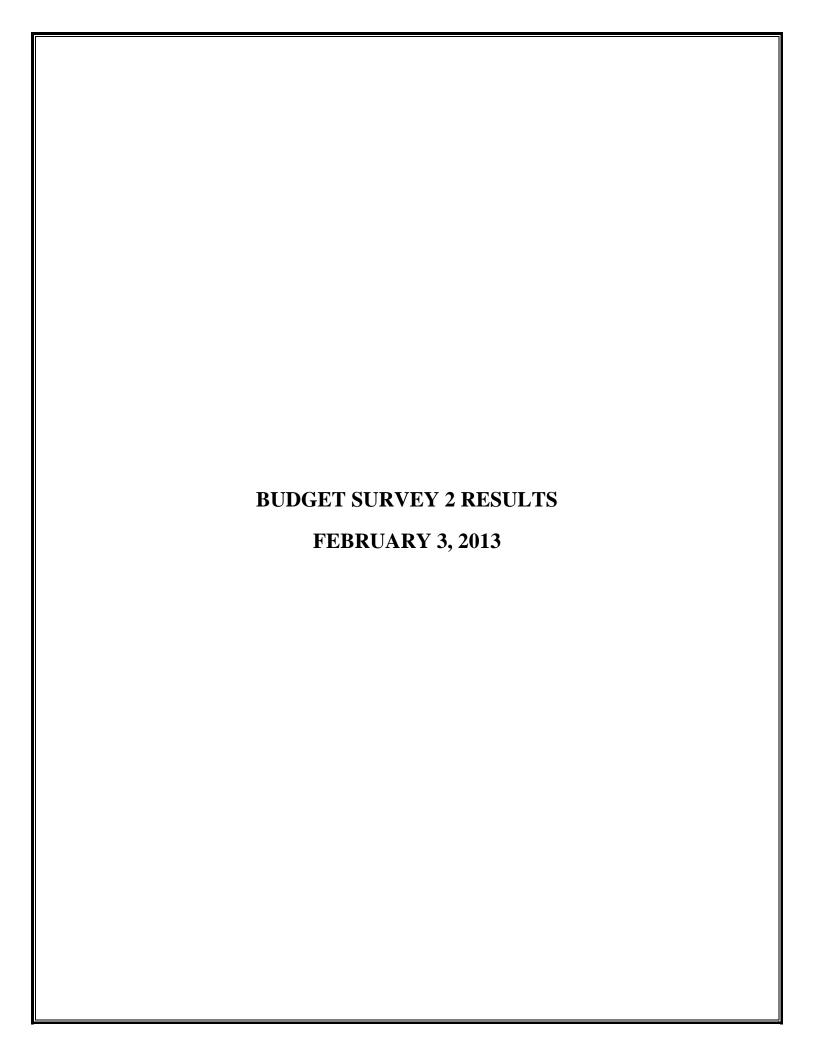
INSTRUCTIONAL PROGRAMS

Total = $(C1 \times 1) + (C2 \times 2) + (C3 \times 3) = (C4 \times 4)$

| Item | 1 | 2 | 3 | 4 | Total |
|--|----------|----------|----------|----------|------------|
| Service learning with community mentors | 21 | 32 | 3 | 17 | 162 |
| Elementary Dance | 40 | 34 | 15 | 11 | 197 |
| Secondary Dance | 30 | 34 | 17 | 13 | 201 |
| Summer school: Enrichment | 34 | 32 | 21 | 11 | 205 |
| Afterschool/Saturday AP exam preparation | 26 | 23 | 32 | 11 | 212 |
| Drama | 23 | 47 | 15 | 15 | 222 |
| Community outreach liaisons | 19 | 32 | 21 | 19 | 222 |
| Debate | 26 | 38 | 21 | 15 | 225 |
| Reading support/Intervention | 4 | 6 | 19 | 38 | 225 |
| Gifted education | 19 | 36 | 23 | 17 | 228 |
| Immersion Education | 23 | 23 | 34 | 15 | 231 |
| Peer tutoring program | 13 | 36 | 34 | 11 | 231 |
| Sustainability/Environmental education | 23 | 23 | 40 | 11 | 233 |
| Lunch aides | 21 | 28 | 32 | 15 | 233 |
| Classroom art/student supplies | 19 | 40 | 26 | 15 | 237 |
| Career exploration | 17 | 38 | 28 | 15 | 237 |
| Parent education | 19 | 38 | 28 | 15 | 239 |
| Transition programs (Elementary to Middle, Middle to High) | 15 | 40 | 28 | 15 | 239 |
| Field trips | 26 | 28 | 30 | 17 | 240 |
| At-home access to technology tools | 23 | 32 | 26 | 19 | 241 |
| Every student should have his/her own computer for home and school use | 30 | 21 | 26 | 23 | 242 |
| CAHSEE Classes | 19 | 19 | 28 | 26 | 245 |
| Grief groups | 15 | 43 | 26 | 17 | 247 |
| Access to library and other school facilities outside of the school day | 23 | 28 | 19 | 28 | 248 |
| Substance abuse groups (AA, MA, Alateen, etc.) | 15 | 28 | 34 | 19 | 249 |
| Childcare | 30 | 13 | 30 | 26 | 250 |
| Special Education Counselors | 17 | 26 | 30 | 23 | 251 |
| Elementary Music Teachers | 13 | 36 | 28 | 21 | 253 |
| Department Chairs/Grade Level Leaders | 13 | 17 | 57 | 9 | 254 |
| Afterschool intervention: Content specific (Spanish, chemistry, etc.) | 6 | 38 | 30 | 21 | 256 |
| Elementary Art | 19 | 26 | 34 | 21 | 257 |
| Afterschool tutoring (1-1) | 15 15 | 26 | 38 | 19 | 257 |
| Substitute teacher training Online courses for credit recovery (APEX) | 6 | 28 30 | 38 28 | 19 28 | 261 262 |
| | 21 | 26 | 26 | 28 | 263 |
| Bilingual office staff Public speaking/Presentation skills | 11 | 36 | 30 | 23 | 265 |
| Elementary Specialists (Art, science, technology, etc.) | 11 | 32 | 26 | 28 | 265 |
| Secondary Art | 11 | 26 | 34 | 26 | 269 |
| Targeted small group enrichment during the school day (K-5) | 9 | 36 | 15 | 36 | 270 |
| Secondary course variety | 6 | 26 | 40 | 23 | 270 |
| Library books, periodicals, e-books, etc. | 13 | 23 | 40 | 23 | 271 |
| Computer labs | 17 | 23 | 30 | 30 | 273 |
| Advocacy programs for under-represented students (Hispanic, black, male, | 15 | 21 | 32 | 30 | 273 |
| etc.) | 13 | | 32 | 30 | 213 |
| ctc.) | | 1 | | | |

| Item | 1 | 2 | 3 | 4 | Total |
|--|----|----|----|----|-------|
| Mental health training: parents, staff | 9 | 30 | 28 | 30 | 273 |
| Counseling groups (anger, divorce, etc.) | 6 | 34 | 32 | 26 | 274 |
| AVID or other college prep. support | 15 | 21 | 30 | 32 | 275 |
| Secondary Music | 9 | 23 | 28 | 34 | 275 |
| Summer school: Remedial | 11 | 28 | 28 | 32 | 279 |
| Support for English Learners | 9 | 28 | 34 | 28 | 279 |
| AVID | 11 | 19 | 32 | 34 | 281 |
| Staff training: Cultural proficiency, diversity, etc. | 13 | 28 | 23 | 36 | 282 |
| Elementary Music | 11 | 19 | 43 | 26 | 282 |
| Student wellness education | 4 | 27 | 40 | 26 | 282 |
| Study Skills | 6 | 21 | 34 | 34 | 286 |
| Student access to technology and adaptive equipment | 4 | 13 | 40 | 34 | 286 |
| Librarians/Elementary Library Clerks | 13 | 13 | 40 | 32 | 287 |
| Attendance Clerks | 9 | 28 | 32 | 32 | 289 |
| Middle school counselors | 4 | 15 | 45 | 30 | 289 |
| Effective (Non-clerical) instructional assistants | 6 | 21 | 38 | 32 | 290 |
| Teacher leaders | 15 | 17 | 30 | 38 | 291 |
| Instructional Assistants | 13 | 21 | 28 | 38 | 291 |
| Assistant Principals | 11 | 4 | 51 | 30 | 292 |
| Supplemental materials/Teacher resources (Leveled readers, math | 6 | 21 | 36 | 34 | 292 |
| resources, etc.) | | | | | |
| Diagnostic/Formative software | 9 | 17 | 38 | 34 | 293 |
| Maintain/Lower class size | 6 | 19 | 30 | 40 | 294 |
| Library | 11 | 17 | 38 | 34 | 295 |
| Teacher training: Special education topics | 4 | 26 | 23 | 43 | 297 |
| Character education | 4 | 26 | 38 | 32 | 298 |
| Positive/Safe schools programs (Anti-bullying, character-building, etc.) | 4 | 23 | 32 | 38 | 298 |
| Psychologists (for all students) | 2 | 26 | 28 | 40 | 298 |
| Intervention/Parallel classes during the school day (Grades 6 – 12_ | 4 | 23 | 23 | 45 | 299 |
| Science equipment | 9 | 17 | 38 | 36 | 301 |
| Targeted small group intervention during the school day (K-5) | 6 | 23 | 23 | 45 | 301 |
| Instructional software | 6 | 19 | 43 | 32 | 301 |
| Math specialists/Coaches | 11 | 13 | 43 | 34 | 302 |
| Enrichment in reading, math, etc. | 11 | 9 | 43 | 36 | 302 |
| Instructional assistants | 9 | 17 | 21 | 49 | 302 |
| Foreign Language | 2 | 23 | 34 | 38 | 302 |
| Speech Pathologist | 4 | 21 | 43 | 32 | 303 |
| Administrative/Office support staff | 0 | 11 | 51 | 32 | 303 |
| Reading/writing software that can assess, diagnose and reteach | 6 | 15 | 36 | 40 | 304 |
| Afterschool homework support | 4 | 21 | 38 | 36 | 304 |
| PE aides | 19 | 40 | 49 | 15 | 306 |
| Textbooks | 6 | 19 | 34 | 40 | 306 |
| Literacy specialists/Coaches | 9 | 15 | 36 | 40 | 307 |
| Assistant Principals | 6 | 6 | 40 | 43 | 310 |
| High school counselors/advisors | 4 | 4 | 34 | 49 | 310 |
| Anti-bullying education | 4 | 13 | 43 | 38 | 311 |
| Science labs | 4 | 26 | 23 | 47 | 313 |

| Item | 1 | 2 | 3 | 4 | Total |
|--|---|----|----|----|-------|
| Quality intervention materials | 4 | 9 | 40 | 43 | 314 |
| Physical education | 4 | 15 | 43 | 38 | 315 |
| High Interest Reading Materials | 4 | 13 | 45 | 38 | 317 |
| Campus/School security staff | 4 | 13 | 36 | 45 | 318 |
| Counselors/Advisors | 4 | 9 | 36 | 47 | 318 |
| Technology for teacher use (ELMOs, SMART Boards, etc.) | 2 | 15 | 38 | 43 | 318 |
| Physical activity daily | 6 | 13 | 36 | 45 | 320 |
| Math software to assess, diagnose and reteach | 6 | 11 | 40 | 43 | 320 |
| AP Classes | 2 | 11 | 28 | 53 | 320 |
| High school college counselors | 2 | 9 | 32 | 51 | 320 |
| ELD for English Learners | 4 | 19 | 17 | 57 | 321 |
| Student materials for common core standards practice | 2 | 15 | 43 | 40 | 321 |
| On-site Nurse/Health staff | 0 | 13 | 53 | 34 | 321 |
| Teacher training (Differentiated instruction) | 4 | 15 | 26 | 53 | 324 |
| Classroom technology for student Use (Laptops, tablets, etc.) | 0 | 15 | 45 | 40 | 325 |
| Nutritional meals | 6 | 15 | 26 | 53 | 326 |
| Appropriate homework | 6 | 6 | 32 | 53 | 326 |
| Disaster preparedness (Earthquake, intruder, fire, etc.) | 4 | 9 | 28 | 55 | 326 |
| Student access to physical/mental health services | 0 | 13 | 38 | 47 | 328 |
| Advanced/Honors Classes | 2 | 9 | 21 | 62 | 331 |
| Protect Instructional Time/Number of Days | 4 | 6 | 32 | 55 | 332 |
| Middle School Science | 2 | 13 | 19 | 62 | 333 |
| Elementary Science | 4 | 9 | 28 | 57 | 334 |
| Fair discipline process | 2 | 2 | 36 | 55 | 334 |
| STEM | 6 | 2 | 43 | 49 | 335 |
| Crisis intervention | 0 | 11 | 34 | 53 | 336 |
| Social-emotional student support | 0 | 11 | 40 | 49 | 338 |
| Math Intervention Teachers | 0 | 13 | 34 | 53 | 340 |
| Illuminate or other efficient and effective student information system | 9 | 4 | 28 | 60 | 341 |
| Positive school climate | 2 | 11 | 30 | 57 | 342 |
| Reading Intervention Teachers | 0 | 11 | 36 | 53 | 342 |
| High School Science | 2 | 6 | 17 | 70 | 345 |
| Writing support/Intervention | 6 | 4 | 28 | 62 | 346 |
| Promote good school attendance | 4 | 6 | 26 | 64 | 350 |
| Campus supervision | 4 | 2 | 32 | 62 | 352 |
| Math support/Intervention | 4 | 4 | 23 | 68 | 353 |
| Secure schools | 2 | 6 | 21 | 70 | 357 |
| High Quality Teachers | 0 | 2 | 17 | 79 | 371 |
| Safe and clean facilities | 0 | 0 | 17 | 83 | 383 |



CO-CURRICULAR AND EXTRA-CURRICULAR PROGRAMS

| Co-curricular Programs | | | | |
|--|----|----|----|----|
| | 1 | 2 | 3 | 4 |
| Programs that increase enrollment and success in college (AVID) | 6 | 3 | 37 | 54 |
| Band/Orchestra | 9 | 11 | 43 | 37 |
| Choir/Show choir | 9 | 14 | 43 | 34 |
| Drama/Theatre | 6 | 24 | 41 | 29 |
| Dance | 18 | 24 | 32 | 26 |
| Visual arts | 6 | 18 | 50 | 26 |
| 7 or 8 Period day to support student enrollment choices | 9 | 20 | 20 | 51 |
| Athletics during the school day | 21 | 26 | 35 | 18 |
| Athletics after school | 9 | 14 | 31 | 46 |
| Athletic Transportation (District currently fund 40%) | 11 | 31 | 31 | 26 |
| Driver's Education | 43 | 34 | 17 | 6 |
| Student Council/ASB | 14 | 26 | 43 | 17 |
| Extra-curricular Programs | | | | |
| | 1 | 2 | 3 | 4 |
| Student involvement in community events/activities | 14 | 29 | 31 | 26 |
| Community service or volunteering | 6 | 23 | 49 | 23 |
| Young Collegians | 15 | 38 | 21 | 26 |
| Field trips | 23 | 26 | 40 | 11 |
| Assemblies | 21 | 36 | 33 | 9 |
| Academic clubs | 6 | 29 | 46 | 20 |
| Enrichment/Service Clubs | 11 | 29 | 43 | 17 |
| Job shadowing/Internships | 12 | 18 | 38 | 32 |
| Staffing | | | | |
| | 1 | 2 | 3 | 4 |
| Advisors/Coaches | 3 | 18 | 38 | 41 |
| Training for Advisors/Coaches | 12 | 12 | 45 | 30 |
| Custodial Support for activities outside of the school day | 9 | 21 | 35 | 35 |
| Stipends/EDU's for advisors/coaches | 14 | 23 | 40 | 23 |
| Staffing support (ASB, Sports, Band, etc.) | 6 | 23 | 43 | 29 |
| Supervision at school events (Games, concerts, etc.) | 9 | 6 | 40 | 46 |
| Other | | | | |
| | 1 | 2 | 3 | 4 |
| Facilities and fields for practice and/or meetings | 3 | 11 | 34 | 51 |
| Field and facility maintenance | | 3 | 47 | 50 |
| Affordable ticket prices for school events (Games, concerts, etc.) | 26 | 11 | 34 | 29 |
| Safety and security | 0 | 3 | 26 | 71 |
| Staff recognition | 15 | 35 | 26 | 24 |
| Student recognition | 12 | 24 | 29 | 35 |

SCHOOL FACILITIES, SERVICES, AND OPERATIONS

| Facilities | | | | |
|--|---------|----|----------|----------|
| | 1 | 2 | 3 | 4 |
| Library access during and outside of the school day | 26 | 3 | 29 | 43 |
| Adequate parking | 0 | 26 | 43 | 31 |
| Technology-ready classrooms | 0 | 3 | 29 | 69 |
| Outdoor learning spaces | 17 | 17 | 54 | 11 |
| Outdoor social/lunch spaces] | 9 | 23 | 46 | 23 |
| Shaded outdoor seating for students | 11 | 17 | 49 | 23 |
| Adequate classrooms | 0 | 0 | 15 | 85 |
| Indoor and outdoor space for PE | 3 | 20 | 31 | 46 |
| Auditorium/Multi-purpose room for school events | 6 | 11 | 37 | 46 |
| Meeting rooms | 17 6 | 17 | 40 29 | 26 57 |
| Field and gyms for co-curricular programs Energy-efficient facilities | 9 | 9 | 34 | 51 |
| Furniture, Equipment and Supplies | 9 | U | 34 | 31 |
| Turniture, Equipment and Supplies | 1 | 2 | 3 | 4 |
| Classroom furniture | 0 | 17 | 37 | 46 |
| Office furniture | 6 | 32 | 50 | 12 |
| Athletic equipment | 6 | 24 | 35 | 35 |
| Science equipment | 3 | 6 | 31 | 60 |
| Copiers and printers | 0 | 6 | 40 | 54 |
| Safety/Health supplies | 0 | 3 | 31 | 66 |
| Office and custodial supplies | 0 | 3 | 49 | 49 |
| Computers and other hardware | 0 | 3 | 26 | 71 |
| Instructional supplies (pencils, markers, glue sticks, etc.) | 0 | 9 | 54 | 37 |
| Maintenance and Repairs | | | | |
| | 1 | 2 | 3 | 4 |
| Well-working campus and facilities | 0 | 0 | 21 | 79 |
| [School landscaping | 6 | 17 | 51 | 26 |
| Clean classrooms, offices, etc. | 0 | 0 | 14 | 86 |
| Deep cleaning plan | 0 | 14 | 34 | 51 |
| Quick response to repair requests Playground and fields maintenance | 0 | 6 | 20 34 | 80 60 |
| Services and Operations | | U | 34 | UU |
| Services and Operations | 1 | 2 | 3 | 4 |
| Attendance System | 0 | 3 | 43 | 54 |
| Professional development for all staff | 0 | 11 | 40 | 49 |
| Technology support | 0 | 3 | 29 | 68 |
| Discipline system | 0 | 17 | 37 | 46 |
| Teacher collaboration time | 3 | 14 | 31 | 51 |
| Family outreach | 9 | 24 | 35 | 32 |
| Home/School communication systems | 3 | 9 | 49 | 40 |
| Recycling and sustainability | 14 | 26 | 34 | 26 |
| Cafeteria services (Breakfast, lunch, etc.) | 3 | 11 | 49 | 37 |
| Transparent budget procedures | 3 | 0 | 43 | 54 |
| Health screenings | 6 | 23 | 49 | 23 |
| Health services | 3 | 12 | 38 | 47 |

| School website | 3 | 20 | 43 | 34 |
|---|----|----|----|----|
| Language translation | 14 | 6 | 40 | 40 |
| Staffing | 11 | | 10 | 10 |
| Sityjing | 1 | 2 | 3 | 4 |
| Campus/School supervision | 0 | 3 | 23 | 74 |
| Clerical support | 0 | 6 | 56 | 38 |
| Attendance clerks | 3 | 11 | 60 | 26 |
| Library staff | 11 | 11 | 46 | 31 |
| Health staff | 3 | 14 | 43 | 40 |
| Community liaison | 17 | 23 | 31 | 29 |
| Technology support | 0 | 3 | 26 | 71 |
| PE staff | 3 | 14 | 43 | 40 |
| Custodial staff | 0 | 3 | 31 | 66 |
| Counselors/Advisors (Secondary only) | 0 | 9 | 49 | 43 |
| College counselors (SAMO only) | 6 | 21 | 53 | 21 |
| Noon aides | 20 | 26 | 37 | 17 |
| Assistant principals | 3 | 6 | 40 | 51 |
| Instructional assistants | 14 | 17 | 31 | 37 |
| Other | | | | |
| | 1 | 2 | 3 | 4 |
| School Security: Theft and intruder prevention | 6 | 9 | 31 | 54 |
| School Security: Fences, gates, locks, alarms, etc. | 3 | 6 | 29 | 63 |
| Safety: Indoor/outdoor lighting | 0 | 6 | 26 | 69 |
| Safety: School safety plan | 0 | 9 | 20 | 71 |
| Safety: Managing/monitoring hazardous products | 3 | 15 | 32 | 50 |
| Safety: Student safety in science labs | 3 | 6 | 23 | 69 |
| Safety: Student safety on fields/in gyms | 3 | 6 | 21 | 71 |

DISTRICT SERVICES AND OPERATIONS

| Leadership | | | | |
|--|----|----|----------|----------|
| Zeuwersing | 1 | 2 | 3 | 4 |
| Curriculum, instruction and assessment | 0 | 0 | 31 | 69 |
| Closing achievement gaps | 0 | 6 | 29 | 66 |
| Responsive HR department | 0 | 9 | 37 | 54 |
| Effective and healthy labor relations | 6 | 9 | 34 | 51 |
| Vision for all students learning | 6 | 6 | 31 | 57 |
| Vision for family-friend schools | 11 | 14 | 31 | 43 |
| Community and business partnerships | 3 | 6 | 37 | 54 |
| Vision for emerging technologies | 6 | 0 | 34 | 60 |
| Plan for 1-1 computing (Every student has a device and web access | | | | |
| 24-7) | 17 | 20 | 31 | 31 |
| Access and success in math, A-G courses, advanced placement courses | 0 | 0 | 29 | 71 |
| | | | | |
| Professional Development | 1 | 2 | 3 | 4 |
| Training: Closing achievement gans | 0 | 9 | 34 | 57 |
| Training: Closing achievement gaps | 0 | 9 | 50 | 41 |
| Training: How to support for students with disabilities | 3 | 11 | | |
| Training: How to support English learners | 0 | | 51 | 34 63 |
| Training: How to support struggling learners in reading or math | 0 | 6 | 31 49 | |
| Training: Social/Emotional development of students | | 11 | | 40 |
| Training: Differentiated instruction | 6 | 14 | 34 | 51 40 |
| Training: Collaboration | | 14 | 40 | |
| Training: Common core standards and assessments | 3 | 9 | 35 | 56 |
| Training: Technology (Instructional use, workplace use, Illuminate) | 6 | 9 | 44 | 44 |
| Principal mentoring | | 11 | 51 | 31 |
| Educational research | 6 | 11 | 60 | 23 |
| Continuous principal and assistant principal training | 3 | 14 | 37 | 46 |
| Support for new teachers and instructional assistants | 0 | 6 | 29 | 65 |
| Continuous teacher training (for all teachers) | 3 | 6 | 41 | 50 |
| Training for classified staff (attendance clerks, office staff, fiscal/purchasing staff, etc.) | 6 | 11 | 57 | 26 |
| Training in cultural proficiency and/or how to close achievement gaps | 6 | 9 | 38 | 47 |
| Training on improving morale and/or school climate | 6 | 14 | 43 | 37 |
| Technology | | | | |
| 200.00008) | 1 | 2 | 3 | 4 |
| Online access for teachers, parents and students to grades, | 3 | 9 | 31 | 57 |
| assignments, etc. | | | | |
| Maintenance and repair: Computers and other hardware | 0 | 3 | 24 | 74 |
| Maintenance and repair: Network infrastructure | 0 | 3 | 20 | 77 |
| Software support and communication | 0 | 3 | 37 | 60 |
| Responsive school technology support | 0 | 0 | 29 | 71 |
| Accessible technology (1-1 computing/every student has 24 hour access to computer, Internet, etc.) | 20 | 23 | 14 | 43 |
| District and school websites (Current, useful, etc.) | 3 | 18 | 38 | 41 |
| District and school websites (Carrent, dserui, etc.) | 3 | 10 | 50 | 71 |

DISTRICT SERVICES AND OPERATIONS

| Maintenance and Repairs | | | | |
|--|----|----|----|----|
| | 1 | 2 | 3 | 4 |
| Safe facilities for students and staff | 0 | 0 | 17 | 83 |
| Clean facilities for students and staff | 0 | 0 | 23 | 77 |
| Attractive school landscaping | 6 | 23 | 49 | 23 |
| Responsive custodial and repair staff | 0 | 0 | 26 | 74 |
| Safe playgrounds and practice fields | 0 | 3 | 21 | 76 |
| Parking | 0 | 14 | 57 | 29 |
| Storage | 9 | 23 | 46 | 23 |
| Meeting locations | 9 | 23 | 46 | 23 |
| Security: Gates, alarms, locks, etc. | 0 | 11 | 29 | 60 |
| Programs and Services | | | | |
| | 1 | 2 | 3 | 4 |
| Community outreach | 6 | 29 | 38 | 26 |
| Enrichment and support for GATE/advanced learners | 3 | 29 | 38 | 29 |
| Safety protocols: Earthquake, crisis, fire, etc. | 3 | 6 | 32 | 59 |
| Safe and secure schools and district offices | 0 | 12 | 27 | 61 |
| Meeting locations/Testing rooms for HR | 12 | 26 | 53 | 9 |
| Preschool and after-school programs | 21 | 6 | 29 | 44 |
| Special education | 3 | 3 | 47 | 47 |
| English language development | 6 | 6 | 31 | 56 |
| Business operations (payroll, purchasing, budgets, etc.) | 3 | 12 | 26 | 59 |
| Student support services (safety, permits, attendance, etc.) | 0 | 9 | 42 | 48 |
| Transportation | 0 | 12 | 53 | 35 |
| Food services | 9 | 6 | 32 | 53 |
| Teacher coaches | 12 | 24 | 32 | 32 |
| Reading teachers | 0 | 9 | 47 | 44 |
| Support for curriculum, instruction and assessment | 0 | 9 | 39 | 52 |
| Instructional materials and related items | 0 | 6 | 45 | 48 |
| Vertical/Horizontal articulation | 3 | 17 | 57 | 23 |

EFFICIENCY IDEAS

Co-Curricular or Extra-Curricular Programs

- 1. Don't "tax" boosters that support expensive programs
- 2. Rethink athletic director position and sports expenditures at high schools
- 3. Have teachers provide more supervision as part of their contract
- 4. Centralize athletic fundraising
- 5. Better systems and better software

School Facilities, Services and Operations

- 1. Use technology to increase efficiency
- 2. "Close" some of the campuses in summer (less energy, lower security costs, etc.)
- 3. Make all advisors/college counselors just counselors and reduce the number per school
- 4. Get rid of advisors

District Facilities, Services and Operations

- 1. Streamline business procedures. Why does everything take so many people and time?
- 2. Use technology to increase efficiency
- 3. Start monitoring grounds and custodial staff as we are not getting the amount and quality of work given the number of staff
- 4. Centralize cleaning supplies and other stock items (paper towels, soap, etc.)
- 5. Centralize printing and contract with Zerox or other comparable company
- 6. Take deep cleaning seriously so that routine cleaning is not so onerous
- 7. Go to a shortened work week in the summer to save utilizes.
- 8. Have union reps salaries paid by local union dues
- 9. Go to a 7-period day with shorter periods and eliminate having to extend the day for students who are taking double music, sports, etc. This would also provide a built in period of intervention.
- 10. Close small schools
- 11. Maintain PD but limit options to high/district priorities. So much at the site is not used by staff
- 12. Revise evaluation processes so that ineffective, unsafe or unprofessional staff are easily fired

POSSIBLE CUTS

Co-Curricular or Extra-Curricular Programs

1. Do we really need all the levels of sports?

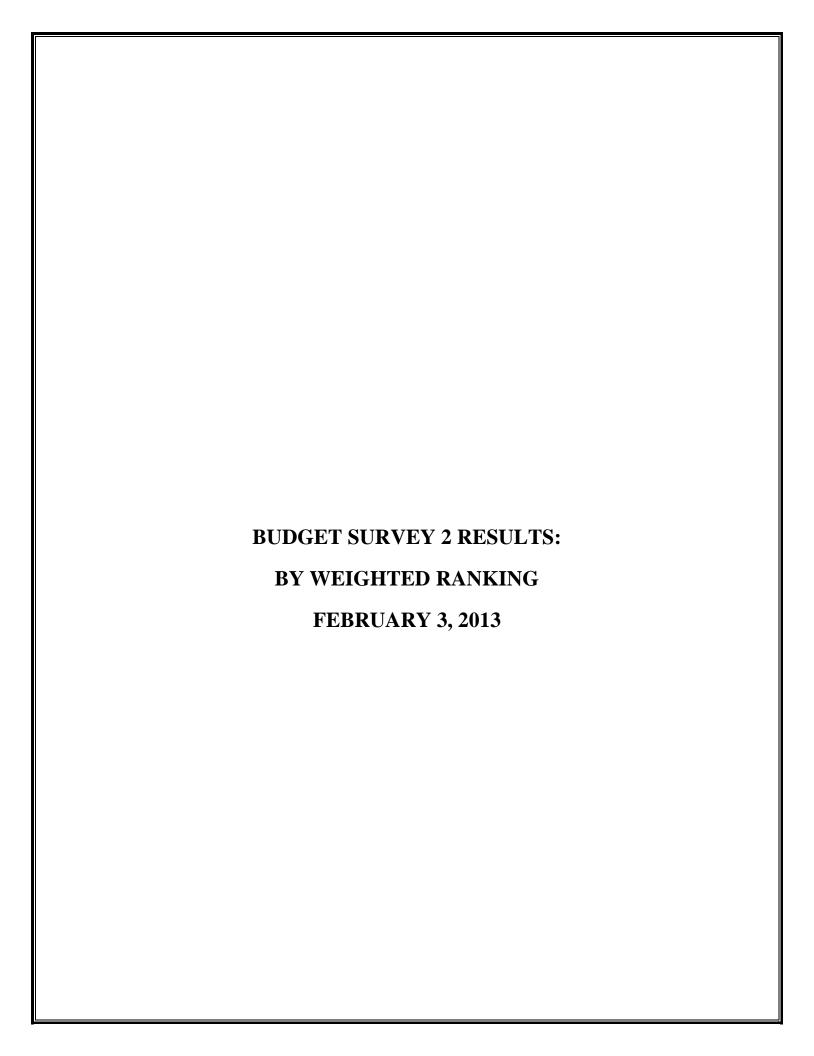
School Facilities, Services and Operations

- 1. Cut department chair periods
- 2. Cut overseas trips
- 3. Cut dance
- 4. Advisors and college counselors—why aren't they all counselors?
- 5. All counselors should have college prep duties
- 6. Fewer office staff at SAMO
- 7. Teacher aids
- 8. 1-1 aids—there are more adults than students sometimes

9. Cut double teachers in music classes

District Facilities, Services and Operations

- 1. Reduce staff in business/finance services
- 2. Fewer office staff
- 3. Personnel Commission and with some of the savings staff HR better



| | 1 | 2 | 3 | 4 | Rank |
|--|----------|----------|----------|----------|------------|
| Driver's Education | 43 | 34 | 17 | 6 | 186 |
| Assemblies | 21 | 36 | 33 | 9 | 230 |
| Field trips | 23 | 26 | 40 | 11 | 240 |
| Athletics during the school day | 21 | 26 | 35 | 18 | 250 |
| Noon aides | 20 | 26 | 37 | 17 | 251 |
| Young Collegians Staff recognition | 15 15 | 38 35 | 21 26 | 26 24 | 259 259 |
| Meeting locations/Testing rooms for HR | 12 | 26 | 53 | 9 | 259 |
| Outdoor learning spaces | 17 | 17 | 54 | 11 | 260 |
| Student Council/ASB | 14 | 26 | 43 | 17 | 263 |
| Enrichment/Service Clubs | 11 | 29 | 43 | 17 | 266 |
| Affordable ticket prices for school events (Games, concerts, etc.) | 26 | 11 | 34 | 29 | 266 |
| Dance | 18 | 24 | 32 | 26 | 268 |
| Office furniture | 6 | 32 | 50 | 12 | 268 |
| Student involvement in community events/activities | 14 | 29 | 31 | 26 | 269 |
| Athletic Transportation (District currently fund 40%) | 11 | 31 | 31 | 26 | 271 |
| Stipends/EDU's for advisors/coaches | 14 | 23 | 40 | 23 | 271 |
| Recycling and sustainability | 14 | 26 | 34 | 26 | 271 |
| Community liaison | 17 17 | 23 17 | 31 40 | 29 26 | 271 274 |
| Meeting rooms Plan for 1-1 computing (Every student has a device and web | 1/ | 1/ | 40 | 20 | 2/4 |
| access 24-7) | 17 | 20 | 31 | 31 | 277 |
| Academic clubs | 6 | 29 | 46 | 20 | 280 |
| Accessible technology (1-1 computing/every student has 24 hour access to computer, Internet, etc.) | 20 | 23 | 14 | 43 | 280 |
| Outdoor social/lunch spaces] | 9 | 23 | 46 | 23 | 283 |
| Shaded outdoor seating for students | 11 | 17 | 49 | 23 | 283 |
| Meeting locations | 9 | 23 | 46 | 23 | 283 |
| Storage | 9 | 23 | 46 | 23 | 283 |
| Community outreach | 6 | 29 | 38 | 26 | 285 |
| Teacher coaches | 12 | 24 | 32 | 32 | 285 |
| Student recognition | 12 | 24 | 29 | 35 | 288 |
| College counselors (SAMO only) Community service or volunteering | 6 | 21 23 | 53 49 | 21 23 | 288 289 |
| Library access during and outside of the school day | 26 | 3 | 29 | 43 | 289 |
| Health screenings | 6 | 23 | 49 | 23 | 289 |
| Attractive school landscaping | 6 | 23 | 49 | 23 | 289 |
| Job shadowing/Internships | 12 | 18 | 38 | 32 | 291 |
| Family outreach | 9 | 24 | 35 | 32 | 291 |
| Instructional assistants | 14 | 17 | 31 | 37 | 291 |
| Drama/Theatre | 6 | 24 | 41 | 29 | 294 |
| Training for Advisors/Coaches | 12 | 12 | 45 | 30 | 294 |
| Staffing support (ASB, Sports, Band, etc.) | 6 | 23 | 43 | 29 | 294 |
| Enrichment and support for GATE/advanced learners | 3 | 29 | 38 | 29 | 294 |
| Visual arts | 6 | 18 | 50 | 26 | 297 |
| Custodial Support for activities outside of the school day | 9 | 21 | 35 | 35 | 297 |

| [School landscaping | 6 | 17 | 51 | 26 | 297 |
|--|---|---|--|--|---|
| Library staff | 11 | 11 | 46 | 31 | 297 |
| Preschool and after-school programs | 21 | 6 | 29 | 44 | 297 |
| Athletic equipment | 6 | 24 | 35 | 35 | 300 |
| Educational research | 6 | 11 | 60 | 23 | 300 |
| Vertical/Horizontal articulation | 3 | 17 | 57 | 23 | 300 |
| Choir/Show choir | 9 | 14 | 43 | 34 | 303 |
| Training for classified staff (attendance clerks, office staff, fiscal/purchasing staff, etc.) | 6 | 11 | 57 | 26 | 303 |
| Adequate parking | 0 | 26 | 43 | 31 | 306 |
| Language translation | 14 | 6 | 40 | 40 | 306 |
| Vision for family-friend schools Band/Orchestra | 11 9 | 14 11 | 31 43 | 43 37 | 306 309 |
| School website | 3 | 20 | 43 | 34 | 309 |
| Attendance clerks | 3 | 11 | 60 | 26 | 309 |
| Principal mentoring | 6 | 11 | 51 | 31 | 309 |
| Training on improving morale and/or school climate | 6 | 14 | 43 | 37 | 311 |
| 7 or 8 Period day to support student enrollment choices | 9 | 20 | 20 | 51 | 314 |
| Athletics after school | 9 | 14 | 31 | 46 | 314 |
| Training: Collaboration | 6 | 14 | 40 | 40 | 314 |
| Parking | 0 | 14 | 57 | 29 | 314 |
| Training: How to support English learners | 3 | 11 | 51 | 34 | 317 |
| Advisors/Coaches | 3 | 18 | 38 | 41 | 318 |
| District and school websites (Current, useful, etc.) | 3 | 18 | 38 | 41 | 318 |
| Indoor and outdoor space for PE | 3 | 20 | 31 | 46 | 320 |
| Cafeteria services (Breakfast, lunch, etc.) Health staff | 3 | 11 | 49 | 37 40 | 320 320 |
| PE staff | 3 | 14 | 43 | 40 | 320 |
| Supervision at school events (Games, concerts, etc.) | 9 | 6 | 40 | 46 | 323 |
| Auditorium/Multi-purpose room for school events | 6 | 11 | 37 | 46 | 323 |
| Transportation | 0 | 12 | 53 | 35 | 324 |
| Home/School communication systems | 3 | 9 | 49 | 40 | 326 |
| Continuous principal and assistant principal training | 3 | 14 | 37 | 46 | 326 |
| Training in cultural proficiency and/or how to close achievement gaps | 6 | 9 | 38 | 47 | 326 |
| Energy-efficient facilities | 9 | 6 | 34 | 51 | 329 |
| | | | | | |
| | | | | | |
| 1 • | | | | | |
| | | | | | |
| | | | | | |
| Training: Technology (Instructional use, workplace use, | 3 | 9 | 44 | 44 | 329 |
| , | 9 | 6 | 32 | 53 | 329 |
| | | | | | |
| | 6 | 9 | 34 | 51 | |
| Continuous principal and assistant principal training Training in cultural proficiency and/or how to close achievement gaps Energy-efficient facilities Classroom furniture Instructional supplies (pencils, markers, glue sticks, etc.) Discipline system Health services Safety: Managing/monitoring hazardous products Training: Social/Emotional development of students | 3 6 9 0 0 0 3 3 0 3 9 | 14 9 6 17 9 17 12 15 11 9 6 14 | 37 38 34 37 54 37 38 32 49 44 32 31 | 46 47 51 46 37 46 47 50 40 44 53 51 | 326 326 329 329 329 329 329 329 329 |

| C1 · 1 | Δ. | | F (| 20 | 222 |
|---|----|----|-----|----|-----|
| Clerical suppport | 0 | 6 | 56 | 38 | 332 |
| Training: How to support for students with disabilities | 0 | 9 | 50 | 41 | 332 |
| Facilities and fields for practice and/or meetings | 3 | 11 | 34 | 51 | 334 |
| Counselors/Advisors (Secondary only) | 0 | 9 | 49 | 43 | 334 |
| School Security: Theft and intruder prevention | 6 | 9 | 31 | 54 | 334 |
| Reading teachers | 0 | 9 | 47 | 44 | 335 |
| Field and gyms for co-curricular programs | 6 | 9 | 29 | 57 | 337 |
| Deep cleaning plan | 0 | 14 | 34 | 51 | 337 |
| Professional development for all staff | 0 | 11 | 40 | 49 | 337 |
| Training: Differentiated instruction | 0 | 14 | 34 | 51 | 337 |
| <u> </u> | | | | | |
| Continuous teacher training (for all teachers) | 3 | 6 | 41 | 50 | 338 |
| Special education | 3 | 3 | 47 | 47 | 338 |
| English language development | 6 | 6 | 31 | 56 | 338 |
| Student support services (safety, permits, attendance, etc.) | 0 | 9 | 42 | 48 | 339 |
| Programs that increase enrollment and success in college (AVID) | 6 | 3 | 37 | 54 | 340 |
| Assistant principals | 3 | 6 | 40 | 51 | 340 |
| Vision for all students learning | 6 | 6 | 31 | 57 | 340 |
| Business operations (payroll, purchasing, budgets, etc.) | 3 | 12 | 26 | 59 | 341 |
| Support for curriculum, instruction and assessment | 0 | 9 | 39 | 52 | 342 |
| Instructional materials and related items | 0 | 6 | 45 | 48 | 342 |
| Community and business partnerships | 3 | 6 | 37 | 54 | 343 |
| | 3 | U | 31 | 34 | 343 |
| Online access for teachers, parents and students to grades, | 3 | 9 | 31 | 57 | 343 |
| assignments, etc. | - | _ | | | |
| Office and custodial supplies | 0 | 3 | 49 | 49 | 346 |
| Responsive HR department | 0 | 9 | 37 | 54 | 346 |
| Field and facility maintenance | 0 | 3 | 47 | 50 | 347 |
| Training: Common core standards and assessments | 0 | 9 | 35 | 56 | 347 |
| Safety protocols: Earthquake, crisis, fire, etc. | 3 | 6 | 32 | 59 | 347 |
| Safe and secure schools and district offices | 0 | 12 | 27 | 61 | 348 |
| Science equipment | 3 | 6 | 31 | 60 | 349 |
| Copiers and printers | 0 | 6 | 40 | 54 | 349 |
| Transparent budget procedures | 3 | 0 | 43 | 54 | 349 |
| Vision for emerging technologies | 6 | 0 | 34 | 60 | 349 |
| Training: Closing achievement gaps | 0 | 9 | 34 | 57 | 349 |
| | | | | | |
| Security: Gates, alarms, locks, etc. | 0 | 11 | 29 | 60 | 349 |
| Attendance System | 0 | 3 | 43 | 54 | 351 |
| School Security: Fences, gates, locks, alarms, etc. | 3 | 6 | 29 | 63 | 351 |
| Playground and fields maintenance | 0 | 6 | 34 | 60 | 354 |
| Safety: Student safety in science labs | 3 | 6 | 23 | 69 | 357 |
| Training: How to support struggling learners in reading or math | 0 | 6 | 31 | 63 | 357 |
| Software support and communication | 0 | 3 | 37 | 60 | 357 |
| Safety: Student safety on fields/in gyms | 3 | 6 | 21 | 71 | 359 |
| Support for new teachers and instructional assistants | 0 | 6 | 29 | 65 | 359 |
| Closing achievement gaps | 0 | 6 | 29 | 66 | 360 |
| Safety/Health supplies | 0 | 3 | 31 | 66 | 363 |
| Custodial staff | 0 | 3 | 31 | 66 | 363 |
| | | | | | |
| Safety: Indoor/outdoor lighting | 0 | 6 | 26 | 69 | 363 |

| Safety: School safety plan | 0 | 9 | 20 | 71 | 363 |
|---|---|---|----|----|-----|
| Technology support | 0 | 3 | 29 | 68 | 365 |
| Technology-ready classrooms | 0 | 3 | 29 | 69 | 366 |
| Safety and security | 0 | 3 | 26 | 71 | 369 |
| Computers and other hardware | 0 | 3 | 26 | 71 | 369 |
| Technology support | 0 | 3 | 26 | 71 | 369 |
| Curriculum, instruction and assessment | 0 | 0 | 31 | 69 | 369 |
| Campus/School supervision | 0 | 3 | 23 | 74 | 371 |
| Access and success in math, A-G courses, advanced placement courses | 0 | 0 | 29 | 71 | 371 |
| Maintenance and repair: Computers and other hardware | 0 | 3 | 24 | 74 | 371 |
| Responsive school technology support | 0 | 0 | 29 | 71 | 371 |
| Maintenance and repair: Network infrastructure | 0 | 3 | 20 | 77 | 374 |
| Responsive custodial and repair staff | 0 | 0 | 26 | 74 | 374 |
| Safe playgrounds and practice fields | 0 | 3 | 21 | 76 | 374 |
| Clean facilities for students and staff | 0 | 0 | 23 | 77 | 377 |
| Well-working campus and facilities | 0 | 0 | 21 | 79 | 379 |
| Quick response to repair requests | 0 | 0 | 20 | 80 | 380 |
| Safe facilities for students and staff | 0 | 0 | 17 | 83 | 383 |
| Adequate classrooms | 0 | 0 | 15 | 85 | 385 |
| Clean classrooms, offices, etc. | 0 | 0 | 14 | 86 | 386 |

EFFICIENCY IDEAS

Co-Curricular or Extra-Curricular Programs

- 1. Don't "tax" boosters that support expensive programs
- 2. Rethink athletic director position and sports expenditures at high schools
- 3. Have teachers provide more supervision as part of their contract
- 4. Centralize athletic fundraising
- 5. Better systems and better software

School Facilities, Services and Operations

- 1. Use technology to increase efficiency
- 2. "Close" some of the campuses in summer (less energy, lower security costs, etc.)
- 3. Make all advisors/college counselors just counselors and reduce the number per school
- 4. Get rid of advisors

District Facilities, Services and Operations

- 1. Streamline business procedures. Why does everything take so many people and time?
- 2. Use technology to increase efficiency
- 3. Start monitoring grounds and custodial staff as we are not getting the amount and quality of work given the number of staff
- 4. Centralize cleaning supplies and other stock items (paper towels, soap, etc.)
- 5. Centralize printing and contract with Zerox or other comparable company
- 6. Take deep cleaning seriously so that routine cleaning is not so onerous
- 7. Go to a shortened work week in the summer to save utilizes.
- 8. Have union reps salaries paid by local union dues
- 9. Go to a 7-period day with shorter periods and eliminate having to extend the day for students who are taking double music, sports, etc. This would also provide a built in period of intervention.
- 10. Close small schools
- 11. Maintain PD but limit options to high/district priorities. So much at the site is not used by staff
- 12. Revise evaluation processes so that ineffective, unsafe or unprofessional staff are easily fired

POSSIBLE CUTS

Co-Curricular or Extra-Curricular Programs

1. Do we really need all the levels of sports?

School Facilities, Services and Operations

- 1. Cut department chair periods
- 2. Cut overseas trips
- 3. Cut dance
- 4. Advisors and college counselors—why aren't they all counselors?
- 5. All counselors should have college prep duties
- 6. Fewer office staff at SAMO
- 7. Teacher aids
- 8. 1-1 aids—there are more adults than students sometimes
- 9. Cut double teachers in music classes

District Facilities, Services and Operations

- 1. Reduce staff in business/finance services
- 2. Fewer office staff
- 3. Personnel Commission and with some of the savings staff HR better