For a Listing of Upcoming Board Meetings See Page vi of this Table of Contents Santa Monica-Malibu Unified School District Board of Education Meeting MINUTES

February 7, 2008

A regular meeting of the Santa Monica-Malibu Unified School District Board of Education was held on Thursday, February 7, 2008, in the Malibu City Council Chambers, 23815 Stuart Ranch Road, Malibu, CA. The Board of Education called the meeting to order at 4:10 p.m. in the upstairs Conference Room at the Malibu City Council Chambers, 23815 Stuart Ranch Road, Malibu, CA. At 4:11 p.m., the Board of Education moved to Closed Session regarding the items listed below. The public meeting reconvened at 6:01 p.m. in the Council Chambers.

I. CALL TO ORDER

- A. Roll Call
- B. Pledge of Allegiance

II. PUBLIC COMMENTS FOR CLOSED SESSION ITEMS ONLY

III. CLOSED SESSION:

• Receipt of recommendation for approval of the proposed settlement cases pursuant to GC §54956.9 (b), as cited in the Brown Act:

DN-1056-07/08	DN-1059-07/08	DN-1062-07/08
DN-1057-07/08	DN-1060-07/08	DN-1063-07/08
DN-1058-07/08	DN-1061-07/08	

• Receipt of recommendation for approval of the proposed CAHSEE waiver request pursuant to §60851 (c), as cited in the Education Code:

CAHSEE-1001-07/08 CAHSEE-1002-07/08

- Conference with Superintendent regarding 2007-2008 Strategies for Negotiations with S.E.I.U. pursuant to GC §54957.6 as cited in the Brown Act.
- Conference with Superintendent regarding 2007-2008 Strategies for Negotiations with SMMCTA pursuant to GC §54957.6 as cited in the Brown Act.
- Closed session with legal counsel concerning anticipated litigation pursuant to GC §54956.9 as cited in the Brown Act (1 case).
- Pupil hearings pursuant to EC §48918 (c) as cited in the Brown Act (agenda items *No. A.15).*

IV. BOARD OF EDUCATION – COMMENDATIONS / RECOGNITIONS

• Mr. Aaron Landworth - Malibu Dolphin Award Recipient

Mr. Phil Cott, Principal of Webster Elementary School, introduced Mr. Aaron Landworth, who received the Dolphin Award for his commitment to Malibu. Mr. Cott said that Mr. Landworth has been a very active member in the community for many years. His three children have attended SMMUSD schools. Mr. Landworth's years of dedication have transformed the way Webster looks; he has donated, helped plant, selected, and cared for the landscaping. Following the fires, he stepped forward and helped clean up and dig and plan new gardens. Mr. Cott reported that Mr. Landworth participates in Pepperdine's Step Forward Day every Saturday morning. Mr. Landworth said that it was a pleasure working with Mr. Cott. He said that he was thankful to have a place to share his passion for plants. The Superintendent thanked him for leaving a beautiful legacy at the campus. • Webster Elementary School

Superintendent Talarico introduced Principal Phil Cott and expressed how wonderful the Webster campus is. Mr. Cott handed out Webster's PTA Newsletter. He reported that the school lost two teaching positions in the last couple years, and enrollment projections show a gradual loss of enrollment over the next several years. He believes that an elementary school should not go below 400 students, and so suggested that when the board reviews the interdistrict policy to consider allowing Malibu schools to accept interdistrict permit students when space is available.

Mr. Cott updated the board regarding events on the campus since the October and November fires. He said that it was miraculous that the school was still standing. He acknowledged staff from the Maintenance and Operations and Grounds department, who sifted through ashes and debris to help get the campus ready for students. Mr. Cott thanked the Superintendent for finding money to replace burned landscaping. The campus community raised money and collected clothing for the five Webster families who lost their homes during the October and November fires. The campus also adopted nineteen families in Running Springs, CA, where homes were also lost.

Mr. Cott introduced PTA President, Dorothy Reinhold. She said that she was happy to be at the meeting representing the committed parents at Webster. She reported that during the fires, the parents came together immediately and started the Green Renewal Of Webster (GROW) Fund, which raised approximately \$15,000. She commended the amazing parent involvement.

Mr. Cott then introduced two groups of Webster students who represent the *campus*'s belief in differentiated instruction and open-ended projects that are meaningful and relevant to "more than just the four walls of the classroom." The first group was of Kindergartners, who marched in front of the board and audience wearing a Chinese dragon made of bright, handmade costumes. These Kindergartners have been learning Mandarin over the past few months. The students introduced themselves in Chinese, counted from one to twenty in Chinese, and sang a song in Chinese called, "How Are You?" The second group was of fifth graders, who are studying and exploring colonial Williamsburg as a culminating project for the fifth grade U.S. history curriculum. The fifth grade will be unveiling their replication of colonial Williamsburg on March 7th. They are also writing research reports. One fifth-grader explained the colonial hierarchy of businesses. Another explained the clothing that colonists wore. Another, dressed as a militiaman, reported on religion and the freedom to practice many different types of religion in the colonies. He also reported that white males often received a certain amount of education, while slaves were not permitted to receive education. Another fifth-grader represented Thomas Jefferson, who said that he was a danger to British rule because he promoted ideas of independence. Another student summarized the life of a tavern owner; he said his favorite customer is Thomas Jefferson. The last student invited everyone to visit the Williamsburg project on March 7th.

Board President de la Torre thanked the students and parents for waiting for the board to reconvene the meeting following Closed Session.

V. APPROVAL OF THE AGENDA

It was moved by Ms. Pye, seconded by Ms. Leon-Vazquez, and voted 7/0 to approve the agenda.

VI. APPROVAL OF MINUTES

VII. CONSENT CALENDAR

Consent agenda items are considered routine, as agreed by the President, Vice President and Superintendent, requiring no discussion, and are normally all approved at one time by the Board of Education. <u>However, members of the Board of Education, staff, or the public may request an item be removed from the consent agenda for clarification and/or discussion. Consideration will occur during Section XI (Major Items).</u>

Curric	culum and Instruction	
A.02	Approval of Independent Contractors	2
A.03	Overnight Fieldtrip(s) 2007-2008	3
A.04	Conference and Travel Approval/Ratification	
A.05	Supplemental Textbooks	8
A.06	Approval of Special Education Contracts – 2007-2008	
Busine	ess and Fiscal	
A.07	Award of Purchase Orders – 2007-2008	13-13e
A.08	Acceptance of Gifts – 2007/2008	14-18
A.09	Permit to Use Civic Auditorium Facilities	19
A.10	Increase Scope for Aerial Photography and Digital Mapping Services	
	to Psomas for Measure "BB" – RFP #8.09 – Change Order #1	20
A.10a	Acceptance of Work Completed by Lumas Air for HVAC Units –	
	Santa Monica High School – Bid #8.04R	21
A.10b	Amendment to Contract for Solar Panel Replacement – Santa Monica	
	High School – Bid #8.06 – Change Order #1	22
Persor	<u>inel</u>	
A.11	Certificated Personnel – Elections, Separations	23-27
A.12	Special Service Employees	28
A.13	Classified Personnel – Merit	29-33
A.14	Classified Personnel – Non-Merit	34
<u>Gener</u>	<u>al</u>	
A.15	Expulsion of Student (B/D 07/01/90)	35

VIII. PUBLIC COMMENTS

Public Comments is the time when members of the audience may address the Board of Education on items not scheduled on the meeting's agenda. All speakers are limited to three (3) minutes. When there are a large number of speakers, the Board may reduce the allotted time to two (2) minutes per speaker. The Brown Act (Government Code) states that Board members may not engage in discussion of issues raised during "VIII, Public Comments" except to ask clarifying questions, make a brief announcement, make a brief report on his or her own activities, or to refer the matter to staff. This Public Comment section is limited to 20 minutes. If the number of persons wishing to address the Board of Education exceeds the time limit, additional time will be provided in Section XVI,

CONTINUATION OF PUBLIC COMMENTS.

• Colleen Baum, a member of the community, inquired as to the existence of the Measure "BB" financial oversight committee. Ms. Maez clarified that the timeline on the Prop 39 Committee meeting and reviewing expenditures started once the bonds had been issued. Board members requested a quarterly report on Measure "BB" expenditures from the Prop 39 Committee.

IX. COMMUNICATIONS

The Communications section provides an opportunity for the Board of Education to hear reports from the individuals or Committee representative listed below. All reports are limited to <u>5 minutes or less</u>. However, if more time is necessary, or if a report will not be presented, please notify the Board secretary eight workdays prior to the date of the meeting.

7:00 pm

A. Student Board Member Reports

Alec Richker – Santa Monica High School

Student Board Member Richker reported that the campus would host a sale of Stussy clothing on Saturday in the senior parking lot. Club Day will take place in the quad tomorrow. The ROP and ASB held a mock election on Super Tuesday, during which Barrack Obama won the mock presidential nomination. The mock election was covered by the Santa Monica Daily Press. Names were drawn out of a hat to determine which seniors would get the privilege of parking in the senior lot. The Roberts Art Gallery is displaying a Black History Art Show after school from February 5th through the 22nd. Athletes will be entering CIF winter playoffs next week. The Spaghetti and Strings orchestra fundraiser will take place this Saturday, while the Senior Fundraiser will take place at the Brentwood Soup Plantation on February 12th. The senior class will also be selling Valentine grams on campus. The production of Bye Bye, Birdie begins this evening at 7:00pm. The S House will be hosting a BBQ. *Those students wearing S House shirts will be granted free admission. The Los Angeles Times named the boys' soccer team #1 in the nation; the* team is undefeated in CIF Division 4. Both the boys' and girls' basketball teams are ranked #1 in their leagues. The campus held a parking survey for all students and staff as part of the Measure "BB" projects. The Nile Cruise Armchair Auction will be held on March 5^{th} through March 11^{th} ; the winner will be announced on the 12^{th} . The prize is a three-night, fourday cruise in Cairo. The starting bid is \$2500; interested parties can submit their names to activities@smmusd.org.

Kristen Lambert - Malibu High School - no report

John Shippey – Olympic High School (sat up on dais) Student Board Member Shippey reported that on this past Monday, a busload of Olympic High students visited the Murakami Exhibit at the Museum of Modern Art Geffen in Little Tokyo. He said that the students had a great time viewing the art displays. The bus transportation was paid for by a Santa Monica City Transportation grant and the entrance fee was covered by a donation from an attorney in the community. Ms. Kristin Hensley, Olympic's English teacher, has started teaching a standup comedy and improv class. The class will occur twice a week and is funded by the Education Foundation. The school's entrepreneurial class, BlastBeat, donated proceeds from its Battle of the Bands competition to the local nonprofit OneVoice, which provides college scholarships, support, and assistance to local families in need. Next week, a program called Imagination Workshop will begin. The program, developed in the UCLA Neuropsychiatric Institute, teaches students to learn to deal with personal issues through drama and theatrical technique. Today, the students had an assembly provided by Ceylon Records artist DeLon and his Unity through Education Tour. DeLon is a hip-hop artist from Sri Lanka. Mr. Shippey reported that the film 17 finished shooting on campus last week. The funding earned from the filming will help the campus purchase much-needed instructional materials and equipment for each classroom. Additionally, staff is preparing a proposal to the district's TCIC Committee to be considered for new hardware purchases.

B. SMMCTA Update – Mr. Harry Keiley – *no report*

C. S.E.I.U. Update – Ms. Keryl Cartee-McNeely – no report

D. PTA Council President Report – Rebecca Kennerly

PTA Council President Kennerly congratulated everyone on the passage of Measure "R," which she said will provide the district with stable and predictable funding. She reported that each school site PTA supported Measure "R" and that voters from across both communities pledged their support for excellent education. She proudly announced that the district PTAs were invaluable in the passage of Measure "R." Ms. Kennerly stated that the election was about more than renewing the funding; it brought the two communities together as one in advocating for our children.

E. Financial Oversight Committee

Ms. Cynthia Torres, Vice Chair, joined in celebrating the passage of Measure "R." She said she was grateful to live in a district with two communities that celebrate education so whole-heartedly. She then outlined two recommendations for the board to consider when moving forward with the budget planning process for 2008-09: 1) the board should formulate and implement a strategic district plan that addresses projected enrollment losses with possible staff reductions to match these declines, 2) the district should follow the same budget planning list as last year, and 3) the board should consider modifying the Interdistrict Permit policy to help stem the loss of revenue declines resulting from declining enrollment.

F. Measure "BB" Advisory Committee – no report

X. SUPERINTENDENT'S REPORT

Superintendent Talarico began her report by celebrating the 72.5% passage rate of Measure "R." She thanked Shari Davis, Jayme Mechur, Caroline from Cotsen, Debbie Mulvaney, Cynthia Torres, the PTAs, both unions, and the Santa Monica and Malibu communities for making education and children their first priority. She informed the board of the many thank you notes and emails and messages that have gone out to these groups.

Ms. Talarico reported that the reception desk at the central office has been moved to the first floor. This is part of improving the building's security as well as creating a clear Welcome Center when guests first enter the building. Rosemary Laird, the receptionist, always provides a welcoming smile to people who visit the district office. Ms. Talarico explained that this newly revamped area has room for school site brochures and district mailers. Board Member Snell inquired as to security for the items at the desk during the evening hours. Ms. Talarico assured him that there are ways to make the items secure. Board Member Pye inquired as to who funds the school brochures. The Superintendent explained that some schools had taken the initiative to create their own brochures, but that all sites had been given this goal for this year.

The Superintendent then updated the board regarding the Special Education independent review. She reported that Lou Barber & Associates have spoken with all Special Education staff members, a group of principals, four teacher panels, herself, the school sites, board members, and members of the public. She said that there had been an initial concern regarding parents with confidentiality agreements. To address this concern, the district and Lou Barber and his team created a limited waiver form for those parents who would like to meet with Lou Barber one-on-one and not risk violating their agreement with the district. The Superintendent mentioned that Dr. Barber has a temporary district email address (lou.barber@smmusd.org) and has been giving his phone number out to parents. He has informed her that he believes he will be able to meet the timeline for the completion of the study.

MAJOR and DISCUSSION Items

As a general rule, items under MAJOR and DISCUSSION will be listed in order of importance as determined by the President, Vice President and Superintendent. Individual Board members may move to request a change in the order prior to consideration of any Major item. The Board may also move any of these items out of order to be heard immediately following PUBLIC COMMENTS if it appears that there is special interest by the public or as a courtesy to staff members making presentations to the Board.

XI. MAJOR ITEMS

	These	items are considered to be of major interest and/or importance and are	presented
	for AC	CTION (A) or INFORMATION (I) at this time. Many have been review	red by the
	Board	at a previous meeting under the Discussion Items section of the agenda.	
8:14 pm	A.16	Approval of the 2008-2009 and 2009-2010 Calendars	36-36b
•••• P•••	A.17	Increase Scope of Work – R.L. Binder Architecture & Planning for	
		Siting Study – Santa Monica High School – Measure "BB"	
		Bond Program – Change Order #2	37-38
	A.18	Revise Policy 4157 – Employee Safety and New Policy 4157.1 – Work-	
		Related Injuries	
	A.19	Interim Architectural Contract for Measure "BB" Facilities Design –	
		Harley Ellis Devereaux – Olympic Continuation High School and	
		Washington West	43-44
	A.20	Revise Policy 1312.3 – Uniform Complaint Procedure	
XII.	DISC	USSION ITEMS	
	These	items are submitted for information (FIRST READING) and discussion.	Action
	will ge	enerally be considered at the next regularly scheduled meeting of the Boar	d.
7:18 pm	0	Enrollment Projections Report from DecisionInsite	

10:37 pm D.03 Approval of Agreement Between the Santa Monica-Malibu Classroom	
Teachers Association (SMMCTA) and the Santa Monica-Malibu	
Unified School District (SMMUSD)	62-62u
10:55 pm D.04 Planning of the Olympic Facility – Measure "BB" Facilities Design	63-64
D.05 Revise Board Policy 4119.11 – Sexual Harassment (Personnel) and	
Policy 5145.7 – Sexual Harassment (Students)	65-72

XIII. INFORMATIONAL ITEMS

XIV. BOARD MEMBER ITEMS

These items are submitted by individual Board members for information or discussion, as per Board Policy 8320(b).

XV. REQUESTS BY MEMBERS OF THE PUBLIC OR DISTRICT ADVISORY COMMITTEES TO ADDRESS THE BOARD OF EDUCATION

These items are submitted by members of the public to address the Board of Education on a matter within the jurisdiction of the Board, as per Board Policy 8320(c). Requests must be submitted to the Superintendent in writing ten days before the Board meeting or prior to agenda planning, in accordance with the established agenda planning schedule, whichever is less. The written request will not exceed 500 words and will include, as an attachment, brief background information and the reason for the request.

XVI. CONTINUATION OF PUBLIC COMMENTS

A continuation of Section VIII, as needed. (If the number of persons wishing to address the Board of Education exceeds the time limit in section VIII, additional time will be provided in Section XVI, CONTINUATION OF PUBLIC COMMENTS.)

XVII. BOARD MEMBER COMMENTS

Board Member Comments is the section where a Board member may make a brief announcement or make a brief report on his or her own activities relative to Board business. There can be no discussion under "BOARD MEMBER COMMENTS."

XVIII. FUTURE AGENDA ITEMS

Items for future consideration will be listed with the projected date of consideration. The Board of Education will be given any backup information available at this time.

- Approval of the Agreement Between the Santa Monica-Malibu Classroom Teachers Association (SMMCTA) and the Santa Monica-Malibu Unified School District (SMMUSD) (action on 2/21/08)
- *Revise Board Policy 4119.11 Sexual Harassment (Personnel) and Policy 5145.7 Sexual Harassment (Students) (action on 2/21/08)*
- *Revise Interdistrict Permit Policy (action on 2/21/08)*
- Single Plan for Student Achievement (Secondary Schools (action on 2/21/08)
- School Accountability Report Card (SARC) for all grade levels (2/21/08)

XIX. CLOSED SESSION

The Board of Education will, if appropriate, adjourn to CLOSED SESSION to complete discussion on items listed for CLOSED SESSION following the regular business meeting.

XX. ADJOURNMENT

It was moved by Mr. Snell, seconded by Ms. Pye, and voted 7/0 to adjourn the meeting at 11:16 p.m. The next meeting will be a special joint meeting with the Personnel Commission on Monday, February 11, 2008, at 5:30 p.m. in the District Administrative Offices: 1651 16th Street, Santa Monica, CA.

Approved: 2/21/08

President

Jalarico

Superintendent

Meetings held at Santa Monica City Hall are broadcast live - City TV2, Cable Channel 16. Meetings held at the District Office and in Malibu are taped and rebroadcast in Santa Monica on CityTV2, Cable Channel 20 - Check TV listing. Meetings are rebroadcast in Malibu on Government Access Ch. 3 every Saturday at 8pm.

July through December 2007											
	1 st 2 nd 3 rd 4 th										
Month	Thur	sday	Thurs	sday	Thursday Thursday		sday	Special Note:			
July			7/12	DO	7/19*	DO			*Special Meeting		
August			8/9	DO			8/23	DO	8/29: Board Retreat		
September	9/6	DO					9/27	DO	9/4: Board Retreat 9/29: Closed Session		
October	10/4	М			10/18	SM	10/25*	DO	10/1: Brd Retreat 10/2: Special Mtg *Special Meeting		
November	11/1	М			11/15	SM	11/30 WHER (5th T ł		Thanksgiving 11/22-23		
December			12/13	DO			winter l	break	12/10: Board Retreat		
December 24	– 31: W	/inter E	Break								
				Janu	ary thro	ough J	une 200	08			
January 1 – 4:	Winter	r Break	(
January	winter	break			1/17	DO	1/31 WHER (5th Tr				
February	2/7	М	2/11*	DO	2/21	SM	2/26* 2/27*	DO DO	*Special Meeting		
March	3/5*	DO	3/13	DO	spring l	break	spring	break	*Special Meeting Stairway 3/6 & 3/7		
March 17 – 28	: Sprin	g Brea	k								
April	4/3	DO			4/17	SM					
Мау	5/1	М			5/15	SM	5/29 WHEF (5th T ł				
June	6/5	DO					6/26	DO	Last day of school 6/20		

Public Meetings begin at 5:30pm

District Office (DO): 1651 16th Street, Santa Monica. Malibu City Council Chambers (M): 23815 Stuart Ranch Road, Malibu, CA

Santa Monica City Council Chambers (SM): 1685 Main Street, Santa Monica.

Santa Monica-Malibu Unified School District Board of Education February 7, 2008

I CALL TO ORDER

A <u>Roll Call</u>

4:10pm Moved to Closed Session: 4:11pm Reconvened Public Meeting: 6:01pm

Oscar de la Torre – President Jose Escarce – Vice President

Maria Leon-Vazquez Ralph Mechur Kelly Pye Barry Snell Kathy Wisnicki

<u>Student Board Members</u> Alec Richker, SAMOHI Kristen Lambert, Malibu HS – *excused absense* John Shippey, Olympic HS

B <u>Pledge of Allegiance</u>

Led by Dr. Wisnicki.

II CLOSED SESSION

President de la Torre reported out of Closed Session: moved by Dr. Escarce, seconded by Dr. Wisnicki, and voted 7/0 to approve the following settlement cases pursuant to GC Section 54954.9 (b), as cited in the Brown Act:

DN-1056-07/08	DN-1059-07/08	DN-1062-07/08
DN-1057-07/08	DN-1060-07/08	DN-1063-07/08
DN-1058-07/08	DN-1061-07/08	

The total district commitment toward these settlements is \$28,740.

President de la Torre reported out of Closed Session: moved by Mr. Mechur, seconded by Mr. Snell, and voted to approve the proposed CAHSEE waiver request pursuant to §60851 (c), as cited in the Education Code: CAHSEE-1001-07/08 CAHSEE-1002-07/08

FROM: DIANNE TALARICO

RE: APPROVAL OF MINUTES

RECOMMENDATION NO. A.01

It is recommended that the Board of Education approve the following Minutes:

May 6, 2004 May 13, 2004 May 20, 2004 January 17, 2008

MOTION MADE BY: Mr. Snell SECONDED BY: Dr. Wisnicki STUDENT ADVISORY VOTE: N/A AYES: All (7) NOES: None (0)

CONSENT ITEMS

Board of Education Meeting MINUTES: February 7, 2008

ACTION/CONSENT

02/07/08

FROM: DIANNE TALARICO / CHIUNG-SALLY CHOU / MAUREEN BRADFORD

RE: APPROVAL OF INDEPENDENT CONTRACTORS

RECOMMENDATION NO. A.02

It is recommended that the Board of Education enter into an agreement with the following Independent Contractors. These contracts are included in the 2007/2008 budget.

Contractor/ Contract Dates	Description	Site	Funding
Spirit Series, Inc.	To introduce Spirit Series in nine 6 th	John	01-71400-0-11100-
01/07/08 to 01/25/08	grade classes, providing all curricula, instructional materials and staff if necessary to implement the Buddha	Adams	10000-5802-011-4110
Not to exceed: \$9,745	Walk unit.		
Salzman Associates	To provide training for teachers to	John	01-90120-0-11100-
8/30/07 6/25/08	develop and implement a individual and classroom behavior management program to prevent negative	Adams	10000-5802-011-4110
Not to exceed: \$9,050	classroom behavior		
Michael Hill	To continue scope of work, which	Building	21-00000-0-00000-
9/2007 to 6/30/08	began in Sept. 2007: to complete joint use, planning implementation of Measure "BB" construction program	Fund – Consultant Services	82000-5802-050-1500
AMENDED AMOUNT	and Master Planning, communication		
Not to Exceed: \$50,000	and community outreach, and various		
Previous: \$25,000	city, community, and Measure "BB"		
	planning meetings.		

02/07/08

FROM: DIANNE TALARICO / CHIUNG-SALLY CHOU / MAUREEN BRADFORD

RE: OVERNIGHT FIRLD TRIP(S) 2007-2008

RECOMMENDATION NO. A.03

It is recommended that the Board of Education approve the special field trip(s) listed below for students for the 2007-2008 school year. No child will be denied due to financial hardship.

School	Destination	Principal/	Cost	Subject	Purpose
Grade	Dates of Trip	Teacher	Funding		Of Field Trip
# students			Source		
Samohi	Oakland, CA	Cathy Baxter	\$350 / paid for	R.O.P.	The Virtual
		Teri Jones	by parents and		Enterprise Team
9-12	3/1/08 to 3/3/08		fund raising		will attend a trade
					show to promote
10					their on-line
					business.
Ed Services	Disneyland,	Tom Whaley	\$75 / paid for	Music	To participate in a
	Anaheim, CA	-	by parents and		instrumental and
4-5			fund raising		vocal workshops.
	3/11/08				
203					

FROM: DIANNE TALARICO / JANECE L. MAEZ / PAT HO

RE: CONFERENCE AND TRAVEL APPROVAL/RATIFICATION

RECOMMENDATION NO. A.04

It is recommended that the Board of Education approve/ratify the following Requests for Absence on District Business (Conference and Travel) forms.

COMMENTS: Entries are alphabetical, by employee last name. In addition to the employee's name and site/location, each entry contains the following information: name, location and date (s) of the conference, complete account code, fund and program names, and the total estimated cost as provided by the site administrator. The average cost for substitute teachers is \$130/day. This figure is furnished for informational purposes and does not reflect the actual amount paid for an individual substitute.)

<u>NAME</u> <u>SITE</u> Account Number Fund – Resource Number	CONFERENCE NAME LOCATION DATE (S)	COST ESTIMATE
AVENA, Kathleen Special Education 01-56400-0-00000-39000-5220-041-1400 General Fund- <u>Resource:</u> Medi-Cal Billing Option	California Association for Behavior Analysis Garden Grove, CA February 21 – 23, 2008	\$500
BELTRAN, Tom Lincoln Middle 01-90120-0-47600-10000-5220-012-4120 General Fund- Resource: Gifts	Accelerating Literacy Skills and Contents Of ELL in Regular Classes Pasadena, CA February 14, 2008	\$198 +1 Sub
<u>CHOU, Sally</u> Ed Services No Cost to District	Visit to three secondary schools In Inland Empire December 14, 2007	\$0
CORRIGAN, Brian Malibu High 01-71400-0-11100-10000-5220-010-4100 General Fund- <u>Resource:</u> Gifted/Talented Educ (GATE)	Mathematical Association Of America San Diego, CA January 5, 2008	\$300
DIMERCURIO, Joseph Malibu High 01-73950-0-11100-10000-5300-010-4100 General Fund- <u>Resource</u> : School & Library Imprvmnt.	ALA Annual Conference Anaheim, CA June 26 – July 2, 2008	\$249
FAAS, Kathleen Santa Monica High 01-73950-0-11100-10000-5220-015-4150 General Fund- Resource: School & Library Imprvmnt.	California conference on DI for Middle And High School Education Buena Park, CA January 28 – 29, 2008	\$450 +1 Sub

CATES I	0 : 0/1 2007 P 1	Φ Γ Ο
GATES, Janie	Overview of the 2007 Reading	\$50
Olympic High 01-00000-0-32000-27000-5220-014-4140	Language Arts Framework	
General Fund-	Downey, CA	
Function: School Administration	February 19, 2008	
	California Dhugiaal Eitnaga Tasting	\$24.00
<u>GUTIERREZ, Adriana</u> McKinley Elementary	California Physical Fitness Testing And Standard Based Technology	\$24.00 + 1 Sub
01-40350-0-11100-10000-5220-030-1300	Downey, CA	+1 Sub
General Fund-	December 10, 2007	
Resource: Title II Teacher Quality	December 10, 2007	
HEYLER, Sioux	California Work Experience	\$1,100
Special Education	Education Conference	\$1,100
01-34100-0-57700-11900-5220-044-1400	Napa, CA	
General Fund-	November 27 – 30, 2007	
Resource: Dept Rehab: Transition	10000mber 27 50, 2007	
HEYLER, Sioux	Workability Region 1 Conference	\$500
Special Education	Santa Barbara, CA	<i>QU U U U</i>
01-34100-0-57700-11900-5220-044-1400	November 26 – 27, 2007	
General Fund-		
Resource: Dept Rehab: Transition		
JEFFRIES, Jane	CSNO 58 th Annual Conference	\$725
Rogers Elementary	"Journey To Health"	
01-00000-0-11100-31400-5220-041-1400	San Diego, CA	
General Fund-	January 24 – 26, 2008	
Function: Health Services	5 7	
MAEZ, Jan	CASBO Job-Alike Workshop	\$40
Business Services	El Segundo, CA	
01-00000-0-00000-73000-5220-050-1500	January 24, 2008	
General Fund-		
Function: Business Services		
MORN, Lora	CSNO	\$450
Santa Monica High	San Diego, CA	
01-56400-0-00000-39000-5220-041-1400	January 25 – 26, 2008	
General Fund-		
<u>Resource:</u> Medi-Cal Billing Option		
<u>NEIER, Chris</u>	CIF Coaches Education	\$445
Malibu High	Instructor Training	
01-73950-0-11100-10000-5220-010-4100	Ontario, CA	
General Fund-	January 23 – 24, 2008	
Resource: School & Library Imprvmnt.		
ORF, Sara	Practical Approaches to Avoid Over	\$65
Special Education	And Under Identification	
01-56400-0-00000-39000-5210-041-1400	Of ELL Students	
General Fund-	Lakewood, CA	
Resource: Medi-Cal Billing Option	February 29, 2008 Practical Therapy Techniques for	\$195
PAULSON, Janet Special Education	Apraxia and Dysarthria	\$195
01-56400-0-00000-39000-5220-041-1400	Pasadena, CA	
General Fund-	December 6, 2007	
Resource: Medi-Cal Billing Option	2001	
PAULSON, Janet	Childhood Apraxia of Speech	\$300
Special Education	Santa Monica, CA	\$500
01-56400-0-00000-39000-5210-041-1400	January 15, 2008	
General Fund-		
Resource: Medi-Cal Billing Option		
PEDROZA, Hugo	US Senate Youth Program	\$400
Santa Monica High	Sacramento, CA	
01-00000-0-11100-27000-5220-015-4150	January 10, 2008	
General Fund-		
Function: School Administration		

PERRY, Stephanie	California School Personnel	\$990
Classified Personnel	Commissioners Association	
01-00000-0-00000-74000-5220-027-2270	Annual Conference	
General Fund-	Millbrae, CA	
Function: Personnel/Human Resources	February 21 – 24, 2008	
RISHE, Jessica	BTSA Program Review	\$450
Ed Services	Glendale, CA	
01-73920-0-11100-10000-5220-035-1300	January 22 – 24, 2008	
General Fund-		
Resource: Teacher Credentialing Block		
RISHE, Jessica	BTSA Program Review	\$1,050
Ed Services	Merced, CA	
01-73920-0-11100-10000-5220-035-1300	March 9 – 13, 2008	
General Fund-		
Resource: Teacher Credentialing Block		
SCHMIDT, Laurel	2008 Student Assistance	\$159
Pupil Services	Program Conference	
01-00000-0-11100-39000-5220-040-1400	San Francisco, CA	
General Fund-	February 5 – 6, 2008	
Function: Other Pupil Services		
SCOTT, James Larry	C.A.S.H. 29 th Annual Conference	\$2,400
Facilities	On school Facilities	
01-81500-0-00000-81100-5220-061-0602	Sacramento, CA	
General Fund-	February 24 –29, 2008	
Resource: Ongoing & Major Maint.		
SIEGEL, Marlene	Cognitive Behavioral Therapy	\$159
Health Services	Sherman Oaks, CA	
01-56400-0-00000-36000-5220-041-1400	January 11, 2008	
General Fund-		
Resource: Medi-Cal Billing Option		
SIEMER, Deborah	Accrediting Commissions for School	\$0
Olympic High	Baker, CA	+ 1 Sub
No Cost	April 7 – 9, 2008	

Adjustments				
(Preapproved expenses 10% in excess of approved costs that must be approved by				
Board/Changes in Personnel Attendance)				
NONE				

Group Co	nference and Travel: In-State		
* a complete list of conference participants is on file in the Department of Fiscal Services			
FREEDMAN, Marolyn	Emergency Response	\$70	
SCHMIDT, Laurel	Training for Schools	TOTAL	
Pupil Services	Downey, CA		
01-00000-0-11100-39000-5220-040-1400	March 10, 2008		
General Fund-			
Function: Other Pupil Services			
HEYLER, Sioux	Successful Intervention with	\$700	
+2 Additional Staff	Chronically Disruptive Students	TOTAL	
Special Education	Pasadena, CA	+2 Subs	
01-34100-0-57700-11900-5220-044-1400	January 15, 2008		
General Fund-			
Resource: Dept. Rehab: Transition			

MATTHEWS, Mike	Ed Join User Conference	\$325
+2 Additional Staff	Los Angeles, CA	TOTAL
Human Resources	February 22, 2008	
01-00000-0-00000-74000-5220-025-1250		
General Fund-		
Resource: Personnel//Human Resources		
MURPHY, Titia	Advancement Via Individual	\$0
PEREZ, Lourdes	Determination (AVID) Workshop	+2 Subs
Adams Middle	2B: 2 year Certification	
No Cost to District	Whittier, CA	
	February 5, 2008	
PREVETT, Amy	Creating a Thinking Curriculum	\$800
VALLEJO, Norma	Los Angeles, CA	TOTAL
Muir Elementary	1/12 &1/14, 2/2 & 2/4, 3/1 & 3/3,	+2 Subs
01-73950-0-11100-10000-5220-005-4050	4/5, & 4/7/08	
General Fund-		
<u>Resource:</u> School & Library Imprvmnt.		

Out-of-State Conferences: Individual			
HYATT, Virginia	2008 Total Learning Environment	\$0	
District Office	Symposium Sustainability		
No Cost to District	Dalton, GA		
	January 24 – 27, 2008		

Out-of-State Conferences: Group			
<u>CHOU, Sally</u> <u>SNELL, Barry</u> District Office No Cost to District	Scholastic Intervention Convention Atlanta, GA February 20 – 22, 2008	\$0 Everything paid for by Scholastic	
JASON, Michael KELLOG, Mary District Office 01-56400-0-00000-39000-5220-041-1400 General Fund- Resource: Medi-Cal Billing Option	Legal Issues of Educating Individuals With Disabilities Charlotte, North Carolina May 4 – 7, 2008	\$7,500 TOTAL	

FROM: DIANNE TALARICO / CHIUNG-SALLY CHOU / MAUREEN BRADFORD

RE: SUPPLEMENTAL TEXTBOOKS

RECOMMENDATION NO. A.05

It is recommended that the textbooks listed below be adopted for the Santa Monica-Malibu Unified School District.

COMMENT: In accordance with the Board of Education policy, the textbook(s) listed below have been on public display for the past two weeks in the Educational Services Department at 1638 17th Street, Santa Monica, CA 90405.

VOCABULARY WORKSHOP, written by Jerome Shostak, for Malibu High, grades 11-12 AP English. Adoption requested by Bonnie Thoreson

02/07/08

FROM: DIANNE TALARICO / TIMOTHY R. WALKER / RUTH VALADEZ

RE: APPROVAL OF SPECIAL EDUCATION CONTRACTS - 2007-2008

RECOMMENDATION NO. A.06

It is recommended that the Board of Education approve the following Special Education Contracts for fiscal year 2007-2008 as follows:

NPS/NPA

2007-2008 Budget 01-65000-0-57500-11800-5825-043-1400

Nonpublic School/Agency	Student DOB	Service Description	Contract Number	Cost Not to Exceed	
Devereux – contract & date increase	10/5/89	NPA	#3 - UC08003	\$ 1,894	
Julia Hobbs Speech Pathology – contract increase	1/20/00	Speech	#8 - UC08035	\$ 1,040	
Smart Start - date & contract increase	5/6/94	Behavior Therapy	#12 - UC08039	\$ 9,791	
Therapy West - date & contract increase	8/8/97	Physical Therapy	#16 - UC08043	\$ 450	
Smart Start - date & contract increase	10/3/91	Behavior Therapy	#26 - UC08102	\$ 3,240	
Summit Speech - date & contract increase	Various	Speech Therapy	#28 - UC08111	\$ 7 , 875	
Believe Ability - contract increase	8/14/93	Assistive Tech Travel	#40 - UC08176	\$ 3,080	
Therapy West	12/2/04	Physical Therapy	#46	\$ 1,980	
Therapy West	7/21/01	Physical Therapy	#47	\$ 1,800	
Believe Ability	8/8/97	Assistive Tech - Augmentative Communication Assessment	#48	\$ 990	

Amount Budgeted NPS/NPA 07/08	\$ 3	3,000,000
Prior Board Authorization as of 1/17/08	\$ 2	2,540,473
Prior Board Authorization for Instructional Aides	\$	68,145
Prior Board Authorization for Speech Therapy	\$	39 , 375
Prior Board Authorization for Occupational Therapy	\$	55,440
Balance	\$	296,567
Positive Adjustment (See Below)	\$	0
Total Amount for Speech Therapy Total Amount for these Contracts	\$ \$	7,875 24,265
Balance	Ś	264,427

Board of Education Meeting MINUTES: February 7, 2008

Adjustment

NPA/NPS Budget 01-65000-0-57500-11800-5125-043-1400

There has been a reduction in authorized expenditures of NPS/NPA contracts for FY 2007-08 in the amount of \$ 0 as of 2/7/08

Instructional	Service	Contract	Reduce (R)	Adjusted	Comment
Consultant	Description	Number	Eliminate (E)	Amount	

Instructional Consultants

2006-2007 Budget 01-65000-0-57500-11900-5802-043-1400

Instructional Consultant	Student DOB	Service Description	Contract Number	N	Cost ot to xceed
Deborah Bohn - date & contract increase	7/23/90	Physical Therapy	#2 - UC08049	\$	1,500
Lisa White	12/4/04	Physical Therapy	#75	\$	950
Lisa White		Physical Therapy	#76	\$	4,050
MKB Professional Group	Various	Professional Development	#77	Ş	450

Amount Budgeted Instructional Consultants 07/08	\$ 350,000
Prior Board Authorization as of 1/17/08	\$ 398,467
Prior Board Authorization for Occupational Therapy	<u>\$ 52,297</u>
Balance	\$ -100,764
Positive Adjustment	<u>\$ 0</u>
(See Below)	\$
Total Amount for these Contracts	\$ <u>6,950</u>
Balance	\$-107,714

Adjustment					
Instructional Con	Instructional Consultant Budget 01-65000-0-57500-11900-5802-043-1400				
There has been a reduction in authorized expenditures of Instructional Consultants contracts for FY 2007/08 in the amount of \$0 as of 2/7/08					
Instructional Consultant	Service Description	Contract Number	Reduce (R) Eliminate (E)	Adjusted Amount	Comment

Non-Instructional Consultants 2007-2008 Budget 01-65000-0-57500-11900-5890-043-1400

Non-Instructional Consultant	Student DOB	Service Description	Contract Number	Cost Not to Exceed
Parent Reimbursement - increase	1/29/92	NPS transportation	#12 - UC08209	\$ 331
Parent Reimbursement - increase	1/29/92	NPS transportation	#13 - UC08210	\$ 331

Amount Budgeted Non-Instructional Consultants 07	7/08	\$ 225,000
Prior Board Authorization as of 1/17/08		\$ 139,841
	Balance	\$ 85,159
Total Amount for these Contracts		\$ 662
	Balance	\$ 84,497

NPS-Legal 2007-2008 Budget 01-65000-0-57500-11900-5820-043-1400

Legal Contractor	Service Description	Contract Number	Cost Not to Exceed
Atkinson, Andelson, Loya, Rudd & Romo contract increase	Legal services	#1 - UC08026	\$ 5,000

Amount Budgeted Legal Services 07/08 Prior Board Authorization as of 1/17/08			195,000 195,000
	Balance	\$	0
Total Amount for these Contracts	Balance	<u>\$</u> \$	5,000 -5,000

COMMENT: According to the Education Code SEC.21 Section 56342, prior to recommending a new or continued placement in a nonpublic, non-sectarian school, the Individualized Education Program (IEP) Team must submit the proposed recommendation to the local governing board for its review and recommendation regarding the cost of such placement.

> The recommendation for these severely handicapped students are made by the District IEP Teams in accordance with State and Federal laws. The mandates of IDEA require non-public school services be provided at no expense to parents if there is not an appropriate public school program available. Funding to come from a SELPA-wide non-public school/non-public agency reserve account.

MOTION MADE BY: Ms. Pye SECONDED BY: Ms. Leon-Vazquez STUDENT ADVISORY VOTE: N/A AYES: All (7) NOES: None (0)

Board of Education Meeting MINUTES: February 7, 2008

TO:BOARD OF EDUCATIONACTION/CONSENT
02/07/08FROM:DIANNE TALARICO / JANECE L. MAEZ / VIRGINIA I. HYATT

RE: AWARD OF PURCHASE ORDERS - 2007-2008

RECOMMENDATION NO. A.07

It is recommended that the Board of Education approve the following Purchase Orders and Changed Purchase Orders from January 10, 2008, through January 28, 2008, for fiscal /08.

SANTA MONICA-MALIBU UNIFIED SCHOOL DISTRICT

PURCHASE ORDERS TO BE APPROVED AT THE HOARD MEETING OF FEBRUARY, 2008

U-GENERAL FUND, UNRESTRICTED R-GENERAL FUND, RESTRICTED A ADULT ED CD CHILD DEVELOPMENT F-CAFETERIA SP-SPECIAL FINANCING (FLEX) EX-PROP ES and X D-DEVELOPER FEES SR-SPECIAL RESERVE CAPITAL DF-DEFERRED MAINTENANCE SM-STATE MODERNIZATION

PO NO.	VENDOR	DESCRIPTION	LOCATION	AMOUNT	_
		*** CHANGED PURCHASE ORDERS			
814532	MOBILE ED PRODUCTIONS INC	TO CORRECT P.O. AMOUNT	EDISON ELEMENTARY SCHOOL	370.00	F
814533	MOBILE ED PRODUCTIONS INC	CORRECT P.O. AMOUNT	EDISON ELEMENTARY SCHOOL	560.00	
	WHAT'S HAPPENING PUBLICATIONS	INCORRECT PRICING ON PO	JOHN ADAMS MIDDLE SCHOOL	335.BI	
511.510		The state of the s	CHANGED PURCHASE ORDERS TOTAL	1,206,81	
		*** NEW PURCHASE ORDERS *			
		TEXTBOOKS	OLYMPIC CONTINUATION SCHOOL	268.88	
	ALA GRAPHICS	Library supplies	JOHN ADAMS MIDDLE SCHOOL	176:83	
	AMECI PIZZA & PASTA	CAHSEE	OLYMPIC CONTINUATION SCHOOL	324.75	
14470	AMERICAN TIME & SIGNAL CO.	OPEN ORDER-ELECTRIC SUPPLIES	FACILITY MAINTENANCE	2,000.00	
14439	AMERITECH BANNERS	BANNERS	CHILD DEVELOPMENT CENTER	2,351.50	
14327	AMP BAY SHORE LANES	FIELD TRIP/AMF BAYSHORE LANES	CHILD DEVELOPMENT CENTER	360.00	
14340	ANDERSON PLYMOOD SALES INC	WOODSHOP CLASS SUPPLIES	MALIBU HIGH SCHOOL	88.44	
14447	APPLE COMPUTER CORP	APPLE KEY BOARDS	CHILD DEVELOPMENT CENTER	95.49	
14508	APPLE COMPUTER CORP	Adapters mini dvi to vga	JOHN ADAMS MIDDLE SCHOOL	129.58	R
14356	APPLE FINANCIAL SERVICES	COMPUTERS - 3 YR LEASE	PT DUME ELEMENTARY SCHOOL	27,224.76	R
14450	AQUARIUM OF THE PACIFIC	FIELD TRIP/LONG BEACH AQUARIUM	CHILD DEVELOPMENT CENTER	157.50	C
14453	AQUARIUM OF THE PACIFIC	FIELD TRIP/LONG BEACH AQUARIUM	CHILD DEVELOPMENT CENTER	4.05 00	C
14457	ASCD	ASCD Membershipe	ROOSEVELT ELEMENTARY SCHOOL	80.84	U
14589	AVENA, KATHLEEN	Reimbursement for Membership	SPECIAL EDUCATION REGULAR YEAR	85.60	R
14410	B & H PHOTO	A/V EQUIPMENT	SANTA MONICA HIGH SCHOOL	2,652.07	R
4127	BARNES & NOBLE/BANTA MONICA	Books for Julie Clark	CURRICULUM AND IMC	249.03	8
4339	BARNES & NOBLE/SANTA MONICA	ENGLISH LITERATURE	MALIBU HIGH SCHOOL	962.79	R
4502	BAXTER, CATHERINE	CELL PHONE ALLOWANCE	SANTA MONICA HIGH SCHOOL	240.00	R
4338	BEST BUY	COUNSELOR OFFICE SUPPLIES	MALIBU HIGH SCHOOL	143.40	R
4480	BEST BUY	DANCE CLASSES SUPPLIES	JOHN ADAMS MIDDLE SCHOOL	809.49	R
4648	BEST BUY	DVD PLAYER	OLYMPIC CONTINUATION SCHOOL	65.54	R
4483	BORDERS BOOKS & MUSIC	OPEN P.O. /BOOKS	OLYMPIC CONTINUATION SCHOOL	100.00	R
14484	BORDERS BOOKS & MUSIC	REFERENCE BOOK/LIBRARY	OLYMPIC CONTINUATION SCHOOL	90.00	R
4515	BORDERS BOOKS & MUSIC	Books for library	JOHN ADAMS MIDDLE SCHOOL	\$41.25	R
14656	BROWN, DAN	REIMBURSE/SERV LEARNING/GIFT	JOHN ADAMS MIDDLE SCHOOL	150.00	R
4305	BUSINESS PRINTING AND IMAGING	BUSINESS CARDS	PERSONNEL SERVICES	31.86	U
4400	CALIFORNIA DEPT OF EDUCATION	GED PROCESSING FEES	ADULT EDUCATION CENTER	259.80	A
14639	CANON BUSINESS SOLUTIONS WEST	FINISHER FOR CANON COPIER	SMASH SCHOOL	1,232.50	R
14282	CARLSONS APPLIANCES	CLOTHES DRYER	CHILD DEVELOPMENT CENTER	423.62	C
4293	CARLSONS APPLIANCES	REFRIGERATOR	CHILD DEVELOPMENT CENTER	545.58	C
4467	CHARACTER COUNTS	CHARACTER EDUCATIONAL MATERIAL	LINCOLN MIDDLE SCHOOL	\$85.63	R
4442	CHEVRON D.S.A. INC.	MAINT. VERICLES CAS	FACILITY MAINDEMANCE:	1,500.00	8
4445	CHEVRON U.S.A. INC.	OPEN ONENER GROUNDS ON SOLLINE	GROUNDS MAINTENANCE	3,500.00	jî.
4526	OBILINGENS BOOK WORLD	OPEN ORDER,'INST SUP	JOHN ADAMS MIDDLE SCHOOL	1,500 . CS	康
4458	CLARK SECURITY	MASTER LOCES	LINCOLN MIDDLE SCHOOL	176.05	R
4440	CLASSROOMDIRECT.COM	CLASSROOM SUPPLIES	WEBSTER ELEMENTARY SCHOOL	243.43	R
4670	CLASSROOMS IN ACTRON	TEACHER RESOURCE MATERIALS	STATE AND FEDERAL PROJECTS	733.15	R
4628	COLOR TRAN INC	ELECTRICAL REPAIRS MALIBU BS	FACILITY MAINTENANCE	250.00	R
			24MORI STUDENT STORE	1,036.80	U
	COMPLETE BURINESS STRENS		SANTA NOMICA HIGH SCHOOL		
		PDLC AND DO/VISUAL SWS REPAIR		486.00	
			FACILITY MAINTENANCE		
			PERSONNEL COMPLISION	59.00	

PAGE 1

13a

SANTA MONICA-MALIBU UNIFIED SCHOOL DISTRICT PAGE 2 FURCHASE ORDERS TO BE APPROVED AT THE BOARD MEETING OF FEBRUARY, 2008

U-GENERAL FUND, UNRESTRICTED R-GENERAL FUND, RESTRICTED A-ADULT ED CD-CHILD DEVELOPMENT F CAFETERIA SF-SPECIAL FINANCING (FLEX) EX-PROP ES and X D-DEVELOPER FEES SR-SPECIAL RESERVE CAPITAL DF-DEFERRED MAINTENANCE SM-STATE MODERNIZATION

PO NO	VENDOR	DESCRIPTION	LOCATION	AMOUNT	
14443	CORPORATE EXPRESS	BOOKCASES	SANTA MONICA HIGH SCHOOL	283 62	R
14542	CORPORATE EXPRESS	TYPEWRITTER RIBBONS	EDISON ELEMENTARY SCHOOL	12.99	υ
14560	CORPORATE EXPRESS	SCIENCE SUPPLIES	SANTA MONICA HIGH SCHOOL	181.76	R
14562	CORPORATE EXPRESS	OFFICE SUPPLIES	SANTA MONICA HIGH SCHOOL	195.80	R
14563	CORPORATE EXPRESS	Open PO for Paper/office supp	FRANKLIN ELEMENTARY SCHOOL	750.00	R
14567	CORPORATE EXPRESS	OFFICE SUPPLIES	SANTA MONICA HIGH SCHOOL	337.63	R
14574	CORPORATE EXPRESS	CLASSROOM SUPPLIES	SANTA MONICA HIGH SCHOOL	\$7.79	Ŕ
14580	CORPORATE EXPRESS	OPEN ORDER/OFFICE SUPPLIES	BUSINESS SERVICES	300.00	Ŕ
14633	CORPORATE EXPRESS	CLASSROOM SUPPLIES	SANTA MONICA HIGH SCHOOL	57.69	R
14570	CORPORATE EXPRESS/US OFFICE	INK CARTRDIGES	SANTA MONICA HIGH SCHOOL	3,312.95	R
14478	CRAIG, NANCY R	INSTRUCTIONAL SUP/ELL DEPT	JOHN ADAMS MIDDLE SCHOOL	271.98	R
14539	CSL ASSOCIATES INC	Math Coach Materials	SPECIAL EDUCATION REGULAR YEAR	132.90	R
14644	D & S MARKETING SYSTEMS INC	REFERENCE MATERIALS	OLYMPIC CONTINUATION SCHOOL	153.34	R
14584	DAVIS PUBLICATIONS INC	MAGAZINE SUBSCRIPTION	WEBSTER ELEMENTARY SCHOOL	27.61	R
14178	DEMCO INC	LIBRARY SHELVING	PT DUME ELEMENTARY SCHOOL	2,857.71	17.
14529	DIAMOND CORING	OPEN ORDER-ASPHALT SAWCUTTING	FACILITY MAINTENANCE	750.00	2
14474	DICK BLICK	ART MATERIALS	SANTA MONICA HIGH SCHOOL	1:7 37	×
14606	DISCOUNT SCHOOL SUPPLY	NON-INSTRUCTIONAL SUPPLIES	CHILD DEVELOPMENT CENTER	\$50.81	CD
14507	DISCOVERY CHANNEL SCHOOL	DVD for science dept	JOHN ADAMS MIDDLE SCHOOL	64,11	R
14613	DOALL INDUSTRIAL SUPPLY	OPERATIONS CUSTODIAL SUPPLIES	GROUNDS MAINTENANCE	99.29	R
14492	E.G. BRENNAN & CO LLC	DECOLLATOR MAINTENANCE	INFORMATION SERVICES	275.00	U
14381	EVAN-MOOR EDUCATIONAL	reading games	WEBSTER ELEMENTARY SCHOOL	70.33	R
14612	EWING IRRIGATION PRODUCTS	OPEN ORDER GROUNDS SUPPLIES	GROUNDS MAINTENANCE	3,000.00	R
14465	FLINN SCIENTIFIC INC	CLASSROOM SUPPLIES	SANTA MONICA HIGH SCHOOL	4,744.10	R
14600	FOLLETT EDUCATIONAL SERVICES	Textbook	WILL ROGERS ELEMENTARY SCHOOL	36.56	R
14369	FOLLETT LIBRARY BOOK CO	library books	JOHN MUIR ELEMENTARY SCHOOL	1,500.00	R
14503	FOLLETT LIBRARY BOOK CO	Library books	JOHN ADAMS MIDDLE SCHOOL	2,806.35	Ŕ
14583	FOLLETT LIBRARY BOOK CO	LIBRARY BOOKS	JOHN ADAMS MIDDLE SCHOOL	505.14	R
14341	PREESTYLE PHOTO SUPPLIES	PHOTO CLASS SUPPLIES	MALIBU HIGH SCHOOL	178.11	R
14558	FREY SCIENTIFIC/SCHOOL SPECIAL	SCIENCE SUPPLIES	SANTA MONICA HIGH SCHOOL	969.67	
14333		CUSTODIAL SUPPLIES	SANTA MONICA HIGH SCHOOL	1,279,73	
14373	GALE SUPPLY CO	CUSTODIAL SUPPLIES	GRANT ELEMENTARY SCHOOL	1.702.90	U
14397	GALE SUPPLY CO	Custodial Supplies	CAERILLO ELEMENTARY SCHOOL		Ŭ
14506	GALE SUPPLY CO	CUSTODIAL SUPPLIES	FRANKLIN ELEMENTARY SCHOOL	323,13	U
14599	GALE SUPPLY CO	OPEN ORDER FOR SUPPLIES/TRANSP	and and a man date of the set	300.00	R
14182	Senetrony while program established	COMPUTERS	ADULT EDUCATION CENTER	1,221.70	
	GATEWAY 2000 MAJOR ACCOUNTS	ADAPTERS FOR LAPTOP	MALIBU HIGH SCHOOL	166 06	
	GATEWAY 2000 MAJOR ACCOUNTS	GATEWAY WIDESCREEN LCD DISPLAY		457.52	
a substant			CURRICULUM AND IMC	90.7.02 80,951.48	
	GATEWAY 2000 NAJOR ACCOUNTS	COMPUTERS		99.76	
	GATEWAY 2000 MAJOR ACCOUNTS	and the second se	CURRECTLUM AND INC		
	GENERAL BINDING DORP	LAMINATOR ROLLS	CHILD DEVELOPMENT CENTER	217.17	
	GENEVALOGIC INC		MALIBU HIGH SCHOOL	198.00	
	GITTER, RANDALL		SAINT ANNE'S FRIVATE SCHOOL	61.13	
	GOLD ARC INC		FACILITY NAINTENANCE	5,840.59	
		NRITE TRAITS SUPPLIES	MCKINLEY ELEMENTARY SCHOOL	3,664.95	
		TRADE FAIR COMPETION FEES	P.O.F	150.00	
	GUIDED BISCOVERIES	STH GRADE CATALINA TRIP	EDISON ELEMENTARY SCHOOL	10,805.00	
	HAMPTON TEDGER ELECTRIC CO	OPEN ORDER-ELECTRICAL REPAIRS		1,300.00	
	HANDWRITING WITHOUST TEARS INC	Handwriting Program for K	PT DUME ELEMENTARY SCHOOL	198.87	
14418	HARCOURT ASSESSMENT INC	Speech Protocols	SPECIAL EDUCATION REGULAR YEAR	172.40	
14467	HARCOURT ASSESSMENT INC	Classroom Supplies	SPECIAL EDUCATION REQULAR YEAR	364.21	R

SANTA MONICA-MALIBU UNIFIED SCHOOL DISTRICT PAGE 3

PURCHASE ORDERS TO BE APPROVED AT THE EDARD MEETING OF FEBRUARY, 2008

U GENERAL FUND, UNRESTRICTED R GENERAL FUND, RESTRICTED A ADULT ED CD CHILD DEVELOPMENT F CAFETERIA SF-SPECIAL FINANCING (FLEX) EX-PROP ES and X U-DEVELOPER FEES SR-SPECIAL RESERVE CAPITAL DF-DEFERRED MAINTENANCE SM STATE MODERNIZATION

PÓ NO.	VENDOR	DESCRIPTION	LOCATION	AMOUNT	
814366	HARCOURT BRACE JOVANOVICH	INSTRUCTIONAL SUPPLIES	FRANKLIN ELEMENTARY SCHOOL	314.57	R
314≤∈⊂	HARTE HANKS SHOPPERS	INSTRUCTIONAL SUPPLIES	ROP	1,300.00	R
14476	HEINEMANN	INSTRUCTIONAL SUP/LOTTERY	JOHN ADAMS MIDDLE SCHOOL	1,028.78	R
14658	HEINEMANN	TEACHER RESOURCE/MATH/EQUITY	JOHN ADAMS MIDDLE SCHOOL	57.94	R
14590	HEYLER, SIOUX	Reimbursement for Membership	SPECIAL ED SPECIAL PROJECTS	75.00	R
14419	HIGH/SCOPE	Preschool Materials	SPECIAL EDUCATION REGULAR YEAR	590.30	R
13931	HOUGHTON MIFFLIN	INSTRUCTIONAL SUPPLIES	FRANKLIN ELEMENTARY SCHOOL	1,454.38	R
14343	HOUGHTON MIPPLIN	HISTORY TEST KIT	MALIBU HIGH SCHOOL	205.49	R
14425	HOUGHTON MIFFLIN	Preschool Materials	SPECIAL EDUCATION REGULAR YEAR	1,343.32	R
14471	HOUGHTON MIFFLIN	INSTRUCTIONAL BOOKS	CHILD DEVELOPMENT CENTER	1,600,41	CD
14651	HOUGHTON MIFFLIN	INSTRUCTIONAL SUPPLIES	FRANKLIN ELEMENTARY SCHOOL	696.28	R
14294	IMED	PROJECTION SCREEN	SANTA MONICA HIGH SCHOOL	368,59	R
4500	INIGUEZ, JOSE	CELL PHONE ALLOWANCE	SARTA MONICA HIGH SCHOOL	240.00	R
4274	INTELLI - TECH	ETHERNET SWITCH	SAINT ANNE'S PRIVATE SCHOOL	96.34	R
4377	JUNIOR LIBRARY GUILD	Books	LINCOLN MIDDLE SCHOOL	600.00	R
4455	KAPLAN K17 LEARNING SERVICES	READING INTERVENTION BOOKS	WILL ROGERS ELEMENTARY SCHOOL	320.62	R
4451	KIDSPACE CHILDREN'S MUSEUM	FIELD TRIP/KIDSPACE MUSEUM	CHILD DEVELOPMENT CENTER	222.00	CD
14687	KIM, ELIZABETH	CLASSROOM SUPPLIES	SANTA MONICA HIGH SCHOOL	100.00	R
14671	L.A. COUNTY OFFICE OF ED	AB2913 TEACHER MATERIAL	STATE AND FEDERAL PROJECTS	12,420.00	R
14672	L.A. COUNTY OFFICE OF ED	AB2913 TEACHER MATERIAL	STATE AND PEDERAL PROJECTS	9,180.00	R
14674	L.A. COUNTY OFFICE OF ED	AB2913 TEACHER MATERIAL	STATE AND FEDERAL PROJECTS	11,580.00	R
4680	LACOE: DIV OF CURRIC/INSTRUC	fitgram	CURRICULUM AND IMC	2,735.00	U
4681	LACOE: DIV OF CURRIC/INSTRUC	PE instructional materials	CURRICULUM AND IMC	20.00	R
4390	LAKESHORE (PICK UP ONLY)	OPEN ORDER/SUPPLIES	CHILD DEVELOPMENT CENTER	1,000.00	CD
4545	LAKESHORE (PICK UP ONLY)	OPEN ORDER/SCIENCE SUPPLIES	CHILD DEVELOPMENT CENTER	5.000.00	CD
4259	LAKESHORE CURRICULUM	Dress Up Center	HEALTH SERVICES	235.32	R
4387	LAKESHURE CURRICULUM	MATH SUPPLIES	MCKINLEY ELEMENTARY SCHOOL	713-36	R
4413	LERNING MULTI-SYSTEMS INC	BOOKS	SANTA MONICA HIGH SCHOOL	188.36	R
4414	LERNING MULTI-SYSTEMS INC	BOOKS	SANTA MONICA HIGH SCHOOL	156.96	R
4540	LIBRARY STORE INC, THE	library supplies	JOHN ADAMS MIDDLE SCHOOL	1,513.81	R
4675	LIBRARY STORE INC, THE	LIBRARY MATERIALS	WEBSTER ELEMENTARY SCHOOL	302.62	R
4416	LINGUI SYSTEMS INC	Speech Protocols	SPECIAL EDUCATION REGULAR YEAR	78.05	R
4452	LOS ANGELES 200	FIELD TRIP/LA 200	CHILD DEVELOPMENT CENTER	87.00	CD
4514	LYNNTONE	STAINLESS STEEL WELDING	SANTA MONICA HIGH SCHOOL	653.83	U
4403	MAEZ, JAN	CELL PHONE REIM	BUSINESS SERVICES	256.26	U
	MARTINEZ, STEVE	CELL PHONE REIMBURSEMENT	SANTA MONICA HIGH SCHOOL	240.00	12
4501	MAYORAL, EVA	CELL PHONE ALLOWANCE	SANTA MONICA HIGH SCHOOL	240.00	R
	MIRACLE PLAYGROUND SALES OF	OPEN ORDER - PLATGROUND SUPPLIES		2,000.00	
	MONSTER INC	ADVERTISING FOR RECRUITMENTS		770.00	
	MULLEN, RUSS	REIMBURSE/JAZ2 BAND/GIFT	JOHN ADAMS MIDDLE SCHOOL	102.68	
	NASCO WEST · MODESTO	SCIENCE LAB SUPPLIES	MCMINLEY ELEMENTARY SCHOOL	971.13	
	OCLC FOREST PRESS	Library Cataloging Maintenance		3,427.08	
	OFFICE MAX	COPIER PAPER	MALIBU HIGH SCHOOL	1,800.00	
	OFFICE MAX	PAPER/SUPPLIES	MCKINLEY ELEMENTARY SCHOOL	2,000.00	
	OFFICE MAX	XEROX PAPER	OLYMPIC CONTINUATION SCHOOL	132.61	
	FACIFIC TREE CARE	GROUNDS OPERATIONS TREE TRIM		2,000.00	
	PARIS LASER FRIMTER REPAIR INC.		JOHN ADAMS MIDDLE SCHOOL		
				368.05	
	PARIS LASER PRINTER REPAIR INC		INFORMATION SERVICES	2,000.00	
	PEARSON EDUCATION #2	INSTRUCTIONAL MATERIALS	STATE AND FEDERAL PROJECTS	212.56	
	FEDROZA, HUGO	CELL PHONE ALLOWANCE	SANTA MONICA HIGH SCHOOL	240.00	×

SANTA MONICA MALIEU UNIFIED SCHOOL DISTRICT PURCHASE ORDERS TO BE APPROVED AT THE BOARD MEETING OF FEBRUARY, 2005

U-GENERAL FUND, UNRESTRICTED R-GENERAL FUND, RESTRICTED A ADULT ED CD-CHILD DEVELOPMENT P-CAPETERIA SF SPECIAL FINANCING (FLEX) EX PROF ES and X D-DEVELOPER FEES SR-SPECIAL RESERVE CAPITAL DF-DEFERRED MAINTENANCE SN-STATE MODERNIZATION

PO NO.	VENDOR	DESCRIPTION	LOCATION	AMOUNT	<u> </u>
314661	PIGNEER CHEMICAL CO	CUSTODIAL SUPPLIES	JOHN ADAMS MIDDLE SCHOOL	362.10	Ų.
314598	PLAIA, JODI	INSTRUC. SUPPLY REIMBURSEMENT	ROP	4,000.00	R
14538	PROGRESSIVE FLOOR COVERING INC	OLYMPIC HS RM 4 CARPET	OLYMPIC CONTINUATION SCHOOL	1,400.00	DF
314437	PUTTING EDGE	FIELD TRIP/PUTTING EDGE	CHILD DEVELOPMENT CENTER	180.00	CD
314469	QUARTERMASTER	FLASHLIGHTS/SECURITY	SANTA MONICA HIGH SCHOOL	471 28	U
814578	QUARTERMASTER	SECURITY VESTS	SANTA MONICA HIGH SCHOOL	264.05	R
914695	RALPH'S	OPEN P.O. RALPHS	STATE AND FEDERAL PROJECTS	200.00	R
814379	RAYVERN LIGHTING	LIGHT BULBS	WEBSTER ELEMENTARY SCHOOL	316.96	R
814566	RAYVERN LIGHTING	FLOURSCENT LAMPS	WEBSTER ELEMENTARY SCHOOL	192.14	R
814627	RAYVERN LIGHTING	FLOURSCENT LIGHTBULBS	SANTA MONICA HIGH SCHOOL	349.11	U
814685	RAYVERN LIGHTING	LIGHTBULBS	SANTA MONICA HIGH SCHOOL	64.43	'n
914368	RECREONICS INC	Stainless Stee Lift	SPECIAL EDUCATION REGULAR YEAR	2,932.88	R
14164	REES ELECTRONICE OFFICE	TYPEWRITER	FISCAL SERVICES	391.79	U
14354	REES ELECTRONICS OFFICE	COPIER REPAIR	SANTA MONICA HIGH SCHOOL	324.75	U
14405	REES ELECTRONICS OFFICE	Fax/Copier Repair	ROOSEVELT ELEMENTARY SCHOOL	150.00	R
814537	REES ELECTRONICS OFFICE	CANON COPIER CARTRIDGE	SPECIAL EDUCATION REGULAR YEAR	72,79	R
314337	REVOLUTION PREP	INTERVENTION MATERIALS	MALIBU HIGH SCHOOL	2,252.01	R
14548	RHYTHM CHILD NETWORK	PARENT WORKSHOP	CHILD DEVELOPMENT CENTER	295.00	CD
14596	RICOH U.S.	MAINTENANCE AGREEMENT	FISCAL SERVICES	338.00	U
814536	RIFTON EQUIPMENT	Padding for Chair	SPECIAL EDUCATION REGULAR YEAR	93.37	R
814547	ROMANO, BECKY	CELL PHONE ALLOWANCE	SANTA MONICA HIGH SCHOOL	240.00	R
14436	ROSE'S BOILER WORKS	REPAIR BOILER MHS D BLDG	FACILITY MAINTENANCE	1,491.89	R
314498	RUNYON, GREGORY	CELL PHONE ALLOWANCE	SANTA MONICA HIGH SCHOOL	240.00	R
14306	S.M. CHILD DEVELOPMENT SERVICE	REIMBURSEMENT/PTA	CHILD DEVELOPMENT CENTER	400.00	CI
14582	SAFETY-KLEEN CORP.	Waste Drum Abs./Transp.	TRANSPORTATION	356.14	R
14372	SAGE PUBLICATIONS INC	INSTRUCTIONAL SUPPLIES	R O P	919.21	R
14378	SAINT ANNE SCHOOL	REIMBURSE ST. ANNES	SAINT ANNE'S PRIVATE SCHOOL	160.00	R
14525	SAMY'S CAMERA SHOP	PHOTOGRAPHIC CLASSROOM SUPPLY	MALIBU HICH SCHOOL	781.51	R
14649	SANY'S CAMERA SHOP	DIGITAL CAMERA	OLYMPIC CONTINUATION SCHOOL	205.62	R
14673	SAN DIEGO COUNTY OFFICE OF ED	TEACHER RESOURCE MATERIALS	STATE AND PEBERAL PROJECTS	63.26	R
14431	SANTA MONICA FORD	Repair to bus #17	TRANSPOPTATION	875.71	R
14662	SANTA MONICA MIRROR	INSTRUCTIONAL SUPPLIES	RCP	1,500.00	R
14668	SCHLABACH, DANIEL	REIMBURGEMENT TESTING FEES	STATE AND FEDERAL PROJECTS	294.00	R
14638	SCHOOL NUTRITION SERVICES	SAFETY & SANITATION PROGRAM	FOOD SERVICES	3,050.00	F
14488	SCHOOL SERVICES OF CALIFORNIA	INDEPENDENT CONTRACTORS/CONSLT	BOE/SUPERINTENDENT	8,631.45	U
14479	SCHOOL SPECIALTY INC	OPEN ORDER/CLASS SUP/SI	JOHN ADAMS MIDDLE SCHOOL	1,000.00	R
1435	SCHOOL SPECIALTY/BECKLEY CARDY	Classroom Supplies	ROOSEVELT ELEMENTARY SCHOOL	77.80	R
14348	SEHI COMPUTER PRODUCTS	INKJET CARTRIDGE	MALIBU HIGH SCHOOL	129,42	R
14415	SERI COMPUTER PRODUCTS	DESKTOP COPIER CARTRIDGES	SANTA MONICA HIGH SCHOOL	335.79	R
14482	SEHI COMPUTER PRODUCTS	INK CARTRIDGE/PHOTO CLASS	OLYMPIC CONTINUATION SCHOOL	98-58	P
14489	SENI COMPUTER PRODUCTS	PRINTER CARTRIDGES	SANTA MONICA HIGH SCHOOL	441.79	fR.
14659	SHAW, MARTHA	BOOKS FOR READING PROGM/EQUITY	JOHN ADAMS MIDDLE SCHOOL	1,024.19	R
14186	SIR SPEEDY PRINTING #0245	PRINT LETERHEAD ENVELOPES	ADULT EDUCATION CENTER	67.12	A
			BOE/SUPERINTENDENT	1,396.43	
			CURRICULUM AND IMC	1,082.50	
	SMART & FINAL		GLYMPIC CONTINUATION SCHOOL	500.00	
	SMART & FINAL	REFRESHMENTS/STAFF MTGS/GIFT		300.00	
	SMART & FINAL	GENERAL SUPPLIES/MATERIALS		600.00	
	SMART & FINAL #315		EDISON ELEMENTARY SCHOOL	324.75	
			R G P	450.00	
	where we we we we we we we	stands reach south prizes public			

SANTA MONICA-MALIBU UNIFIED SCHOOL DISTRICT PAGE 5 PURCHASE ORDERS TO BE APPROVED AT THE BOARD MEETING OF FEBRUARY, 2008

U GENERAL FUND, UNRESTRICTED R-GENERAL FUND, RESTRICTED A-ADULT ED CD-CHILD DEVELOPMENT F-CAFETERIA SP-SPECIAL FINANCING (PLEX) EX-PROP ES and X D-DEVELOPER FEES SR-SPECIAL RESERVE CAPITAL DF-DEFERRED MAINTENANCE SM-STATE MODERNIZATION

PO NO.	VENDOR	DESCRIPTION	LOCATION	AMOUNT	
814364	SOUTHWEST SCHOOL SUPPLY	OPEN ORDER/INST SUP/GIFT	JOHN ADAMS MIDDLE SCHOOL	100.00	R
814376	SOUTHWEST SCHOOL SUPPLY	OPEN ORDER/INST SUP/7TH TEAM	JOHN ADAMS MIDDLE SCHOOL	100.00	U
814604	SOUTHWEST SCHOOL SUPPLY	OEN ORDER/CLASSROM SUPPLIES	CABRILLO ELEMENTARY SCHOOL	1,000.00	ប
914417	STAPLES BUSINESS ADVANTAGE	COMPUTER SWITCHES	JOHN ADAMS MIDDLE SCHOOL	242.31	R
814490	STAPLES BUSINESS ADVANTAGE	ART SUPPLIES	SANTA MONICA HIGH SCHOOL	136.89	R
814654	STAPLES BUSINESS ADVANTAGE	GENERAL SUPPLIES/MATERIALS	BOE/SUPERINTENDENT	1,272.57	ប
814402	STAPLES DIRECT	Open PO for Staples	FRANKLIN ELEMENTARY SCHOOL	1,000.00	R
814429	STAPLES DIRECT	OFFICE SUPPLIES	PERSONNEL COMMISION	1,000.00	U
814349	STAPLES/P-U/SANTA MONICA/WILSH	OFFICE SUPPLIES	EDISON ELEMENTARY SCHOOL	108.25	R
814702	STAPLES/P-U/SANTA MONICA/WILSH	CLASSROOM SUPPLIES	SANTA MONICA HIGH SCHOOL	100.00	R
814520	STAPLES/P-U/VENICE/LINCOLN BL	CLASSROOM SUPPLIES	SANTA MONICA HIGH SCHOOL	300.00	R
814545	STAPLES/P-U/VENICE/LINCOLN BL	OPEN ORDER/OFFICE SUPPLIES	CHILD DEVELOPMENT CENTER	4,000.00	CD
814657	STAPLES/P-U/VENICE/LINCOLN BL	OPEN ORDER/INST SUP/TEAM STH	JOHN ADAMS MIDDLE SCHOOL	140.00	u
814698	STAPLES/P-U/VENICE/LINCOLN BL	CLASSROOM SUPPLIES	SANTA MONICA HIGH SCHOOL	100.00	8
814427	SUPER DUPER PUBLICATIONS	Speech Materials	SPECIAL EDUCATION REGULAR YEAR	223.49	P
814575	SUPER DUPER PUBLICATIONS	Speech Materials	HEALTH SERVICES	251.79	R
814361	TARGET STORES	OPEN ORDER/NON INSTRUCTIONAL	CHILD DEVELOPMENT CENTER	75-00	CD
814383	TEACHER CREATED RESOURCES	reading/math materials	WEBSTER ELEMENTARY SCHOOL	327.75	R
814380	TEACHER DIRECT	big tub	WEBSTER ELEMENTARY SCHOOL	41.85	R
814485	TEACHERS' CURRICULUM INSTITUTE	TEXTBOOKS	COMMUNITY DAY SCHOOL	127.74	R
814519	TRI-BEST VISUAL DISPLAY	BULLETIN BOARDS FOR P.E.	EDISON ELEMENTARY SCHOOL	788.06	Ŕ
814394	TRIBUNE MEDIA NET INC	ADVERTISING FOR RECRUITMENTS	PERSONNEL COMMISION	780.00	U
814665	TROXELL COMMUNICATIONS	CLASSROOM EQUIPMENT	SANTA MONICA HIGH SCHOOL	639-55	ĸ
814678	U S GAMES · WEST	PE SUFFLIES	EDISON ELEMENTARY SCHOOL	1,481.39	R
814461	UNITED LABORATORIES	DISCINFECTANT/ANTISEPTIC SOAP	TRANSPORTATION	781.67	R
814608	UNITED LABORATORIES	CUSTODIAL OPERATIONS SUPPLIES	GROUNDS MAINTENANCE	123.95	Ŕ
814308	UNIVERSAL PRINTWORKS INC.	Open order for paper	INFORMATION SERVICES	2,000.00	U
814288	VALADEZ, RUTH	Cell Phone Reimbursement	SPECIAL EDUCATION REGULAR YEAR	480.00	R
814473	VIRCO MPG CORP	CLASSROOM CHAIRS FOR 4th/5th	GRANT ELEMENTARY SCHOOL	488.42	R
814048	W. W. GRAINGER	HEAVY LOAD FORK LIFT	MALIBU HIGH SCHOOL	1,781.96	R
814518	W. W. GRAINGER	RECHARGABLE FLASHLIGHTS	SANTA MONICA HIGH SCHOOL	471.28	u
814647	WAHRENBROCK, SARAH	REIMB./OFICE SUPPLIES	BOE/SUPERINTENDENT	95.74	υ
814463	WARDS NATURAL SCIENCE	CLASSROOM SUPPLIES	SANTA MONICA HIGH SCHOOL	3,156.53	R
814557	WARDS NATURAL SCIENCE	SCIENCE SUPPLIES	SANTA MONICA HIGH SCHOOL	212.26	R
814449	WATER PRODUCTS DIST INC	SAMOHI HISTORY BLDG PUMP	FACILITY MAINTENANCE	1,821.85	ĸ
814497	WAX, WENDY	CELL PHONE REIMB	SANTA MONICA HIGH SCHOOL	240.00	R
814462	WEST COAST MICROSCOPE SERVICE	MICROSCOPE SERVICE	SANTA MONICA HIGH SCHOOL	1,524.16	R
814615	WEST L.A. TRAILER & EQUIPMENT	OPERATIONS EQUIPMENT RENTAL	GROUNDS MAINTENANCE	165-00	R
814355	XEROX CORP/SUPPLIES	COPIER PAPER	WILL ROGERS ELEMENTARY SCHOOL	2,407.48	
814611	YALE/CHASE MATERIALS HANDLING	GROUNDS CART REPAIR	GROUNDS MAINTENANCE	1,391.64	R
			** NEW PURCHASE ORDERS TOTAL:	340,915.53	

FROM: DIANNE TALARICO / JANECE L. MAEZ / PAT HO

RE: ACCEPTANCE OF GIFTS - 2007/2008

RECOMMENDATION NO. A.08

It is recommended that the Board of Education accept, with gratitude, checks and gifts totaling \$11,529.07 presented to the Santa Monica-Malibu Unified School District.

It is further recommended that the Fiscal/Business Services Office, in accordance with Educational Code §42602, be authorized to increase the 2007-2008 income and appropriations by \$11,529.07 as described on the attached listing.

- COMMENT: The value of all non-cash gifts has been determined by the donors.
- NOTE: The list of gifts is available on the District's website, www.smmusd.org.

BOE Date: 02/07/08

Current Gifts and Donations 2007/2008

School/Site Account Number		ft Amount	Equity Fun	In-kind Value	Donor	Purpose
			15% Contril).		
JAMS	\$	425.00	\$ 75.	00	Metro Calvary Church	General Supplies and Materials
01-90120-0-00000-00000-8699-011-0000	\$	144.61	\$ 25.	52	Coca Cola Bottling Company	General Supplies and Materials
	\$	37.29	\$ 6.	58	Verizon	General Supplies and Materials
Adult Education						
11-90120-0-00000-00000-8699-090-0000						
Alternative (SMASH)						
01-90120-0-00000-00000-8699-009-0000						
Cabrillo	\$	293.17	\$	-	Various Parents	Field Trip
01-90120-0-00000-00000-8699-017-0000						
CDS						
12-90120-0-00000-00000-8699-070-0000						
Edison						
01-90120-0-00000-00000-8699-001-0000						
Franklin						
01-90120-0-00000-00000-8699-002-0000						
Grant						
01-90120-0-00000-00000-8699-003-0000						
Lincoln	\$	127.50	\$ 22.	50	Nancy Lucas	General Supplies and Materials
01-90120-0-00000-00000-8699-012-0000	\$	19.54	\$ 3.4	15	Verizon Long Distance	General Supplies and Materials
Malibu High School	\$	1,175.00	\$	-	Malibu Special Ed Foundation	Teacher Conference
01-90120-0-00000-00000-8699-010-0000	\$	190.00	\$	-	Various Students	Transcripts
McKinley	\$	34.28	\$ 6.0	06	Verizon	General Supplies and Materials
01-90120-0-00000-00000-8699-004-0000						
Muir	\$	658.00	\$	-	Various Parents	Field Trip
01-90120-0-00000-00000-8699-005-0000	\$	100.00	\$	-	Anonymous	Field Trip
Olympic HS						
01-90120-0-00000-00000-8699-014-0000						
Rogers	\$	67.63	\$ 11.9	94	Verizon	General Supplies and Materials
01-90120-0-00000-00000-8699-006-0000						

School/Site	G	ift Amount	Equi	ty Fund	In-kind Value	Donor	Purpose
Account Number			15%	Contrib.			
Roosevelt	\$	340.00	\$	60.00		Simon A. Sayre	General Supplies and Materials
01-90120-0-00000-00000-8699-007-0000							
Samohi	\$	1,729.00	\$	-		Various	Transcripts
01-90120-0-00000-00000-8699-015-0000	\$	612.00	\$	-		Various	Transcripts
	\$	365.00	\$	-		Various	Transcripts
Barnum Hall							
01-91150-0-00000-00000-8699-015-0000							
Pt. Dume Marine Science							
01-90120-0-00000-00000-8699-019-0000							
Webster							
01-90120-0-00000-00000-8699-008-0000							
Others:							
Superintendent's Office							
01-90120-0-00000-00000-8699-020-0000							
							To Pay special services employees
Educational Services	\$	5,000.00	\$	-		Ella Fitzgerald Charitable Fdt.	for Dream String Program
01-90120-0-00000-00000-8699-030-0000							
Student & Family Services							
01-90120-0-00000-00000-8699-040-0000							
Special Education							
01-90120-0-00000-00000-8699-044-0000							
Information Services							
01-90120-0-00000-0000-8699-054-0000							
Food and Nutrition Services							
01-90120-0-00000-0000-8699-057-0000							
<u>District</u>							
01-90120-0-00000-00000-8699-090-0000							
TOTAL	\$	11,318.02	\$	211.05	\$ -		

BOE Date: 02/07/08

Current Gifts and Donations 2007/2008

School/Site	Y-	T-D Adjusted		Current		Equity Fund		Cumulative		Y-T-D	Current		Cumulative
Account Number		Gift Total	G	ift Amount		15% Contrib.	C	Sift Amount		In-Kind Value	In-Kind Value		In-Kind Value
JAMS	\$	190,647.56	\$	606.90	\$	107.10	\$	191,361.56	\$	4,750.00		\$	4,750.00
01-90120-0-00000-00000-8699-011-0000									\$	100.00		\$	100.00
Adult Education	\$	3,280.73					\$	3,280.73					
11-90120-0-00000-00000-8699-090-0000													
Alternative (SMASH)													
01-90120-0-00000-00000-8699-009-0000													
Cabrillo	\$	68,615.76	\$	293.17	\$	-	\$	68,908.93	\$	1,268.56		\$	1,268.56
01-90120-0-00000-00000-8699-017-0000													
CDS	\$	1,384.67					\$	1,384.67	\$	2,748.00		\$	2,748.00
12-90120-0-00000-00000-8699-070-0000													
Edison	\$	61,077.26			\$	-	\$	61,077.26	\$	200.00		\$	200.00
01-90120-0-00000-00000-8699-001-0000													
Franklin	\$	1,105.32					\$	1,105.32					
01-90120-0-00000-00000-8699-002-0000													
Grant	\$	3,529.46					\$	3,529.46	\$	65.88		\$	65.88
01-90120-0-00000-00000-8699-003-0000													
Lincoln	\$	41,658.92	\$	147.04	\$	25.95	\$	41,831.91					
01-90120-0-00000-00000-8699-012-0000	-												
Malibu High School	\$	90,667.50	\$	1,365.00	\$	-	\$	92,032.50					
01-90120-0-00000-00000-8699-010-0000													
Malibu Shark Fund - Resource #90141													
McKinley	\$	61,289.58	\$	34.28	\$	6.06	\$	61,329.92					
01-90120-0-00000-00000-8699-004-0000													
Muir	\$	44,590.35	\$	758.00	\$	-	\$	45,348.35					
01-90120-0-00000-00000-8699-005-0000													
Olympic HS	\$	5,556.16					\$	5,556.16					
01-90120-0-00000-00000-8699-014-0000													
Rogers	\$	54,830.02	\$	67.63	\$	11.94	\$	54,909.59					
01-90120-0-00000-00000-8699-006-0000	-								\$	150.00		\$	150.00
Roosevelt	\$	134,174.03	\$	340.00	\$	60.00	\$	134,574.03					
01-90120-0-00000-00000-8699-007-0000	*	,	*		*		-	,	\$	100.00		\$	100.00
Samohi	\$	129,765.61	\$	2,706.00			\$	132,471.61	\$	4,825.00		\$	4,825.00
01-90120-0-00000-00000-8699-015-0000	*	,	*	_,			-	,	\$	100.00		\$	100.00
Pt. Dume Marine Science	\$	111,451.20					\$	111,451.20	ľ				
01-90120-0-00000-00000-8699-019-0000	Ť	····, ··· ··					Ť	,					
Webster	\$	12,670.00					\$	12,670.00	1				
01-90120-0-00000-00000-8699-008-0000	Ψ.	12,010.00			1		Ψ	12,070.00					

BOE Date: 02/07/08

Current Gifts and Donations 2007/2008

School/Site	Y	-T-D Adjusted		Current	Equity Fund	С	umulative		Y-T-D	Current	Cumulative
Account Number		Gift Total	G	ift Amount	15% Contrib.	G	ift Amount		In-Kind Value	In-Kind Value	In-Kind Value
ALL OTHER LOCATIONS:											
Superintendent's Office	\$	50,000.00				\$	50,000.00				
01-90120-0-00000-00000-8699-020-0000											
Educational Services	\$	164,027.50	\$	5,000.00		\$	169,027.50	\$	17,820.00		\$ 17,820.00
01-90120-0-00000-00000-8699-030-0000											
Student and Family Support Services	\$	325.00				\$	325.00				
01-90120-0-00000-00000-8699-041-0000											
Special Education	\$	1,000.00				\$	1,000.00				
01-90120-0-00000-00000-8699-044-0000											
Information Services	\$	2,000.00				\$	2,000.00				
01-90120-0-00000-00000-8699-054-0000											
District											
01-90120-00000-0-00000-8699-090-0000											
Food & Nutrition Services	\$	9,207.84				\$	9,207.84				
01-90120-0-00000-00000-8699-070-0000											
TOTAL GIFTS	\$	1,242,854.47	\$	11,318.02	\$ 211.05	\$1	,254,383.54	\$	32,127.44	\$-	\$ 32,127.44
					Total Equity Fund						
					15% Contribs.						
Total Cash Gifts for District:			\$	11,318.02	\$ 211.05			То	tal In-Kind Gifts:	\$ -	

02/07/08

FROM: DIANNE TALARICO / CHIUNG-SALLY CHOU / TOM WHALEY

RE: PERMIT TO USE CIVIC AUDITORIUM FACILITIES

RECOMMENDATION NO. A.09

It is recommended that the Board of Education approve <u>Permit</u> <u>#6282</u>, agreement with the City of Santa Monica for the use of the authorized premises of the Santa Monica Civic Auditorium for a total fee not to exceed \$12,200. This fee includes estimated equipment, labor and services provided by the Civic Auditorium.

FUNDING INFORMATION:

Budgeted: Yes Source: General Fund Restricted - Gifts Account Number:01-90120-0-17300-10000-5630-030-1300 Description: Lease-Rental/Stairway-Gift/Curriculum

COMMENT: This agreement is made between the City of Santa Monica ("the City") and the Santa Monica-Malibu Unified School District ("Permittee") for the Stairway of the Stars event at the Civic Auditorium.

To use and occupy the authorized premises described below, on the date(s) and time(s) described, for the activities and at the rental described as follows:

EVENT TITLE: AUTHORIZED PREMISE STAIRWAY OF THE STARS

AUTHORIZED PREMISES: Main Hall, Lobby, and East Wing

DAY	DATE	TIME	ACTIVITY	RENTAL				
Wednesday	3/5/08	noon-8:00pm	Move-in/Rehearsal					
Thursday	3/6/08	8:00am-3:00pm	Rehearsal	Waived				
Thursday	3/6/08	7:30pm-10:30pm	Event					
Friday	3/7/08	7:30pm-10:30pm	Event	Waived				
Friday	3/7/08	10:30pm-midnight	Move-out					
Total Base Rental \$								

Event Time: Thursday and Friday, March 6 & 7, 2008 at 7:30 p.m.

A copy of the contract is available in the Superintendent's Office, Fiscal Services, Insurance Office, and Educational Services (VAPA Department).

MOTION MADE BY: Ms. Pye SECONDED BY: Ms. Leon-Vazquez STUDENT ADVISORY VOTE: N/A AYES: All (7) NOES: None (0)

Board of Education Meeting MINUTES: February 7, 2008

ACTION/CONSENT

02/07/08

FROM: DIANNE TALARICO / JANECE L. MAEZ / VIRGINIA I. HYATT

RE: INCREASE SCOPE FOR AERIAL PHOTOGRAPHY AND DIGITAL MAPPING SERVICES TO PSOMAS FOR MEASURE "BB" - RFP #8.09 - CHANGE ORDER #1

RECOMMENDATION NO. A.10

It is recommended that the Board of Education award a contract to Psomas for aerial photography and digital mapping services districtwide for the Measure "BB" program in the amount of \$92,200, for a total contract price of \$341,650.

Funding InformationBudgeted:YesFund:21Source:State School Building FundAccount Number:21-00000-0-00000-82000-5890-050-1500Description:Other Operating Expenses

COMMENTS: This contract is for the award of services for topographic mapping at Grant and McKinley Elementary Schools and Lincoln and John Adams Middle Schools. Aerial photography was completed on the original contract. It is now necessary to complete the mapping process to support the programming and schematic designs by the architects. It is anticipated that this work will begin upon award and be complete in eight (8) weeks and be available to the architects for their site planning analysis.

ORIGINAL CONTRACT AMOUNT	\$ 249 , 450
CHANGE ORDER #1	\$ 92 , 200
TOTAL CONTRACT AMOUNT	\$ 341,650

ACTION/CONSENT 02/07/08 ADDENDUM

FROM: DIANNE TALARICO / JANECE MAEZ / VIRGINIA I. HYATT

RE: ACCEPTANCE OF WORK COMPLETED BY LUMAS AIR FOR HVAC UNITS - SANTA MONICA HIGH SCHOOL - BID #8.04R

RECOMMENDATION NO. A.10a

It is recommended that the Board of Education accept as completed all work contracted with Lumas Air for the music rooms at Santa Monica High School in the amount of \$51,942.

Funding InformationBudgeted:YesFund:01Source:Other Local IncomeAccount Number:01-901000-0-00000-72000-6400-000-0000Description:Equipment, General Administration

COMMENT: The contract with Lumas Air has been completed. In order to facilitate the release of the retention being held by the district, a Notice of Completion must be filed for thirty-five (35) days with the County of Los Angeles pending Board approval.

	ORIGINA	L CONTRACT	: \$51	,942	
	FINAL CO	ONTRACT AM	OUNT: \$51	,942	
****	* * * * *	* * * * *	* * * * *	* * * * *	*****

Board Member Snell requested that this item be pulled from the Consent Calendar for further discussion. During the approval vote following the discussion, Mr. Snell abstained due to a conflict of interest.

MOTION MADE BY: Dr. Escarce SECONDED BY: Ms. Leon-Vazquez STUDENT ADVISORY VOTE: N/A AYES: 6 NOES: 0 ABSTAIN: 1 (Mr. Snell)

ACTION/CONSENT 02/07/08 ADDENDUM

- FROM: DIANNE TALARICO / JANECE L.MAEZ / VIRGINIA I. HYATT
- RE: AMMENDMENT TO CONTRACT FOR SOLAR PANEL REPLACEMENT -SANTA MONICA HIGH SCHOOL - BID #8.06 - CHANGE ORDER #1 AMECO SOLAR ENERGY RESOURCES

RECOMMENDATION NO. A.10b

It is recommended that the Board of Education authorize Change Order #1 as an amendment to the contract for Solar Panel Replacement, Santa Monica High School, Bid #8.06 to Ameco Solar Energy Resources in an amount not to exceed \$2,754, for a total contract amount of \$87,154.

Funding InformationBudgeted:YesFund:01Source:On Going Major MaintenanceAccount Number:21-00000-0-00000-82000-6500-015-1500Description:Replacement Equipment

COMMENT: Change Order #1 represents the work listed below:

ORIGINAL CONTRACT AMOUNT	\$ 84,400
CHANGE ORDER #1	\$ 2,754
TOTAL CONTRACT AMOUNT	\$ 87,154

This change order constitutes the following additions to the scope of work:

- 1. Replace existing pump in pool room that that failed after testing with the newly installed solar panels. \$1,294
- 2. Replace existing relay with new Heliotrope HM5000 and H.D. Relay \$860
- 3. Replace exiting valves with new motorized three-way drain valves \$600

**** ***** ***** ***** *****

Director Hyatt clarified that when the rest of the solar panel system had been replaced, the pool pump was examined. It was determined to be the original pump and that it had corroded. A replacement pump was determined necessary.

MOTION MADE BY: Ms. Pye SECONDED BY: Ms. Leon-Vazquez STUDENT ADVISORY VOTE: N/A AYES: All (7) NOES: None (0)

FROM: DIANNE TALARICO / MICHAEL D. MATTHEWS

RE: CERTIFICATED PERSONNEL - Elections, Separations

RECOMMENDATION NO. A.11

Unless otherwise noted, the following items are included in the 2007/2008 approved budget.

ADDITIONAL ASSIGNM	ENTS		
ADAMS MIDDLE SCHOOL			
Krinsky, Hallie	12 hrs @\$39.28	2/26/08-6/20/08	Est Hrly/\$471
Levin, Tracy	12 hrs @\$39.28	9/4/07-6/20/08	Est Hrly/\$471
		TOTAL ESTABLISHED	HOURLY \$942
Comment: Science 1	Magnet planning and s	seminars	
01-Targe	ted Instr. Imprvmnt H	3G	
EDUCATIONAL SERVICES			
Breceda, Brenda	6 hrs @\$39.28	12/1/07-6/30/08	Est Hrly/\$236
Greenfield, Sara	6 hrs @\$39.28	12/1/07-6/30/08	Est Hrly/\$236
		TOTAL ESTABLISHED	HOURLY \$472
Comment: District	Writing Assessment S	Scoring	
01-Unres	tricted Resource		
Beltran, Sue	3.8 hrs @\$39.28	12/8/07	Est Hrly/\$150
Benitez, Lourdes	3.8 hrs @\$39.28	12/8/07	Est Hrly/\$150
Boxer, Lorissa	3.8 hrs @\$39.28	12/8/07	Est Hrly/\$150
Braff, Sarah	1.9 hrs @\$39.28	12/8/07	Est Hrly/\$ 75
Brumer, Sandra	3.8 hrs @\$39.28	12/8/07	Est Hrly/\$150
Contreras, Sitara	3.8 hrs @\$39.28	12/8/07	Est Hrly/\$150
Davies, Michael	3.8 hrs @\$39.28	12/8/07	Est Hrly/\$150
De la Rosa, Mary	3.8 hrs @\$39.28	12/8/07	Est Hrly/\$150
Duran, Concepion	3.8 hrs @\$39.28	12/8/07	Est Hrly/\$150
Gomez, Carolina	3.8 hrs @\$39.28	12/8/07	Est Hrly/\$150
Hensel, Katja	3.8 hrs @\$39.28	12/8/07	Est Hrly/\$150
Hyatt, Lova	3.8 hrs @\$39.28	12/8/07	Est Hrly/\$150
Kleiser, Yvette	3.8 hrs @\$39.28	12/8/07	Est Hrly/\$150
Marmolejo, Yolanda	3.8 hrs @\$39.28	12/8/07	Est Hrly/\$150
Morales, Carlos	3.8 hrs @\$39.28	12/8/07	Est Hrly/\$150
Naranjo, Rocio	3.8 hrs @\$39.28	12/8/07	Est Hrly/\$150
Prevett, Amy	3.8 hrs @\$39.28	12/8/07	Est Hrly/\$150
Reid, Roberta	3.8 hrs @\$39.28	12/8/07	Est Hrly/\$150
Taslimi, Laila	3.8 hrs @\$39.28	12/8/07	Est Hrly/\$150
Thatcher, Cynthia	3.8 hrs @\$39.28	12/8/07	Est Hrly/\$150
Urias, Rebecca	3.8 hrs @\$39.28	12/8/07	Est Hrly/\$150
Vallejo, Norma	3.8 hrs @\$39.28	12/8/07	Est Hrly/\$150
Williams, Renata	3.8 hrs @\$39.28	12/8/07	Est Hrly/\$150
		TOTAL ESTABLISHED	HOURLY \$3,375
	ini Institute Profess	sional Development	
01-LA Co	unty Arts Commission		
LINCOLN MIDDLE SCHOO	—		
Beltran, Tom	40 hrs @\$39.28	10/15/07-1/31/08	Est Hrly/\$1,571
Blitz, Sarah	40 hrs @\$39.28	10/15/07-1/31/08	Est Hrly/\$1,571
Ehrke, Shelly	40 hrs @\$39.28	10/15/07-1/31/08	Est Hrly/\$1,571
Lee, Chon	40 hrs @\$39.28	10/15/07-1/31/08	Est Hrly/\$1,571
~		TOTAL ESTABLISHED	HOURLY \$6,284
Comment: EIA Tuto:	ring		

01-Economic Impact Aid LEP

Anderson, J O'Brien, Ma Wrabel, Car Comment:	rianna ol Student S	5 hrs @\$39.28 5 hrs @\$39.28 5 hrs @\$39.28 Store Inventory ursed by ASB	12/8/07 12/8/07 12/8/07 TOTAL ESTABLISHED H	Est Hrly/\$196 Est Hrly/\$196 <u>Est Hrly/\$196</u> HOURLY \$588
	01-Reimbi	IISED DY ASB		
ROGERS ELEM				
Brunson, Di Estrada, Ti Hu, Chang	ffany	180 hrs @\$39.28 320 hrs @\$39.28 518 hrs @\$39.28	1/7/08-5/2/08 1/7/08-6/20/08 1/14/08-5/2/08 TOTAL ESTABLISHED F	Est Hrly/\$ 7,070 Est Hrly/\$12,570 Est Hrly/\$20,347 HOURLY \$39,987
Comment:	-	Instruction Title I Basic-Lw In	c/Neg	
SANTA MONIC	A HIGH SCH	HOOL		
Black, Mark		93 days @\$78.82	1/28/08-6/20/08 Total own daily	Est Hrly/\$7,330 \$7,330
Comment:		d Assignment cricted Resource		
Forrer. Bro Kay, Benjam		6 hrs @\$39.28 6 hrs @\$39.28	12/1/07 12/1/07 TOTAL ESTABLISHED H	Est Hrly/\$236 <u>Est Hrly/\$236</u> HOURLY \$472
Comment:		on Earth Workshop - Equity Fund		
Harris, Joh	n	102 hrs @\$39.28	1/1/08-1/31/08 Total established H	Est Hrly/\$4,007 HOURLY \$4,007
Comment:	WASC 01-Pupil	Retention Block Gran		
Ellis, Holl Marks, Patt		30 hrs @\$39.28 30 hrs @\$39.28	1/7/08-6/20/08 1/7/08-6/20/08 TOTAL ESTABLISHED H	Est Hrly/\$1,178 <u>Est Hrly/\$1,178</u> HOURLY \$2,356
Comment:	IEP Test: 01-Pupil	ing Retention Block Gran		φυταί φ2 , 550
Mabrey, Mat Vollstedt,		\$39.28, as needed \$39.28, as needed	1/11/08-6/20/08 1/11/08-6/20/08 TOTAL ESTABLISHED H	Est Hrly/\$ <u>Est Hrly/\$</u> HOURLY \$
Comment:	Saturday 01-Unrest	School cricted Resource		

ADDITIONAL ASSIGNMENT - EXTRA DUTY UNITS ADAMS MIDDLE SCHOOL

				Not to
Name	Rate	Assignment	Effective	Exceed
Anderson, Meredith	2 EDU	AVID	9/07-1/08	\$ 496
Blanchard, Cecile	8 EDU	Music	9/07-1/08	\$1 , 984
Brown, Dan	5 EDU	Honor Society	9/07-1/08	\$1,240
Dipley, Jeri	4 EDU	Student Council	9/07-1/08	992
Hardisty, Apryl	8 EDU	Music	9/07-1/08	\$1 , 984
Hart, Matt	2 EDU	Surf Club	9/07-1/08	\$ 496
Murphy, Titia	2 EDU	AVID	9/07-1/08	\$ 496
Perez, Lourdes	2 EDU	AVID	9/07-1/08	\$ 496
Saling, David	1 EDU	Literary Magazine	9/07-1/08	\$ 248
Silvers, Larry	2 EDU	Honor Society	9/07-1/08	\$ 496
Strocker, Carly	2 EDU	AVID	9/07-1/08	\$ 496
Woo, Angela	8 EDU	Music	9/07-1/08	\$1 , 984
		TOTAL EDUS		\$11,408

SANTA MONICA HIGH SCHOOL - Winter Athletics

	CHOOL WINCC	r nenreereb		
				Not to
Name	Rate	Assignment	Effective	Exceed
Black, Mark	13 EDU	Var. Wrestling	11/07-1/08	\$3,224
Chapman, James	12 EDU	JV Boys Soccer	11/07-1/08	\$2 , 976
Flanders, Matthew	13 EDU	Var. Girls Water Polo	11/07-1/08	\$3 , 224
Gatell, Frank	13 EDU	Var. Boys Soccer	11/07-1/08	\$3 , 224
Hecht, James	13 EDU	Var. Boys Basketball	11/07-1/08	\$3 , 224
Kim, Douglas	12 EDU	JV Boys Basketball	11/07-1/08	\$2 , 976
Silvestri, Marisa	12 EDU	JV Girls Basketball	11/07-1/08	\$2 , 976
Verdugo, Marty	13 EDU	Var. Girls Basketball	11/07-1/08	\$3 , 224
		TOTAL EDUS		\$25 , 048

SANTA MONICA HIGH SCHOOL - Academics

		<u> </u>		Not to
Name	Rate	Assignment	Effective	Exceed
Boyd, Bryn	8 EDU	Senior Advisor	9/07-1/08	\$1,984
Cady, Patrick	12 EDU	Student Activities	9/07-1/08	\$2 , 976
Chapman, Amy	6 EDU	Yearbook	9/07-1/08	\$1,488
Faas, Kathleen	6 EDU	Newspaper	9/07-1/08	\$1,488
Ford, Frank	13 EDU	Drama	9/07-1/08	\$3 , 224
Hafft, Ianna	4 EDU	Junior Advisor	9/07-1/08	\$ 992
Harvey, Stacy	7 EDU	Scholarship Advisor	9/07-1/08	\$1 , 736
Honda, Julie	6 EDU	Scholarship Advisor	9/07-1/08	\$1,488
Huls, Jeffe	10 EDU	Choral Music	9/07-1/08	\$2 , 480
Kariya, Emily	8 EDU	Senior Advisor	9/07-1/08	\$1 , 984
Lacy, Norm	13 EDU	Athletic Director	9/07-1/08	\$3,224
Meador, Amy	12 EDU	Pep Squad	9/07-1/08	\$2 , 976
Sakow, Terry	13 EDU	Band	9/07-1/08	\$3 , 224
Swenson, Joni	13 EDU	Orchestra	9/07-1/08	\$3 , 224
		TOTAL EDUS		\$32,488

TOTAL ESTABLISHED HOURLY, OWN DAILY AND EXTRA DUTY UNITS = \$134,757

ELECTIONS PROBATIONARY CONTRACTS

PROBATIONARY CONTRACTS		
Name/Assignment/Location Byrne, Christopher/Science Lincoln Middle School	Not to Exceed 100% [repl. J. Anderson]	Effective 1/24/08
Nemtzov, Rachel/Speech John Adams MS	100% [repl. L. Hobbs]	1/22/07
SUBSTITUTE TEACHERS LONG-TERM SUBSTITUTES	Effective	
(@\$204.00 Daily Rate) Baxter, Lael Lee, Theresa Sepe, Tifanny	1/7/08 1/7/08 1/7/08	
PREFERRED SUBSTITUTES (@\$157.00 Daily Rate) Gonzalez, Monica	1/18/08	
Santana, David Shifren, Norman Singh, Kiran	1/15/08 1/17/08 1/9/08	

REGULAR DAY-TO-DAY SUBSTITUTES (@\$134.00 Daily Rate) Baxter, Lael 1/7/08 Lee, Theresa 1/7/08 Sepe, Tiffany 1/7/08 Venn, Sherry 1/11/08 CHANGE IN ASSIGNMENT Effective Armstrong, Brenda 1/28/07 Santa Monica HS/Teacher From: 120% To: 100% [end of 6th period assignment] Cruse, Patricia 12/10/07 Child Develop Svcs/Preschool Teacher <u>From:</u> 50% 100% To: 1/28/08 Duron, Rob Santa Monica HS/Teacher From: 140% <u>To:</u> 100% [end of 6th period assignment] Murdock, Sheryl 1/14/08 Webster Elementary/1st Grade From: 40% To: 100% Sato, Liane 1/28/08 Santa Monica HS/Teacher From: 140% To: 120% [end of 6th period assignment]

LEAVE OF ABSENCE (with pay)

<u>Name/Location</u>	<u>Effective</u>
Akins, Jenna	1/7/08-2/15/08
Franklin Elementary	[maternity]
Berman, Wendy	1/15/08-2/26/08
Webster Elementary	[maternity]
Johnson, Ethel	1/8/08-3/28/08
McKinley Elementary	[medical]
Kim, Chi	1/7/08-2/29/08
Pt Dume Elementary	[maternity]
Lockhart, Vicki	1/24/08-3/18/08
Roosevelt Elementary	[maternity]
Magnuson, Ruth Santa Monica HS	1/26/07-1/1/08 [maternity] (change of dates from 12/13/07 Agenda)
Scott, Ruben	1/29/08-4/8/08
Malibu High School	[FMLA]

Scott, Ruben	4/9/08-6/20/08
Malibu High School	[catastrophic]
Shapiro, Hallie	1/7/08-4/11/08
McKinley Elementary	[maternity]
Wright, Samantha	1/14/08-3/7/08
Lincoln Middle School	[maternity]

LEAVE OF ABSENCE (without pay)

Name/Location	Effective
Akins, Jenna	2/16/08-5/12/08
Franklin Elementary	[CFRA]
Lockhart, Vicki	3/19/08-4/27/08
Roosevelt Elementary	[child care]
Magnuson, Ruth	1/2/08-4/18/08
Santa Monica HS	[CFRA]
Magnuson, Ruth	4/19/08-6/20/08
Santa Monica HS	[child care]

Shapiro, Hallie McKinley Elementary

Wright, Samantha Lincoln Middle School

RESIGNATION

Name/Location Compton, Joseph Roosevelt Elementary

RETIREMENT

Name/Location Palilis, Barbara Santa Monica High School $\frac{\text{Effective}}{3/14/08}$

4/12/08-6/20/08

3/8/08-6/20/08

[CFRA]

[CFRA]

<u>Effective</u> 12/21/07

MOTION MADE BY: Ms. Pye SECONDED BY: Ms. Leon-Vazquez STUDENT ADVISORY VOTE: N/A AYES: All (7) NOES: None (0)

FROM: DIANNE TALARICO / TIMOTHY R. WALKER / MICHAEL D. MATTHEWS

RE: SPECIAL SERVICE EMPLOYEES

RECOMMENDATION NO. A.12

It is recommended that the following Special Services Employee contracts be approved in accordance with District policies and salary schedules, and be assigned pursuant to BP 4213.5. Funding for the positions listed is included in the 2007-08 budget.

Not toName/LocationExceedEffective DatesRateAdderley, Alama\$6,0001/7/08-6/20/08\$50/dayFranklin Elementary; teach drama to all 4th graders,including culminating performanceFUNDING:01-90150-0-11100-10000-2917-002-1501-100%Reimbursed by PTA

Avena, Katherine \$65, 256 11/1/07-6/30/08 \$8,157/mo Special Education; Behavior Intervention Consultant FUNDING: 01-65000-0-57700-31200-2917-043-1501 -100% Special Education [extension of dates from 11/1/07 Board Agenda]

Poretz, Doraine \$4,000 1/7/08-3/31/08 \$90/hr Grant Elementary; poetry classes for GATE students FUNDING: 01-71400-0-11100-10000-2917-003-1501 -100% Gifted/Talented Educ (GATE)

Turner, Meghan \$5,250 1/7/08-6/20/08 \$50/hr Educational Services; provide brass instruction for Title I schools FUNDING: 01-90830-0-17100-10000-2917-030-1501 SMMEF - Dream Winds

MOTION MADE BY: Ms. Pye SECONDED BY: Ms. Leon-Vazquez STUDENT ADVISORY VOTE: N/A AYES: All (7) NOES: None (0)

02/07/08

FROM: DIANNE TALARICO / TIMOTHY R. WALKER / WILBERT YOUNG

RE: CLASSIFIED PERSONNEL - MERIT

RECOMMENDATION NO. A.13

It is recommended that the following appointments for Classified Personnel (merit system) be approved and/or ratified. All personnel will be properly elected in accordance with District policies and salary schedules.

ELECTION

EFFECTIVE DATE

EFFECTIVE DATE

BOCHENSKY-FUTALA, ANNA ROGERS ELEMENTARY	ADMINISTRATIVE ASST 8 HRS/10 MO+10 DAYS/RANGE: 29 STEP: A	1/2/08
BOMMARITO, GIANA EDISON ELEMENTARY	INST ASST - BILINGUAL 3.5 HRS/SY/RANGE: 20 STEP: A	1/7/08
FRANCO, EREN GRANT ELEMENTARY	INST ASST - CLASSROOM 2 HRS/SY/RANGE: 18 STEP: A	1/16/08
HARRE, ALLISON CHILD DEVELOP SVCS	CHILDREN CENTER ASST 3.5 HRS/SY/RANGE: 18 STEP: A	1/10/08
MIYOUN, KIM MCKINLEY ELEMENTARY	ADMINISTRATIVE ASST 8 HRS/10 MO+10 DAYS/RANGE: 29 STEP: C	12/17/07
UPTON, CAREY BUSINESS SERVICES	DIR, THEATER OPERAT & FACIL PERMITS 8 HRS/12 MO/RANGE: 55 STEP: B	1/1/08

PROVISIONAL ASSIGNMENT

SCOTT, JAMES LARRY	DIR, FACILITIES AND MAINT	1/17/08-6/30/08
FACILITY MAINTENANCE	E	

TEMP/ADDITIONAL ASSIGNMENTS BLACK, JARRIN BARNUM HALL	ASSISTANT COACH	EFFECTIVE DATE 12/11/07-6/30/08
FUCHS, SYLVIA EDUCATIONAL SVCS	INST ASST - BILINGUAL	11/1/07-11/30/07
GARDEA-PEREZ, GUADALUPE EDUCATIONAL SVCS	TRANSLATOR	9/1/07-6/30/08
GILBERT, JANET EDUCATIONAL SVCS	SR OFFICE SPECIALIST	1/7/08-6/30/08
GUTIERREZ, ADRIANNA MCKINLEY ELEMENTARY	INST ASST - PHYSICAL ED	12/10/07
GUTIERREZ, YOLI FOOD SERVICES	TRANSLATOR	12/1/07-6/30/08
HENDLER, NANETTE MUIR ELEMENTARY	INST ASST - SPECIAL ED	12/19/07

LOWE, HEATHER EDUCATIONAL SVCS	ELEMENTARY LIBRARY COORD	12/8/07
NARAIN, CHANDRA EDUCATIONAL SVCS	ADMINISTRATIVE ASST	1/2/08-6/30/08
PART, BRIAN BARNUM HALL	ASSISTANT COACH	12/12/07-6/30/08
PERSINGER, LISA BUSINESS SERVICES	OFFICE SPECIALIST	1/10/08-1/11/08
PRIETO, BRANDI BARNUM HALL	ASSISTANT COACH	12/14/07-6/30/08
PROCTOR, SEAN BARNUM HALL	ASSISTANT COACH	12/17/07-6/30/08
SCOTT, CELESTE FRANKLIN ELEMENTARY	INST ASST - SPECIAL ED	1/14/08-6/22/08
SUASTE, EDUARDO BARNUM HALL	CUSTODIAN	12/14/07-6/30/08
SUBSTITUTES		EFFECTIVE DATE
BARKER, DARYL PERSONNEL COMMISSION	INST ASST - PHYSICAL ED	1/7/08-6/20/08
BOYD, DAMON PERSONNEL COMMISSION	INST ASST - PHYSICAL ED	1/9/08-6/20/08
COOPER, LOUIS OPERATIONS	CUSTODIAN	11/21/07-6/30/08
CRUSE, ANNE SPECIAL EDUCATION	INST ASST - SPECIAL ED	12/1/07-6/20/08
CURTIS, KATHLEEN PERSONNEL COMMISSION	INST ASST - PHYSICAL ED	1/7/08-6/20/08
ESCOBEDO, ELVIRA SPECIAL EDUCATION	INST ASST - SPECIAL ED	1/7/08-6/20/08
ESCOBAR, WENDY SPECIAL EDUCATION	INST ASST - SPECIAL ED	1/7/08-6/20/08
FLORES, ANA SANTA MONICA HS	OFFICE SPECIALIST	1/7/08-5/28/08
GILBREATH, LAWRENCE PERSONNEL COMMISSION	CAMPUS SECURITY OFFICER	1/8/08-6/25/08
GRAHAM, LYDIA PERSONNEL COMMISSION	OFFICE SPECIALIST	1/7/08-6/30/08
GRAHAM-HOWARD, KIMI PERSONNEL COMMISSION	OFFICE SPECIALIST	12/5/07-6/30/08
GRANIERI, BROOKE SPECIAL EDUCATION	INST ASST - SPECIAL ED	1/7/08-6/20/08

HATCHER, AARON OPERATIONS	CUSTODIAN	1/8/08-6/30/08
LEWIS, HASHIMU OPERATIONS	CUSTODIAN	10/7/07-6/30/08
MRAVIK, TANYA SPECIAL EDUCATION	INST ASST - SPECIAL ED	11/26/07-6/20/08
MUHAMMAD, WILLIAM PERSONNEL COMMISSION	CAMPUS SECURITY OFFICER	12/12/07-6/25/08
SADEGHPOUR, MOJDEH SPECIAL EDUCATION	INST ASST - SPECIAL ED	1/7/08-6/20/08
SMART, HOWARD BARNUM HALL	CAMPUS SECURITY OFFICER	12/11/07-6/30/08
SMITH, DYLAN PERSONNEL COMMISSION	INST ASST - PHYSICAL ED	1/10/08-6/20/08
ZIEMIALKOWSKI, LISA PERSONNEL COMMISSION	OFFICE SPECIALIST	1/14/08-6/30/08
INVOLUNTARY TRANSFER		EFFECTIVE DATE
LOYA, JESSICA LINCOLN MS/SP ED	INST ASST - SPECIAL ED 6 HRS/SY; ROGERS ELEMENTARY	1/14/08
MESROBIAN, KRIKOR MCKINLEY ELEMENTARY	INST ASST - SPECIAL ED 5 HRS/SY FR: 5 HRS/SY/ROOSEVELT ELEM	1/8/08
INCREASE IN ASSIGNMENT GOMEZ, TIFFANY CHILD DEVELOP SVCS	CHILDREN CENTER ASST 3.5 HRS/SY FR: 3 HRS/SY	EFFECTIVE DATE 1/17/08
LEAVE OF ABSENCE (PAID) CORIA-ALVAREZ, CONSUELO FOOD SERVICES	CAFETERIA WORKER I MEDICAL	EFFECTIVE DATE 1/7/08-6/20/08
DE ALMEIDA, SUZANNE LINCOLN MS	INST ASST - SPECIAL ED MEDICAL	1/7/08-1/26/08
KRPAN, VERITY PURCHASING	STOCK AND DELIVERY CLERK MEDICAL - CATASTROPHIC	1/16/08-2/7/08
LAMONEA, HANNA CABRILLO ELEMENTARY	INST ASST - CLASSROOM MEDICAL	12/20/07-1/28/08
MC CLELLAN, MARK CHILD DEVELOP SVCS	CHILDREN CENTER ASST MEDICAL	1/7/08-5/21/08
PADILLA, ELIZABETH CHILD DEVELOP SVCS	CHILDREN CENTER ASST MEDICAL	1/15/08-2/11/08

RAMIREZ, MARIA CAFETERIA WORKER I 1/10/08-2/10/08 FOOD SERVICES MEDICAL

Board of Education Meeting MINUTES: February 7, 2008

31

SWARTOUT, JANET PT DUME ELEMENTARY	SR OFFICE SPECIALIST MEDICAL	1/7/08-2/29/08
WOLD, JANICE SMASH	ADMINISTRATIVE ASST FMLA	1/7/08-1/25/08

STIPEND

HALPERN, SONJA MALIBU HIGH SCHOOL	COLLEGE/CAREER ADVISOR \$992 STIPEND SCHOLARSHIP ADVISOR	9/5/07-6/30/08
NAO, KIM SANTA MONICA HS	STUDENT OUTREACH SPECIALIST \$750 STIPEND	9/5/07-11/30/07
NAO, KIM SANTA MONICA HS	STUDENT OUTREACH SPECIALIST \$750 STIPEND	12/1/07-2/29/08

PROFESSIONAL GROWTH

DROZDOSKI, MANUELA CHILD DEVELOP SVCS	CHILDREN CENTER ASST	1/1/08
EHRLICH, KORY ROGERS ELEMENTARY	INST ASST - SPECIAL ED	1/1/08
GOODWIN, SHERI SANTA MONICA HS	SR ADMINISTRATIVE ASST	1/1/08

WORKING OUT OF CLASS

BERRIMAN, WALLY BUSINESS SVCS

COOPER, CAROL

HYATT, VIRGINIA PURCHASING

JOHNSTON, CINDY MCKINLEY ELEMENTARY

MOORE, SANDRA MUIR ELEMENTARY

PEREZ, SALOMEN GRANT ELEMENTARY

PADILLA, RAMIRO OPERATIONS

QUIROZ, TIMOTHY LINCOLN/FOOD SVCS

EXTENSION OF TERM

BARNARD, RUSSELL PERSONNEL COMMISSIONER 12/1/07-12/31/08 PERSONNEL COMMISSION [Extension until new Commissioner is appointed]

Board of Education Meeting MINUTES: February 7, 2008

EFFECTIVE DATE

EFFECTIVE DATE

EFFECTIVE DATE

DIR, FACI	LITY IMP	R PROJEC	ΓS	1/16/08-5/27/08
FR: DIR,	FACILITI	ES MGMT		
INST ASST	- INTEN	SV BEHAV	INTER	10/15/07-6/20/08

GRANT ELEMENTARY FR: INST ASST - SPECIAL ED

DIR, PURCHASING & WAREHOUSE (BB)12/12/07-4/25/08 FR: DIR, PURCH & WAREHOUSE

ADMINISTRATIVE ASST 9/17/07-1/18/08 FR: SR OFFICE SPECIALIST

CAFETERIA WORKER II 11/26/07-3/28/08 FR: CAFETERIA WORKER I

INST ASST - INTENSV BEHAV INTER 10/15/07-6/20/08 FR: INST ASST - SPECIAL ED

EQUIPMENT OPERATOR 12/1/07-3/6/08 FR: GARDENER

SITE COORDINATOR FR: CAFETERIA WORKER II

EFFECTIVE DATE

1/7/08-4/30/08

32

ABOLISHMENT OF POSITION

THOMAS, SHEMIA

SPECIAL EDUCATION

ABOLISHMENT OF POSITION	ASST DIR, FACILITIES MAINT 8 HRS/12 MO; FACILITIES	EFFECTIVE DATE 12/10/07
	INST ASST - CLASSROOM 3 HRS/SY; MUIR ELEMENTARY	2/8/08
RESIGNATION APONTE, DANIEL PINE STREET	INST ASST - SPECIAL ED	EFFECTIVE DATE 1/14/08
DAOF, FRANCES MCKINLEY ELEMENTARY	INST ASST - SPECIAL ED	1/31/08
GARCIA, MIRIAM SPECIAL EDUATION	INST ASST - INTEN BEHAV INTERV	1/7/08
KRUMPAK, REMY GRANT ELEMENTARY	INST ASST - SPECIAL ED	1/21/08
POLLON, JACOB MALIBU HIGH SCHOOL	CAMPUS SECURITY OFFICER	12/17/07
REYES, JASON LINCOLN MIDDLE SCHOOL	INST ASST - SPECIAL ED	1/14/08

INST ASST - SPECIAL ED

MOTION MADE BY: Ms. Pye SECONDED BY: Ms. Leon-Vazquez STUDENT ADVISORY VOTE: N/A AYES: All (7) NOES: None (0)

12/11/07

02/07/08

FROM: DIANNE TALARICO / TIMOTHY R. WALKER / WILBERT YOUNG

RE: CLASSIFIED PERSONNEL - NON-MERIT

RECOMMENDATION NO. A.14

It is recommended that the following be approved and/or ratified for Classified Personnel (Non-Merit). All personnel assigned will be properly elected on a temporary basis to be used as needed in accordance with District policies and salary schedules.

CHILD CARE ASSISTANT

ISLAS, GLORIA	CHILD DEVELOP SVCS	9/4/07-12/31/08
COACHING ASSISTANT ISLAS, DANIEL	SANTA MONICA HS	11/1/07-2/29/08
NOON SUPERVISION CROSS, STERESHA GARCIA, ALEJANDRO IBARRA, ALEXANDRIA RAMIREZ, ANDREA	MCKINLEY ELEMENTARY FRANKLIN ELEMENTARY MCKINLEY ELEMENTARY FRANKLIN ELEMENTARY	12/10/07-6/20/08 1/10/08-6/20/08 12/10/07-6/20/08 1/7/08-6/20/08

STUDENT WORKER - WORKABILITY

HARO, FI	RANK	SANTA	MONICA	HS	1/9/08-6/3/08
DAVIDSO	N, RANDALL	SANTA	MONICA	HS	12/4/07-6/30/09

MOTION MADE BY: Ms. Pye SECONDED BY: Ms. Leon-Vazquez STUDENT ADVISORY VOTE: N/A AYES: All (7) NOES: None (0)

ACTION/CONSENT

02/07/08

FROM: DIANNE TALARICO / TIMOTHY R. WALKER / LAUREL SCHMIDT

RE: EXPULSION OF STUDENT (B/D 07/01/90)

RECOMMENDATION NO. A.15

It is recommended that the Board of Education expel student $(B/D \ 07/01/90)$.

COMMENT: The Principal of Malibu High School recommended the expulsion based on the student's violations of Education Code Sections 48915(c)(3):

"Unlawfully selling a controlled substance." Education Code 48915(c)(3)

***** ***** ***** ***** ***** During closed session, the following amendment was made:

The student will meet with the Director of Pupil Services and demonstrate that s/he has developed the appropriate attitude and behavior consistent with being student of SMMUSD.

MOTION MADE BY: Ms. Pye SECONDED BY: Ms. Leon-Vazquez STUDENT ADVISORY VOTE: N/A AYES: All (7) NOES: None (0)

MAJOR ITEMS

FROM: DIANNE TALARICO / TIMOTHY R. WALKER / MICHAEL D. MATTHEWS

RE: APPROVAL OF 2008-2009 AND 2009-2010 CALENDARS

RECOMMENDATION NO. A.16

It is recommended that the Board of Education approve the school calendars for the 2008-2009 and 2009-2010 school years.

COMMENT: The school calendar is a negotiated item between the Board of Education and the Santa Monica-Malibu Classroom Teachers' Association (SMMCTA) as per Article VI.A.4 of the current agreement.

**** ***** ***** ***** *****

Dr. Matthews thanked SMMCTA for holding an emergency meeting to discuss the proposed changes in the 2008-09 calendar. The change involved moving the first day of the 2008-09 school year to September 2, 2008 (was originally scheduled for September 3, 2008).

The Board members asked when summer school starts. Dr Michaels explained that Education Services was currently developing that calendar, but that, traditionally, summer school starts the week immediately following the last day of school.

MOTION MADE BY: Dr. Wisnicki SECONDED BY: Mr. Snell STUDENT ADVISORY VOTE: N/A AYES: All (7) NOES: None (0)

SANTA MONICA-MALIBU UNIFIED SCHOOL DISTRICT

2008-2009 District Calendar

Adopted by the Board of Education On: TBD

PROPOSED

NOTE: Certificated Personnel report on THURS DAY, AUGUST 28, 2008 (See Below)

			FIRST WEEK S													Elem. Days	Sec. Days	# Contract	# Legal		# Recess		Days of Teacher					
School				1 1			I					1		1				I	1		Taught	Taught	Days	Holidays	Holidays	Days	Dev Days	Services
Month	Mon.	Tues.	Wed.	Thurs. Aug	Fri.	Mon. Sep	Tues.	Wed.	I nurs.	Fri.	Mon.	Tues.	Wed.	Thurs.	Fri.	Mon.	Tues.	Wed.	Thurs.	Fri.								
1st				28	29	1	2	3	4	5	8	9	10	11	12	15	16	17	18	19	14	14	1	1	0	0	1	16
2nd	22	23	24	25	26	29	30	Oct 1	2	3	6	7	8	9	10	13	14	15	16	17	18	18	0	0	2	0	0	18
3rd	20	21	22	23	24	27	28	29	30	31	Nov 3	4	5	6	7	10	11	12	13	14	19	19	0	1	0	0	0	19
4th	17	18	+ 19	20	21	24	25	26	27	28	Dec 1	2	3	4	5	8	9	10	11	12	17	18	Elem 1	1	1	0	0	18
5th	15	16	17	18	19	22	23	24	25	26	29	30	31	Jan 1	2	5	6	7	8	9	10	10	0	2	2	6	0	10
6th	12	13	14	15	16	19	20	21	22	23	+ 26	27	28	29	30	Feb 2	3	4	5	6	19	18	Sec 1	1	0	0	0	19
7th	9	10	11	12	13	16	17	18	19	20	23	24	25	26	27	Mar 2	3	4	5	6	19	19	0	1	0	0	0	19
8th	9	10	11	12	13	16	17	18	19	20	23	24	25	26	27	30	31	Apr 1	2	3	20	20	0	0	0	0	0	20
9th	6	7	8	9	10	13	14	15	16	17	20	21	22	23	24	27	28	29	30	May 1	10	10	0	0	2	8	0	10
10th	4	5	6	7	8	11	12	13	14	15	18	19	20	21	22	25	26	27	28	29	19	19	0	1	0	0	0	19
11th	June 1	2	3	4	5	8	9	10	11	12	15	16	17	18	19						15	15	0	0	0	0	0	15
LEGAL HOLIDAY LOCAL HOLIDAY (Classes/Offices Closed)										180	180	2	8	7	14	1	183											

District-wide Staff Development Day	Thur., August 28, 2008
Teacher Contract Day (No ADA)+	Fri., August 29, 2008
Labor Day	Mon., September 1, 2008
1st Semester Begins	Tues., September 2, 2008
School Opens (Students Arrive)	Tues., September 2, 2008
Local Holiday	Tues., September 30, 2008
Admissions Day (Observed)	Thurs., October 9, 2008
Veteran's Day	Tues., November 11, 2008
Contract Day (Elementary)+	Wed., November 19, 2008
Thanksgiving Holiday	Thurs., November 27, 2008 to
	Fri., November 28, 2008
Winter Recess (Legal/Local Holidays).	Mon., December 22, 2008 to
	Fri., January 2, 2009
Martin Luther King, Jr's Birthday	Mon., January 19, 2009

1st Semester Ends	Fri., January 23, 2009
Contract Day (Secondary)+	. Mon., January 26, 2009
2nd Semester Begins	Tues., January 27, 2009
Washington's Birthday	Mon., February 16, 2009
Spring Break/Local Holidays	Mon., April 6, 2009 to
	Fri., April 17, 2009
Lincoln's Birthday (Observed)	Mon., April 13, 2009
Memorial Day	Mon., May 25, 2009
2nd Semester Ends	Fri., June 19, 2009
School Closes	Fri., June 19, 2009
STAFF DEVELOPMENT DAYS (Day 1: Thursday, August 28, 20	
,	

Day 2: To Be Arranged by Sites	(Site Day)
--------------------------------	------------

ay 3:	To Be Arranged by Sites	(Site Day)
-------	-------------------------	------------

PUPIL FREE DAYS +									
8/29/08	All Students								
11/19/08	Elementary Students Only								
1/26/09	Secondary Students Only								

Semester 1	=	**	88	Days	
Semester 2	=	**	92	Days	

1/29/08

SANTA MONICA-MALIBU UNIFIED SCHOOL DISTRICT

2009-2010 District Calendar

PROPOSED

Adopted by the Board of Education On: TBD

NOTE: Certificated Personnel report on FRIDAY, SEPTEMBER 4, 2009 (See Below)

												Elem.	Sec.	#					Days of									
School		FIF	RST WE	EK			SEC	OND W	'EEK		THIRD WEEK				FOURTH WEEK					Days Taught	Days Taught	Contract Davs	t # Legal Holidays		# Recess Days			
Month	Mon.	Tues.	Wed.	Thurs.	Fri.	Mon.	Tues.	Wed.	Thurs.	Fri.	Mon.	Tues.	Wed.	Thurs.	Fri.	Mon.	Tues.	Wed.	Thurs.	Fri.			,-					
					Sept		+																					
1st				Oct	4	7	8	9	10	11	14	15	16	17	18	21	22	23	24	25	13	13	1	1	0	0	1	15
2nd	28	29	30	1	2	5	6	7	8	9	12	13	14	15	16	19	20	21	22	23	19	19	0	0	1	0	0	19
						Nov												+					Elem					
3rd	26	27	28	29	30	2	3	4	5	6	9	10	11	12	13	16	17	18	19	20	18	19	1	1	0	0	0	20
							Dec				_																	
4th	23	24	25	26	27	30	1	2	3	4 Jan	7	8	9	10	11	14	15	16	17	18	18	18	0	1	1	0	0	18
5th	21	22	23	24	25	28	29	30	31	1	4	5	6	7	8	11	12	13	14	15	10	10	0	2	2	6	0	10
											+	Feb											Sec					
6th	18	19	20	21	22	25	26	27	28	29	1	2	3	4	5	8	9	10	11	12	19	18	1	1	0	0	0	18
7th	15	16	17	18	19	22	23	24	25	26	Mar 1	2	3	4	5	8	9	10	11	12	19	19	0	1	0	0	0	19
														Apr		_		-							-		-	
8th	15	16	17	18	19	22	23	24	25	26	29	30	31	1	2	5	6	7	8	9	10	10	0	0	2	8	0	10
9th	12	13	14	15	16	19	20	21	22	23	26	27	28	29	30	May 3	4	5	6	7	20	20	0	0	0	0	0	20
our		10		10	10	10	20			20	20	21	20	20	00	Ŭ	June	•	•		20	20	Ŭ	Ŭ	Ŭ	Ŭ	Ŭ	
10th	10	11	12	13	14	17	18	19	20	21	24	25	26	27	28	31	1	2	3	4	19	19	0	1	0	0	0	19
11th	7	8	9	10	11	14	15	16	17	18	21	22	23	24	25						15	15	0	0	0	0	0	15
										180	180	2	8	6	14	1	183											

District-wide Staff Development Day	Fri., September 4, 2009
Labor Day	Mon., September 7, 2009
Teacher Contract Day (No ADA)+	Tues., September 8, 2009
1st Semester Begins	Wed., September 9, 2009
School Opens (Students Arrive)	Wed., September 9, 2009
Admissions Day (Observed)	Mon., September 28, 2009
Veteran's Day	Wed., November 11, 2009
Contract Day (Elementary)+	Wed., November 18, 2009
Thanksgiving Holiday	Thurs., November 26, 2009 to
	Fri., November 27, 2009
Winter Recess (Legal/Local Holidays).	Mon., December 21, 2009 to
	Fri., January 1, 2010
Martin Luther King, Jr's Birthday	Mon., January 18, 2010
1st Semester Ends	Fri., January 29, 2010

Contract Day (Secondary)+Mon., February 1, 2010
2nd Semester Begins Tues., February 2, 2010
Washington's Birthday Mon., February 15, 2010
Spring Break/Local Holidays Mon., March 29, 2010 to
Fri., April 9, 2010
Lincoln's Birthday (observed) Mon., April 5, 2010
Memorial Day Mon., May 31, 2010
2nd Semester Ends Fri., June 25, 2010
School Closes Fri., June 25, 2010
STAFF DEVELOPMENT DAYS (Certificated Personnel)
Day 1: Friday, September 4, 2009 (District Day)
Day 2: To Be Arranged by Sites (Site Day)

Day 3: To Be Arranged by Sites (Site Day)

PUPIL FREE DAYS +							
9/8/09	All Students						
11/18/09	Elementary Students Only						
2/1/10	Secondary Students Only						

Semester 1 = ** 88 Days	
Semester 2 = ** 92 Days	

02/07/08

FROM: DIANNE TALARICO / JANECE L. MAEZ / VIRGINIA I. HYATT

RE: INCREASE SCOPE OF WORK - R.L.BINDER ARCHITECTURE & PLANNING FOR SITING STUDY - SANTA MONICA HIGH SCHOOL -MEASURE "BB" BOND PROGRAM - CHANGE ORDER #2

RECOMMENDATION NO. A.17

It is recommended that the Board of Education award an increased scope of work to R.L. Binder Architecture & Planning for work involved with creating a Sitting Study for Santa Monica High School in an amount of \$130,000.

Funding InformationBudgeted:YesFund:21Source:Building FundAccount Number:21-00000-0-00000-82000-5802-050-1500Description:Consultant Services

COMMENTS: Due to the complexity of Santa Monica High School program, and the additional allocation of funding to the site, it has been determined that in order to proceed with the design at Santa Monica High School, a study of the entire campus would be prudent. The proposed scope of the Siting Study for Samohi would include 3 alternate siting studies, which would determine various building locations throughout the campus.

History

At the time the original agreement for the Measure "BB" project at Santa Monica High School was negotiated, the scope of potential future site planning options related to joint use studies with the City of Santa Monica was not adequately developed to reach a definitive lump sum agreement for programming and schematic design. The scope of services was based on the Measure "BB" project description and the Board of Education direction provided at the meeting on October 18, 2007.

In a series of discussions amongst the City of Santa Monica staff and district staff, the city has committed to proceeding with the selection of a separate consultant to support exploration of joint use opportunities as related to the Civic Auditorium Campus and the Santa Monica High School campus on either side of 4th street. The consultant for the city will develop the conceptual land use and site studies of the Civic Center site, taking into account potential joint use opportunities, especially cultural and recreational.

R.L. Binder was requested to prepare a proposal for development of siting studies of the Santa Monica High School campus that would explore and illustrate siting of new functions on the campus, which may include a soccer field, football field with full CIF track, stadium, and structured parking - alternatives with scopes and budgets beyond the scope of the base agreement and Measure "BB" project base scope of work.

Three siting studies will be performed: low, moderate, and high impact. The studies will show progressively more complex and expanded scopes of work with corresponding conceptual costs starting with the most restrictive constraints (500 ft. set back from edge of nearest traffic lane, I-10, historic building restrictions) and ending with the most extensive (replacement of Technology, Science, Language, Administration Cafeteria, Music, Gym, and Natatorium buildings).

In addition, the siting studies will be performed in coordination with the consultant selected by the City of Santa Monica, with input on potential Joint Use functions and include two community workshops in partnership with the city team.

During its 1/17/08 meeting, the Board of Education approved \$50,000 of the \$180,000 siting study proposal (Change Order #1) to begin this work.

Initial Contract Price (Schematic Design)	\$340 , 000
Master Plan Change Order #1	\$ 50,000
Master Plan Change Order #2	\$130 , 000
Total Contract Price	\$520 , 000

***** ***** ***** *****

Board Member Wisnicki thanked staff for putting together the requested information regarding this scope of work. She also emphasized the need to keep track of expenses that are outside the originally budgeted amount.

The Superintendent said that a workshop would be scheduled to update the board regarding joint use opportunities in both communities.

MOTION MADE BY: Ms. Leon-Vazquez SECONDED BY: Dr. Escarce STUDENT ADVISORY VOTE: N/A AYES: All (7) NOES: None (0)

- FROM: DIANNE TALARICO / TIMOTHY R. WALKER / MICHAEL D. MATTHEWS
- RE: REVISE POLICY 4157 EMPLOYEE SAFETY NEW POLICY 4157.1 - WORK-RELATED INJURIES

RECOMMENDATION NO. A.18

It is recommended that the Board of Education adopt Revised Board Policy 4157 - Employee Safety, and New Board Policy 4157.1 - Work-Related Injuries, as recommended by CSBA.

COMMENT: This item was brought to the board as Discussion Item No. D.01 on January 17, 2008.

Attachment:

Board Policy 4157 - Employee Safety Board Policy 4157.1 - Work-Related Injuries

MOTION MADE BY: Mr. Snell SECONDED BY: Mr. Mechur STUDENT ADVISORY VOTE: N/A AYES: All (7) NOES: None (0)

THIS IS A REVISED POLICY

New text in <u>underline</u> Deleted text in strikeout

NUMBER	ARTICLE	TITLE	
4157	Personnel	Employee Safety	
SUBTOPIC	POLICY	REGULATION	EXHIBIT
Employee Safety	Х		

DETAIL

The Board of Education believes that safety is every employee's responsibility. The Board expects all employees to use safe work practices and to report and correct any unsafe conditions which may occur. Supervisors shall constantly promote safety and correct any unsafe work practice through education, training and enforcement.

No employees shall be required to work under unsafe or hazardous conditions or to perform tasks which endanger their health, safety, or well-being. The supervisor and co-workers will be sensitive and receptive to the opinion of the employee who expresses concern regarding a directive to perform a task which the employee considers unsafe, and to the employee who feels that the unsafe task is a result of the employee working out of class. Board of Education Policy 4604 - Complaints Concerning School Personnel is applicable for situations where a difference of opinion regarding a safety issue is not resolved. According to Labor Code 6310, retaliation for filing a complaint is prohibited. (BP 1312.1 - Complaints Concerning District Employees)

Working conditions and equipment shall be maintained in compliance with standards prescribed by federal, state, and local laws and regulations.

The Superintendent or designee shall establish, <u>implement and</u> <u>maintain</u> a <u>written</u> injury <u>and illness</u> prevention program, <u>in</u> <u>accordance with law</u>. The program shall include training in safe and healthy work practices for all employees. (Labor Code 6401.7)

The Board shall ensure that the Superintendent or designee provides eye protective devices as specified in law and administrative regulation. (CCR, Title 8, 3382)

REFERENCE

Legal Reference: EDUCATION CODE 32000-32052 Safety: public and private institutions 32066 Safety: public and private institutions

32200-32224 Safety: public institutions LABOR CODE 6305 Occupational safety and health standards; special order 6310 Retaliation for filing complaint prohibited 6410 7 Injury prevention programs 6400-6413.5 Responsibilities and duties of employers and employees CODE OF REGULATIONS, TITLE 8 3203 Injury and illness prevention program 5095-5100 Control of noise exposure CODE OF FEDERAL REGULATIONS, TITLE 29 1910.95 Noise standards

MANAGEMENT RESOURCES:

CAL/OSHA PUBLICATIONS Guide to Developing your Workplace Injury and Illness Prevention Program, revised April 1998 DHHS PUBLICATIONS Preventing Occupational Hearing Loss - A Practical Guide, June 1996, Department of Health and Human Services (National Institute for Occupational Safety and Health) WEB SITES OSHA: <u>http://www.osha.gov</u> Cal/OSHA: <u>http://www.dir.ca.gov/occupational safety.html</u> Centers for Disease Control and Prevention: <u>http://www.cdc.gov/niosh</u> National Hearing Conservation Association: <u>http://www.hearingconservation.org</u>

ADOPTED			REVISED	CSBA DATE	
January	28,	1991	XXXXX		7/99

NUMBER	ARTICLE	TITLE	
4157.1	Personnel	Work-Related	
		Injuries	
SUBTOPIC	POLICY	REGULATION	EXHIBIT
Work-Related	X		
Injuries			

DETAIL

The Board of Education desires to provide its employees with workers' compensation insurance and benefits in accordance with law. The Superintendent or designee shall develop an efficient claims handling process in order to reduce costs and facilitate employee recovery.

An employee shall report any work-related injury or illness to his/her supervisor as soon as practical. Upon learning of an injury, a supervisor shall promptly report the incident to the Superintendent or designee and the insurance carrier as appropriate.

The Superintendent or designee shall ensure that every new employee is notified of his/her right to receive workers' compensation if injured at work and that injured employees are given notice in accordance with law.

The Superintendent or designee shall ensure that notifications regarding workers' compensation are posted in accordance with law.

REFERENCE

EDUCATION CODE 44984 Industrial accident and illness leaves, certificated employees 45192 Industrial accident and illness leaves, classified employees LABOR CODE 3200-4855 Workers' compensation, especially: 3550-3553 Employee notice 3600-3605 Conditions of liability 3760 Report of injury to insurer 4600 Provision of medical and hospital treatment by employer 4906 Disclosures and statements 6409.1 Reports

MANAGEMENT RESOURCES:

<u>WEB SITES</u> California Department of Industrial Relations: <u>http://www.dir.ca.gov</u>

ADOPTED	REVISED	CSBA DATE
XXXXXXX		7/02

FROM: DIANNE TALARICO / JANECE L. MAEZ / VIRGINIA I. HYATT

RE: INTERIM ARCHITECTURAL CONTRACT FOR MEASURE "BB" FACILITIES DESIGN - HARLEY ELLIS DEVEREAUX - OLYMPIC CONTINUATION HIGH SCHOOL AND WASHINGTON WEST

RECOMMENDATION NO. A.19

It is recommended that the Board of Education award an interim contract agreement to Harley Ellis Devereaux (HED) to provide architectural design services in conjunction with the Measure "BB" construction program, in an amount of \$50,000 to complete the programming of schematic design.

Funding InformationBudgeted:YesFund:21Source:Building FundAccount Number:21-00000-0-00000-82000-5802-050-1500Description:Consultant Services

COMMENTS: Due to the complexity of Architectural service contracts, district staff plans to use interim agreements to cover costs of services through February 2008 in order for the projects to proceed on schedule.

During its meeting of October 10, 2007, the Board of Education approved \$6 million dollars for site work at both Washington West/East and Olympic Continuation High Schools. The scope of the work follows:

Olympic High School

- 1. Reconfigure kitchen area into new Art/Photo Lab with kiln.
- 2. Reconfigure existing Room 4 into new library.
- 3. Demolish 6 unused relocatables.
- 4. Provide mobile science lab (district provided specification).
- 5. Reconfigure existing Room 11 into woodshop with outdoor work area.
- 6. Perimeter security, including visual barrier along Lincoln (fencing, landscaping).
- 7. Install new security systems campus-wide, including:
 - a. Public address, clocks, bell system (Simplex per district standard)
 - b. Phone system (technology budget)
 - c. Visual silent alarm system coordinate with City police

d. Automatic lockdown at doors- coordinate with City police

- e. Security cameras in hallways
- Reconfigure Room 7 (currently Adult Education) into IEP meeting room.

- 9. Reconfigure Room 8 (currently Adult Education) into main administrative office.
- 10. Reconfigure Rooms 13 and 14 (currently Adult Education) into general Classrooms.
- 11. Provide ISP breakout room.
- 12. Provide outdoor eating area with food service area.
- Classroom technology Smartboards or document cameras/smart tablets.
- 14. Upgrade fire and life safety, fire alarms as required.
- 15. Upgrade technology infrastructure campus-wide.
- 16. Assume Adult Education programs removed from site by 07/08.

\$2 million

Washington East

- Reconfigure two classrooms along 4th street into office space for CDS (St. Joseph Early Learning Center rental area).
- 2. Incorporate existing 4th Street entrance to offices.
- 3. Coordination with Coastal Commission for permit exemption.
- 4. Phone system (linking East and West sites) (technology budget).

Washington West

- 1. Reconfigure rooms 3 and 4 into preschool classrooms.
- 2. Coastal Commission compliance.
- 3. Coordination with Coastal Commission for permit exemption.
- 4. Phone system (linking East and West sites) (technology budget).

\$500,000

**** **** **** ***** *****

Superintendent Talarico assured the board that the Olympic project list was the result of several conversations with the Olympic site, including Principal Gates.

Board Members Mechur and Escarce supported approving the item in order to stay on construction schedule. Mr. Mechur commended Principal Gates for helping to identify \$2 million worth of projects that will address the immediate needs of Olympic students. Board Members de la Torre, Leon-Vazquez, and Wisnicki suggested postponing the item. Dr. Wisnicki wanted to see how the \$2 million corresponded with the original \$6 million earmarked for Olympic. Ms. Leon-Vazquez expressed her concern for any programmatic implications at Olympic.

Board members agreed to postpone the item until the next meeting.

MOTION MADE BY: SECONDED BY: STUDENT ADVISORY VOTE: AYES: NOES:

FROM: DIANNE TALARICO / CHIUNG-SALLY CHOU

RE: REVISE POLICY 1312.3 - UNIFORM COMPLAINT PROCEDURE

RECOMMENDATION NO. A.20

It is recommended that the Board of Education revise Board Policy 1312.3 - Uniform Complaint Procedures. Although the board approved this policy on November 15, 2007, the Categorical Program Monitoring team has requested a simple change in language. This change does not affect the content or purpose of the policy.

Attachment: Board Policy 1312.3 - Uniform Complaint Procedures

MOTION MADE BY: Dr. Escarce SECONDED BY: Mr. Mechur STUDENT ADVISORY VOTE: N/A AYES: All (7) NOES: None (0)

New text in <u>underline</u> Deleted text in strikeout

NUMBER ARTICLE

1312.3 Community Relations

<u>TITLE</u> Uniform Complaint Procedures

SUBTOPICPOLICYREGULATIONEXHIBITCommunity RelationsX

DETAILS

The Governing Board recognizes that the district is primarily responsible for complying with applicable state and federal laws and regulations governing educational programs. The district shall investigate complaints alleging failure to comply with applicable state and federal laws and regulations such laws and/or alleging discrimination and shall seek to resolve those complaints in accordance with the procedures set out in Sections 4600-4687 of the Title 5 Regulations and in accordance with the policies and procedures of the governing board district's uniform complaint procedures. (5 CCR 4620)

The district shall follow uniform complaint procedures when addressing complaints alleging unlawful discrimination against any protected group as identified under Education Code 200 and 220 and Government Code 11135, including actual or perceived sex, sexual orientation, gender, ethnic group identification, race, ancestry, national origin, religion, color, or mental or physical disability, or age, or on the basis of a person's association with a person or group with one or more of these actual or perceived characteristics in any district program or activity that receives or benefits from state financial assistance. (5 CCR 4610) (AR 1312.3)

Uniform complaint procedures shall also be used when addressing complaints alleging failure to comply with state and/or federal laws in adult education programs, consolidated categorical aid programs, migrant education, career technical and technical education and career technical and technical training programs, child care and development programs, nutrition services, and special education programs. (5 CCR 4610) (AR1312.3)

Complaints related to sufficiency of textbooks or instructional materials, emergency or urgent facilities conditions that pose a threat to the health or safety of students or staff, and teacher vacancies and misassignments shall be investigated pursuant to the district's Williams uniform complaint procedure (AR 1312.4).

Complaints related to post-grade twelve intensive services and instruction (AB 347) for students who have not passed CAHSEE in

one or both subjects shall be investigated pursuant to the district's uniform complaint procedure.

The Board encourages the early, informal resolution of complaints at the site level whenever possible.

The Board acknowledges and respects every individual's right to privacy. Discrimination complaints shall be investigated in a manner that protects the confidentiality of the parties and the integrity of the process. This may include keeping the identity of the complainant confidential, as appropriate and except to the extent necessary to carry out the investigation or proceedings, as determined by the Superintendent or designee, on a case-by-case basis.

The Board prohibits any form of retaliation against any complainant in the complaint process, including but not limited to a complainant's filing of a complaint or the reporting of instances of discrimination. Such participation shall not in any way affect the status, grades, or work assignments of the complainant.

The Board recognizes that a neutral mediator can often suggest a compromise that is agreeable to all parties in a dispute. In accordance with uniform complaint procedures, whenever all parties to a complaint agree to try resolving their problem through mediation, the Superintendent or designee shall initiate that process. The Superintendent or designee shall ensure that the results are consistent with state and federal laws and regulations. The Deputy Superintendent shall be designated as the responsible staff position for receiving complaints with regards to AR 1312.3 and AR 1312.4.

REFERENCE

Legal Reference:

EDUCATION CODE 200-262.4 Prohibition of discrimination 8200-8498 Child care and development programs 8500-8538 Adult basic education 18100-18203 School libraries 32289 School safety plan, uniform complaint procedure 35186 Williams uniform complaint procedure 41500-41513 Categorical education block grants 48985 Notices in language other than English 49060-49079 Student records 49490-49590 Child nutrition programs 52160-52178 Bilingual education programs 52300-52499.6 Career-technical education 52500-52616.24 Adult schools 52800-52870 School-based coordinated programs 54000-54028 Economic impact aid programs 54100-54145 Miller-Unruh Basic Reading Act 54400-54425 Compensatory education programs 54440-54445 Migrant education

56000-56885 Special education programs 59000-59300 Special schools and centers 64000-64001 Consolidated application process CODE OF REGULATIONS, TITLE 5 3080 Application of section 4600-4687 Uniform complaint procedures 4900-4965 Nondiscrimination in elementary and secondary education programs PENAL CODE 422.6 Interference with constitutional right or privilege UNITED STATES CODE, TITLE 20 6301-6577 Title I basic programs 6601-6777 Title II preparing and recruiting high quality teachers and principals 6801-6871 Title III language instruction for limited English proficient and immigrant students 7101-7184 Safe and Drug-Free Schools and Communities Act 7201-7283g Title V promoting informed parental choice and innovative programs 7301-7372 Title V rural and low-income school programs

MANAGEMENT RESOURCES:

WEB SITES CSBA: http://www.csba.org California Department of Education: http://www.cde.ca.gov U.S. Department of Education, Office for Civil Rights: http://www.ed.gov/offices/OCR

ADOPTED

REVISED CSBA DATE June 3, 2004 November 15, 2008 January 2006

DISTRICT GOAL

Quality Education for All

DISCUSSION ITEMS

DISCUSSION 02/07/08 7:00pm

FROM: DIANNE TALARICO / MICHAEL D. MATTHEWS

RE: ENROLLMENT PROJECTIONS REPORT FROM DECISIONINSITE

DISCUSSION ITEM NO. D.01

The Board of Education authorized a detailed study of enrollment projections by DecisionInsite, a private company specializing in this area. The board will hear a presentation on the enrollment projections, which are based not only on enrollment in prior years, but on outside factors related to census data.

Staff will be using this data for staffing allocations in the 2008-09 school year. The board has asked for the long range data not only to make accurate staffing projections, but also to examine the projects included in the Measure "BB" facilities program. The study includes a "conservative" projection and a "moderate" projection. Staff recommends using the conservative projection for staffing allocations, and the moderate projection for the planning of construction. Staff is in the process of sharing the enrollment projections with schools, and making initial recommendations for staffing in 2008-09.

A Final Report, written by the DecisionInsite company, is available in the Superintendent's Office. District staff and representatives from DecisionInsite will be available for questions and discussion at the meeting.

* * * * * ***** ***** ***** * * * * * ***** Mr. Mike Regele from DecisionInsight explained that the conservative projections allow previous years' trends to continue status quo, while the moderate projections assume the district might take actions to stabilize the decline. Dr. Escarce asked if new construction in Santa Monica had been taken into account. Dr. Matthews replied that the City of Santa Monica did not confirm a large number of residences being built. Mr. Mechur said that many of the new residences being built would not affect enrollment. Ms. Leon-Vazquez added that many residences being built are to reduce overcrowded living spaces where perhaps multiple families are already currently living.

Mr. Regele clarified for Dr. Wisnicki that the moderate projection would capture the district's modifications to the interdistrict permit policy more than the conservative projection. He also clarified that the schools listed on page 4-11 are the ones projected to see the most radical change in enrollment.

The Superintendent stated that these projections will impact the Measure "BB" projects at the elementary level more than secondary.

(The presentation and reports are under Attachments at the end of the minutes.)

FROM: DIANNE TALARICO / TIMOTHY R. WALKER / LAUREL SCHMIDT

RE: ANNUAL REVIEW OF INTERDISTRICT PERMIT POLICY

DISCUSSION ITEM NO. D.01a

It is recommended that the Board of Education review Board Policy 5117 - Interdistrict Attendance and adopt the following changes as identified throughout the current version of this policy. Major recommended changes to this policy include:

- <u>In Section E.</u> Extend the moratorium on the receipt of all new interdistrict permits for schools in the City of Santa Monica. This moratorium shall continue through the 2008-2009 school year.
- 2) <u>In Section E.</u> Lift the moratorium on the receipt of new interdistrict attendance permits for the City of Malibu. Requests for new interdistrict permits will be accepted for all schools in the City of Malibu. New interdistrict permits will be granted per the language of Section D.
- 3) In Section F.(2) In reference to permits for children of district employees, replace the word "guarantee" with language that is more in alignment with Section D.
- 4) <u>Throughout the policy</u> amend the phrase "If space and budget permit" to read "If space, staffing, and budget permit".

Background:

Students attending SMMUSD on interdistrict permits must reapply annually. Parents/guardians must contact their district of residence to receive approval for their students to receive services outside of their district of residence. Proof of renewal must be provided to the Santa Monica Malibu School District to be considered for continued enrollment. In addition, parents/guardians must complete the SMMUSD Interdistrict Permit Request Form and be authorized to enroll.

An interdistrict permit may be denied or revoked in accordance with Board Policy 5117 for the following reasons:

- 1. Excessive tardiness or absence.
- 2. Failure to uphold appropriate behavior standards.
- 3. Failure to make appropriate academic effort.
- 4. If the conditions under which student received a permit have changed.

All interdistrict permit holders will receive letters in April 2008 regarding the process for renewing permits for the 2008-2009 school year.

Attachment: Board Policy 5117 - Interdistrict Attendance

**** ***** ***** ***** *****

Public Comments:

• Paul Silvern, a member of the community, addressed the board regarding the fiscal effects of altering this policy.

The board members supported lifting the moratorium on interdistrict permits for the Malibu schools, and to show preference to children of parents who work within the Malibu boundaries.

In order to stabilize declining enrollment, Dr. Escarce suggested that because the number of students appears to decline by approximately 200 each year, the moratorium for interdistict permits could be lifted for the 08-09 year to allow up to 200 students to enter the district (combination of Malibu and Santa Monica schools, but only K-8 in Santa Monica).

Ms. Pye cautioned that action taken at the elementary level would affect numbers in the high school later on. She also suggested surveying parents to find out why parents choose to leave their neighborhood school. She requested to see the permit/application system for Edison Language Academy and SMASH, which utilize a separate process.

Mr. Snell suggested drawing a larger number of students entering Kindergarten from those who attended preschool in the district to help with declining enrollment.

Mr. Mechur asked if the district could move the intra- and interdistrict permit process to earlier in the year so that families have a better chance of getting into SMMUSD.

New text in <u>underline</u> Deleted text in strikeout

NUMBER	ARTICLE	TITLE		
5117	Students	Interdistrict	Attendance	Policy

SUBTOPIC	POLICY	REGULATION	EXHIBIT
Attendance	Х		

DETAIL

A. Although students generally must attend school in the district and school where their residence has been established, the Santa Monica-Malibu School District Governing Board recognizes justifiable reasons for interdistrict permits. Upon request, the Superintendent or designee may accept students from other districts and may allow students who live within the District to transfer to another school within the District or out of the District.

> Beginning with the 2005-06 school year permits will be issued on a year-to-year basis. Parents must reapply and be accepted for continued attendance each year. Students enrolled prior to the 2005-06 school year on a PERT or DERT permit will not be affected by this change.

Involuntary loss of housing resulting from: apartments being removed from the rental market (Ellis Act), buildings being red-tagged, or evictions to accommodate owner-occupancy should not interfere with a child completing his/her education in the Santa Monica Malibu Unified School District. The permit office will require the applicant to obtain verification from the Rent Control Department or other appropriate legal agency. These students will be allowed to remain in their schools for the remainder of the year in which their housing has been lost. In addition, they will be allowed to remain in SMMUSD as permit students in subsequent years provided they meet all the conditions of students attending SMMUSD on permit, and they reapply annually. The Ellis Act allows California apartment owners to evict tenants if the landlords intend to withdraw their units from the rental market.

SMMUSD students in good standing who were residents of Santa Monica or Malibu during the 2001-2002 school year, and subsequently move to another city, will be allowed to remain in the Santa Monica-Malibu School district as permit students, upon receiving a permit from their district of residence and meeting all the conditions of students attending Santa Monica-Malibu Unified School District on a permit.

- B. Permits of this type are to be initiated by the student's parent or guardian who attests to the fact or shows evidence that the permit would be in the student's best interests. Cancellation of the permit shall occur if certain provisions are not adhered to by the student or parent/guardian, or if overcrowding should occur at the school of acceptance.
- C. The Board is committed to providing a quality education for all District students legally enrolled and will provide fair and consistent treatment for students and parent/guardians regardless of their residence or permit status. All applications for a permit will be treated in a fair and consistent manner.
- D. Final approval of permits for all students, including students needing specialized programs, such as GATE, special education, ELL, etc., shall rest at the District and shall be contingent upon space, budget and staff availability. The District will not pay excess costs to provide specialized services to students on permit.
- E. Except for the conditions listed below, effective September 2002, there will be a moratorium on the receipt of all new interdistrict attendance permits <u>for schools in the City of</u> <u>Santa Monica</u>. This moratorium shall continue through the <u>2008-</u> 2009 school year.

Requests for new interdistrict permits will be accepted for all schools in the City of Malibu. Permits will be granted per the language of section D. above.

No permits will be granted to attend Olympic High School.

Exceptions to the moratorium are as follows:

- 1. All students currently attending on an interdistrict permit will be allowed to remain in the District until they leave or graduate, assuming that they uphold appropriate standards of behavior and attendance, <u>academic effort, and</u> <u>that the conditions under which the current permit was</u> granted have not changed.
- 2. Guidelines previously applied to SMASH, Edison, including the immersion program through Grade 8, and our preschools will remain in effect.
- F. Requests for new permits will be received (granted) in the following order:
 - Intradistrict permits allowing children who are residents of the cities of Santa Monica and/or Malibu to attend a school other than their neighborhood school;

- The District guarantees It is the intention of the District to provide same-school placement for all siblings in a family once an intradistrict permit has been granted, except in cases where students need a specialized program which is only available on another campus.
- 2. Interdistrict permits for children of employees of the Santa Monica-Malibu Unified School District [certificated, classified, management, full and part-time (a minimum of 15 hours per week)];
 - The District guarantees It is the intention of the District to provide a seat in a District school to all children of District employees who have requested a new interdistrict permit, with the understanding that Section D. will be considered. staff will do its best to accommodate requests for a specific school but will not guarantee requested placement. On-going permit holders are not affected and will continue in the home school being currently attended.
- 3. If space, staffing and budget permit, staff will do its best to accommodate requests for placement for siblings (of current interdistrict permit holders) who will be entering Kindergarten, 1st, 6th, or 9th Grade. If a permit is received (granted) there is no guarantee of same-school placement. On-going permit holders are not effected and will continue in the home school being currently attended;
- 4. If space, staffing and budget permit, interdistrict permits for children of employees of the cities of Malibu or Santa Monica.
- 5. If space, staffing and budget permit, interdistrict permits for children of full-time, permanent employees of Santa Monica College enrolling in grades K-8 for the 2008-2009 school year, up to:
 - a) 50 students if the enrollment decline is less than 120.
 - b) If the decline is more than 120, the number of additional students required to shrink the decline to 120.

No permits will be issued in this category at the high school level.

REFERENCE

LEGAL REFERENCE: EDUCATION CODE 46600-46611 Interdistrict attendance agreements 48204 Residency requirements for school attendance 48915 Expulsion; particular circumstances 48915.1 Expelled individuals: enrollment in another district 48918 Rules governing expulsion procedures 48980 Notice at beginning of term 52317 Admission of persons including nonresidents to attendance area; workers' compensation for pupils

MANAGEMENT RESOURCES

ADOPTED	REVISED	CSBA D
January 27, 1994	June 7, 2007 June 15, 2006 November 17, 2005 February 17, 2005 November 21, 2002	Februar
	April 1, 1999	

ATE

ry 1995

DISTRICT GOAL

Quality Education for All

TO: BOARD OF EDUCATION

FROM: DIANNE TALARICO / JANECE L. MAEZ

RE: CONSIDERATIONS REGARDING DEVELOPMENT OF THE DISTRICT'S 2008-09 BUDGET

DISCUSSION ITEM NO. D.02

This report has been prepared in order to provide members of the Board of Education a continuing opportunity for discussion regarding development of the district's 2008-09 Budget.

During the development of the 2007-0008 Budget, the Board of Education was presented six Policy areas to consider. These areas continue to be important as we develop future budgets.

- Review of SMMUSD Vision Statement and Student Outcomes (Attachment A)
- Review of Principles for Guiding Future Budgetary Decisions (Attachment B)
- Review of 2008-09 Budget Allocation and Staffing Guidelines (Attachment C)

In conjunction with those Guidelines, reductions in staffing will continue to occur as enrollment declines and other opportunities for administrative or operational changes become available.

Continue to achieve budgetary savings and recognize the necessity for ongoing budgetary reductions.

Based on all current budgetary indicators, there is a necessity for ongoing budget reductions. Activities in this area are anticipated to intensify beginning with the 2008-09 Budget.

> Use of District Categorical Program Funding and District "Other Funds"

Monitor the current and potential availability of categorical program funding and other District funds to help retain important core instructional programs and/or moderate the level of program reductions that would otherwise occur.

Explore ways to reduce the financial impact of the continuing decline in student enrollment.

Note: The loss of Revenue Limit funding associated with the decline in student enrollment presents one of the most significant fiscal challenges faced by the District.

School Services of California, Inc. has recommended that declining enrollment districts consider the following:

- Formulate and implement a strategic district plan that compensates for enrollment losses
- Focus on improving the district's ADA-to-enrollment ratio
- Seek out alternative methods for providing district services

Board of Education Meeting MINUTES: February 7, 2008

- Fully utilize State and Federal funding flexibility
- Thoughtfully ratchet down staffing to reflect enrollment
- Manage facilities, especially those that may be vacant or underutilized

Looking ahead to 2008-09, 2009-10, and 2010-11

As we begin discussions for development of the 2008-09 District Budget, there comes the necessity for a new three-year budgetary strategy (2008-09 through 20010-11). This strategy must ensure the long-term financial health of the District. In this regard, it is prudent to begin a budgetary "look ahead" to consider possible changes that may be required beginning in 2008-09.

Impact of the Governor's Proposed Budget for 2007-08 on K-12 Education Funding

As previously mentioned, the Governor's Proposed Budget acknowledges the growing Budget crisis, identifying a June 2009 deficit of \$14.5 billion. The Governor seeks to suspend Proposition 98 and reduce school funding by 4 billion dollars. If this occurs, school district budgets will suffer a net 2.4% reduction of revenue limit resources. Additionally, the Governor proposes a 6.5% cut in categorical funds, including Special Education.

Multi-Year Financial Projection

The District's Multi-Year Financial Projection (MYFP) is periodically revised to reflect the most current information. The income and expenditure estimates used in conjunction with the preparation of the 2nd Interim Financial Report will be made available in the near future. An update of the MYFP reflecting the income and expenditure estimates through 2010-11 will be presented to the Board of Education with the 2nd Interim Report.

2008-09 Budget Development Calendar

The proposed calendar for development of the SMMUSD 2008-09 Budget is included as **Attachment D**.

**** **** ***** ***** *****

Dr. Escarce commented that since each house at SAMOHI originally consisted of approximately 600 students, and the school has about 600 fewer students than when the house system was first established a few years ago, he suggested reducing the six houses at SAMOHI to five and to align staffing to the decline in enrollment. Ms. Leon-Vazquez replied that house size should depend on student achievement, not just numbers of students. Dr. Escarce requested an update from the SCORE Committee, which originally evaluated the small school concept at SAMOHI.

Dr. Matthews stated that if a house reduction at SAMOHI were to occur, the district would need to notify those employees by March $5^{\rm th}.$

SANTA MONICA-MALIBU UNIFIED SCHOOL DISTRICT VISION STATEMENT AND STUDENT OUTCOMES

Vision Statement

As a community of learners, the Santa Monica-Malibu Unified School District works together in a nurturing environment to help students be visionary, versatile thinkers; resourceful, life-long learners; effective, multilingual communicators and global citizens. We are a richly varied community that values the contributions of all its members. We exist to prepare *all* students in their pursuit of academic achievement and personal health and to support and encourage them in their development of intellectual, artistic, technological, physical and social expression.

Student Outcomes

All SMMUSD students will graduate as individuals who are:

- 1. VISIONARY, VERSATILE LEARNERS who recognize and solve complex problems through reflection, informed risk-taking, critical evaluation and artistic exploration.
- 2. THINKERS who are resourceful and have a working knowledge and appreciation of academics, aesthetics, personal wellness and self, as well as an understanding of and respect for the needs of others.
- 3. GLOBAL CITIZENS who value their richly-varied world and act to sustain the natural environment by participating in democratic processes through ethical, informed decision-making.
- 4. LIFE-LONG LEARNERS who, individually and in collaboration with others, are intrinsically motivated to pursue their personal bests and attain meaningful, productive lives.
- 5. EFFECTIVE, MULTILINGUAL COMMUNICATORS who use verbal, written, mathematical, artistic and technological languages to give, receive, value and process information.

Board Adopted 09/25/07

SANTA MONICA-MALIBU UNIFIED SCHOOL DISTRICT

PRINCIPLES FOR GUIDING FUTURE BUDGETARY DECISIONS

- Maintain a balance between current and future-year income and expenditures so as to ensure the long-term financial integrity of the District.
- Recognize that the highest financial priority is directly related to improving student achievement.
- Instructional and support service programs shall be aligned with Board of Education identified goals and priorities.
- Maintain competitive salaries and benefits that will enable the District to attract and retain an excellent teaching and support service staff.
- Recognize that some programs and services may need to be reduced or eliminated. Regularly evaluate all programs and services for cost effectiveness.
- Consistent with the need for standardization, align resource distribution with accountability for student achievement....the greater the degree of accountability, the more direct control the school site should have over the distribution of funding.
- Work to reduce/eliminate the financial impact (encroachment) that various categorical and incentive programs have on the General Fund.
- Recognize that an adequate infrastructure is needed in order to provide a high level of programs and services.
- Ensure that the District is in compliance with state and federal mandates.

Description	Elementary Schools	Middle Schools	High Schools
Regular Classroom			
Teacher Staffing			
Grades K-3*	20.44:1	N/A	N/A
4-5	30:1	N/A	N/A
6-8***	N/A	31:1	N/A
9-12***	N/A	N/A	31:1
Noon Aides (Hours/Student)			
	**	**	**
Counselor Staffing			
	**	**	**
Librarians/Library Clerks			
	**	**	**
School Site			
Admin. Support	**	**	**
School Site			
Clerical Support	**	**	**
Custodians			
	**	**	**
School Site Allocations			
Unrestricted	\$25.75	\$27.66	\$48.48
Restricted (Instruction)	<u>\$12.00</u>	<u>\$15.00</u>	<u>\$15.00</u>
Total	\$37.75	\$42.66	\$63.48

2008-09 BUDGET ALLOCATION AND STAFFING GUIDELINES

* Per State K-3 Class Size Reduction (CSR) staffing guidelines prior to penalty. Ratio may be reduced by use of categorical or other program funding.

** Staffing ratios are currently being updated.

*** The contractual class size limits are 34:1 in grades 6-8 and 35:1 in grades 9-12.

Staffing ratios used in the 2007-08 budget process were 30:1 in grades 6-12 (29:1 at JAMS)

At the middle and high schools, students generally take six periods and teachers teach 5 periods. Using the above staffing ratios for the middle schools (31:1) and the high schools (31:1), and controlling by a 6/5ths formula, the actual student/teacher ratio in grades six to twelve is below 30:1. The following example uses a high school with an enrollment of 3000 students with each student taking six periods and teachers teaching five periods:

 $3000 \div 31:1 \ge 6 \div 5 = 116$ teachers. If you then divide the 3000 students by 116 teachers, the actual student/teacher ratio is 25.9:1

SANTA MONICA-MALIBU UNIFIED SCHOOL DISTRICT 2008-09 BUDGET DEVELOPMENT CALENDAR

December 13, 2007	1 st Interim Financial Report (2007-08) for the period ending October 31, 2007, presented to the Board of Education – BOE regular meeting
January 10, 2008	The Governor presented the 2008-09 Proposed State Budget to the Legislature
January 17, 2008	Initial Board review and discussion of the Governor's proposed budget for 2008-09 – BOE regular meeting
February 7, 2008	Budget planning information and calendar presented to the Board of Education – BOE regular meeting
February 21, 2008	Budget development activities as scheduled by the Board of Education – BOE regular meeting
March 5, 2008	Budget development activities as scheduled by the Board of Education – BOE special meeting
March 13, 2008	2 nd Interim Financial Report (2007-08) for the period ending January 31, 2008, presented to the Board of Education – BOE regular meeting
March 13, 2008	Budget development activities as scheduled by the Board of Education – BOE regular meeting
April 2008 (TBD)	Board of Education Budget Study Session
April 3, 2008	Budget development activities as scheduled by the Board of Education – BOE regular meeting
April 17, 2008	Budget development activities as scheduled by the Board of Education – BOE regular meeting
May 15, 2008	Preliminary 2008-09 District Budget and Revised Long-Range Financial Projection presented to the Board of Education – BOE regular meeting
May 15, 2008	Possible 3 rd Interim Financial Report (2007-08) for the period ending March 31, 2008, presented to the Board of Education – BOE regular meeting
June 5, 2008	Proposed 2008-09 District Budget presented to the Board of Education – BOE regular meeting
June 6-25, 2008	Proposed 2008-09 District Budget placed on display for public review
June 26, 2008	The Board of Education conducts a public hearing and approves the 2008-09 District Budget – BOE regular meeting
June 27, 2008	Business Services files the 2008-09 District Budget with the Los Angeles County Office of Education

TO: BOARD OF EDUCATION

FROM: DIANNE TALARICO / JANECE L. MAEZ / TIMOTHY R. WALKER

RE: APPROVAL OF AGREEMENT BETWEEN THE SANTA MONICA-MALIBU CLASSROOM TEACHERS ASSOCIATION (SMMCTA) AND THE SANTA MONICA-MALIBU UNIFIED SCHOOL DISTRICT (SMMUSD)

DISCUSSION ITEM NO. D.03

It is recommended that the Board of Education ratify the terms of the Collective Bargaining Agreement Contract reached with Santa Monica-Malibu Classroom Teachers Association (SMMCTA) and the district covering the period beginning July 1, 2007, and ending June 30, 2009.

COMMENT: SMMCTA and District negotiating teams reached a Tentative Agreement (TA) on the contract on December 19, 2007. It is expected that the results of SMMCTA's membership vote will be announced before February 21, 2008.

> Of note, the fully completed AB 1200 analysis has been submitted to the Los Angeles County Office of Education (LACOE) Business Services Section. Their review of the document has been completed.

> This item in its current format will return for action at the February 21, 2008 Board Meeting. In accordance with AB 1200, the Public Disclosure requirement of the Collective Bargaining Agreement form will be provided.* This information will be made available to the public via positing at least ten days prior to the Board of Education considering this item for action at the February 21, 2008 Board Meeting.

* Note: The attachment will appear in its entirety in the paper copy of the agenda. It is possible that not all documents will be transferred electronically to the agenda posted on line.

**** ***** ***** ***** *****

Public Comments:

• Paul Silvern and Cynthia Torres, members of the Financial Oversight Committee, addressed the board regarding the AB1200.

Ms. Maez pointed out that a typo on page 48b would be corrected prior to action on February 21, 2008.

Los Angeles County Office of Education Division of Business Advisory Services

PUBLIC DISCLOSURE OF COLLECTIVE BARGAINING AGREEMENT in accordance with AB 1200 (Chapter 1213/1991), GC 3547.5, and CCR, Title V, Section 15449

Name of School District:	SANTA MONICA	A-MALIBU UNIFIED S	SCHOOL DISTRIC	Т
Name of Bargaining Unit:	SMMCTA			
Certificated, Classified, Other:	Certificated SMM	CTA		
The proposed agreement covers th	e period beginning:	July 1, 2007	and ending:	June 30, 2008
		(date)		(date)
The Governing Board will act upo		February 21, 2008		

Note: This form, along with a copy of the proposed agreement, must be submitted to the County Office at least ten (10) working days prior to the date the Governing Board will take action.

A. Proposed Change in Compensation

	Compensation	c	Annual Cost Prior to	(Fiscal I Complete Years 2 an		of Proposed Ag nultiyear and overlap				
	All Funds - Combined	Propo	osed Agreement	Inc	Year 1 rease/(Decrease)	Incr	Year 2 ease/(Decrease)	Inc	Year 3 Increase/(Decrease)		
		FY	2007-2008	FY		FY	2008-2009	FY			
1.	Salary Schedule (This is to include Step and Column, which is also reported separately in Item 6.)	\$	45,061,967	\$	1,351,859	\$	-	\$	-		
		237			3.00%	•	0.00%		0.00%		
2.	Other Compensation Stipends, Bonuses, Longevity, Overtime, Differential, Callback or Standby Pay, etc.	\$	Construction of the	\$	-	\$		\$	577,129		
	Description of other compensation										
3.	Statutory Benefits - STRS, PERS, FICA, WC, UI, Medicare, etc.	\$	5,294,781	\$	158,843	\$	-	\$	67,813		
		臺灣國		1	3.000%		0.00%		1.24%		
4.	Health/Welfare Plans	\$	-	\$	-	\$	-	\$	~		
5.	Total Compensation Add Items 1 through 4 to equal 5	\$	50,356,748	\$	1,510,702	\$	-	\$	644,942		
					3.000%		0.00%		1.24%		
6.	Step and Column - Due to movement plus any changes due to settlement. This is a subset of Item No. 1.	\$	1,026,867	\$	30,202	\$	-	\$	-		
7.	Total Number of Represented Employees (Use FTEs if appropriate)		724.00								
8.	Total Compensation <u>Average</u> Cost per Employee	\$	69,554	\$	2,087	\$	-	\$	891		
		新生命	2 2		3.000%		0.00%		1.24%		

Attachment No. 3 to: Urgent Bulletin No. 2 BAS-2-2007-08

Revised June 2007 Division of Business Advisory Services Los Angeles County Office of Education 620

SANTA MONICA-MALIBU UNIFIED SCHOOL DISTRICT

9. What was the negotiated percentage increase? For example, if the increase in "Year 1" was for less than a year, what is the annualized percentage of that increase for "Year 1"?

Effective July 1, 2006, all certificated unit salary schedules shall be increased by 3%.

10. Were any additional steps, columns, or ranges added to the schedules? (If yes, please explain.)

None.

11. Please include comments and explanations as necessary. (If more room is necessary, please attach additional sheet

Effective June 30, 2009 (FY 2009-2010), the certificated salary schedule shall be compressed from Step 21 to 18

12. Does this bargaining unit have a negotiated cap for Health and Welfare Yes

If yes, please describe the cap amount.

No.

B. Proposed negotiated changes in noncompensation items (e.g., class size adjustments, staff development days, teacher prep time, classified staffing ratios, etc.)

The District has agreed to explore the delivery of an early retirement system.

C. What are the specific impacts (positive or negative) on instructional and support programs to accommodate the settlement? Include the impact of changes such as staff reductions or increases, program reductions or increases, elimination or expansion of other services or programs (e.g., counselors, librarians, custodial staff, etc.)

None.



The contract term was extended for one year through the 2008-2009 fiscal year with limited re-openers. Each side is allowed to open one article in addition to the Salary and Benefit articles.

E. Identify other major provisions that do not directly affect the district's costs, such as binding arbitrations, grievance procedures, etc.

N/A

F. Source of Funding for Proposed Agreement:

Fund Balance and projected increase in revenues.

2. If this is a single year agreement, how will the ongoing cost of the proposed agreement be funded in subsequent years (i.e., what will allow the district to afford this contract)?

The District will either increase enrollment or decrease projected FTE commensurate with the declining enrollment.

3. If this is a multiyear agreement, what is the source of funding, including assumptions used, to fund these obligations in subsequent years? (Remember to include compounding effects in meeting obligations.)

District will utilize current reserve levels, decrease in certificated staff and increase in local funding to sustain the multi-year financial impact of the 3% increase in salary compensation to certificated staff.

^{1.} Current Year

G. IMPACT OF PROPOSED AGREEMENT ON CURRENT YEAR OPERATING BUDGET

Bargaining Uni	t:			Unrestricted SMN					
	A B	Column 1 Latest Board- Approved Budget Before Settlement (As of 10/31/07)		Column 2 Adjustments as a Result of Settlement (compensation)		Column 3 Other Revisions greement support and/or other unit agreement) xplain on Page 4i	Column 4 Total Revised Budget (Columns 1+2+3)		
REVENUES	,	(5.010.055		and the state		(110.015)	24	A Monte La Contra	
Revenue Limit Sources (8010-8099)	\$	65,019,975	110	THE SEAT OF	\$	(142,047)	ļ	64,877,928	
Remaining Revenues (8100-8799)	\$	20,302,113			\$	907,853	\$	21,209,966	
TOTAL REVENUES	\$	85,322,088			\$	765,806	\$	86,087,894	
EXPENDITURES	14		144		14		ta.		
Certificated Salaries (1000-1999)	\$	42,755,259	\$	935,045	\$	135,361	\$	43,825,665	
Classified Salaries (2000-2999)	\$	9,665,054	\$	-	\$	125,226	\$	9,790,280	
Employee Benefits (3000-3999)	\$	15,196,004	\$	109,868	\$	(849,707)	\$	14,456,165	
Books and Supplies (4000-4999)	\$	784,970	1412		\$	102,605	\$	887,575	
Services, Other Operating Expenses (5000-5999)	\$	6,143,786	1		\$	220,344	\$	6,364,130	
Capital Outlay (6000-6599)	\$	31,555			\$	46,523	\$	78,078	
Other Outgo (7100-7299) (7400-7499)	\$	29,053		18 to All	\$	(15,523)	\$	13,530	
Direct Support/Indirect Cost (7300-7399)	\$	(1,062,367)			\$	22,965	\$	(1,039,402)	
TOTAL EXPENDITURES	\$	73,543,314	\$	1,044,913	\$	(212,206)	\$	74,376,021	
OTHER FINANCING SOURCES/USES					10				
Transfers In and Other Sources (8910-8979)	\$	500,000	\$		\$	500,000	\$	1,000,000	
Transfers Out and Other Uses (7610-7699)	\$	825,000	\$				\$	825,000	
Contributions (8980-8999)	\$	(12,423,804)	\$	(241,971)	\$	459,315	\$	(12,206,460)	
OPERATING SURPLUS (DEFICIT)*	\$	(970,030)	\$	(1,286,884)	\$	1,937,327	\$	(319,587)	
					10				
BEGINNING BALANCE	\$	16,682,781		1 de la la la		a de triber	\$	16,682,781	
Prior-Year Adjustments/Restatements (9793/9795)	\$	-	1			TRANSFERRE -	\$	_	
CURRENT-YEAR ENDING BALANCE	\$	15,712,751	\$	(1,286,884)	\$	1,937,327	\$	16,363,194	
COMPONENTS OF ENDING BALANCE:		The second second	ALC: N	网络德国	23	AL REAL	1		
Reserved Amounts (9711-9740)	\$	50,000	\$		\$		\$	50,000	
Reserved for Economic Uncertainties (9770)	\$	3,666,156	\$	42,517	\$	304	\$	3,708,976	
Designated Amounts (9775-9780)	\$	-	\$	-	\$	-	\$		
Unappropriated/Undesignated Amount (9790)	\$	11,996,595	\$	(1,329,400)	\$	1,937,023	\$	12,604,217	

*Net Increase (Decrease) in Fund Balance

SANTA MONICA-MALIBU UNIFIED SCHOOL DISTRICT

G. IMPACT OF PROPOSED AGREEMENT ON CURRENT YEAR OPERATING BUDGET

Bargaining Uni	t:			Restricted (SMN					
	A) Be	Column 1 Latest Board-		Column 2 Adjustments as a Result of Settlement (compensation)		Column 3 Other Revisions greement support ind/or other unit agreement) xplain on Page 4i	(Columns 1+2+3)		
REVENUES	Ø	2 215 502			6	(176 (10)		0.000.000	
Revenue Limit Sources (8010-8099)	\$	2,215,503			\$	(176,649)		2,038,854	
Remaining Revenues (8100-8799)	\$	28,157,300			\$	835,705	\$	28,993,005	
TOTAL REVENUES	\$	30,372,803		The Property	\$	659,056	\$	31,031,859	
EXPENDITURES	12.00		Real Property in	Service State	12	New Provide			
Certificated Salaries (1000-1999)	\$	14,363,332	\$	333,158	\$	(20,754)	\$	14,675,736	
Classified Salaries (2000-2999)	\$	10,600,966	\$	-	\$	32,309	\$	10,633,275	
Employee Benefits (3000-3999)	\$	7,701,138	\$	39,146	\$	(586,967)	\$	7,153,317	
Books and Supplies (4000-4999)	\$	7,237,183	and a	(新会)型(新)	\$	376,457	\$	7,613,640	
Services, Other Operating Expenses (5000-5999)	\$	6,179,062	0.2		\$	364,591	\$	6,543,653	
Capital Outlay (6000-6599)	\$	697,498			\$	39,496	\$	736,994	
Other Outgo (7100-7299) (7400-7499)	\$	1,845		A STATE	\$	306	\$	2,151	
Direct Support/Indirect Cost (7300-7399)	\$	555,868	5/75	STATES T	\$	(6,660)	\$	549,208	
TOTAL EXPENDITURES	\$	47,336,892	\$	372,304	\$	198,778	\$	47,907,974	
OTHER FINANCING SOURCES/USES	3.618		1000		2/2				
Transfers In and Other Sources (8910-8979)	\$	-	\$	-	-		\$	-	
Transfers Out and Other Uses (7610-7699)	\$	500,000	\$		\$	23,561	\$	523,561	
Contributions (8980-8999)	\$	12,423,804	\$	241,971	\$	(459,315)	\$	12,206,460	
OPERATING SURPLUS (DEFICIT)*	\$	(5,040,285)	\$	(130,333)	\$	(22,598)	\$	(5,193,216)	
		The second state	2962 31-1	State State		和其他的情况	Lease and		
BEGINNING BALANCE	\$	6,751,111	同任作			- Starter	\$	6,751,111	
Prior-Year Adjustments/Restatements (9793/9795)	\$	-		and the second second	14	NHOU HARE	\$		
CURRENT-YEAR ENDING BALANCE	\$	1,710,826	\$	(130,333)	\$	(22,598)	\$	1,557,895	
COMPONENTS OF ENDING BALANCE:	All and a				14	الريانية.			
Reserved Amounts (9711-9740)	\$	-	\$		\$	-	\$	-	
Reserved for Economic Uncertainties (9770)	\$	-	\$	-	\$	-	\$	-	
Designated Amounts (9775-9780)	\$	-	\$		\$	-	\$	-	
Unappropriated/Undesignated Amount (9790)	\$	1,710,826	\$	(130,333)	\$	(22,598)	\$	1,557,895	

*Net Increase (Decrease) in Fund Balance

G. IMPACT OF PROPOSED AGREEMENT ON CURRENT YEAR OPERATING BUDGET

Bargaining Uni	t:			Combined General Fund SMMCTA						
		Column 1 Latest Board- pproved Budget efore Settlement As of 10/31/07)	R	Column 2 Adjustments as a Result of Settlement (compensation)		Column 3 Other Revisions greement support and/or other unit agreement) xplain on Page 4i	Column 4 Total Revised Budget (Columns 1+2+3)			
REVENUES	10%	SERTER STREET		·花台:雪皇/1993						
Revenue Limit Sources (8010-8099)	\$	67,235,478			\$	(318,696)	\$	66,916,782		
Remaining Revenues (8100-8799)	\$	48,459,413	Take I		\$	1,743,558	\$	50,202,971		
TOTAL REVENUES	\$	115,694,891	100		\$	1,424,862	\$	117,119,753		
EXPENDITURES			1			Central States	O-LEAD	Av.a., e		
Certificated Salaries (1000-1999)	\$	57,118,591	5	1,268,203	\$	114,607	\$	58,501,401		
Classified Salaries (2000-2999)	\$	20,266,020	\$	-	\$	157,535	\$	20,423,555		
Employee Benefits (3000-3999)	\$	22,897,142	\$	149,014	\$	(1,436,674)	\$	21,609,482		
Books and Supplies (4000-4999)	\$	8,022,153	1 1 1 1 1 1 1 1 1 1 1 1 1 1 1 1 1 1 1		\$	479,062	\$	8,501,215		
Services, Other Operating Expenses (5000-5999)	\$	12,322,848			\$	584,935	\$	12,907,783		
Capital Outlay (6000-6599)	\$	729,053			\$	86,019	\$	815,072		
Other Outgo (7100-7299) (7400-7499)	\$	30,898		in the second second	\$	(15,217)	\$	15,681		
Direct Support/Indirect Cost (7300-7399)	\$	(506,499)			\$	16,305	\$	(490,194)		
TOTAL EXPENDITURES	\$	120,880,206	\$	1,417,217	\$	(13,428)	\$	122,283,995		
OTHER FINANCING SOURCES/USES										
Transfer In and Other Sources (8910-8979)	\$	500,000	\$	-	\$	500,000	\$	1,000,000		
Transfers Out and Other Uses (7610-7699)	\$	1,325,000	\$	-	\$	23,561	\$	1,348,561		
Contributions (8980-8999)	\$	-	\$	-	\$		\$	-		
OPERATING SURPLUS (DEFICIT)*	\$	(6,010,315)	\$	(1,417,217)	\$	1,914,729	\$	(5,512,803)		
	100				dia) Second		1000			
BEGINNING BALANCE	5	23,433,892					\$	23,433,892		
Prior-Year Adjustments/Restatements (9793/9795)	\$	-				Contraction of the	\$	-		
CURRENT-YEAR ENDING BALANCE	\$	17,423,577	\$	(1,417,217)	\$	1,914,729	\$	17,921,089		
COMPONENTS OF ENDING BALANCE:					124					
Reserved Amounts (9711-9740)	\$	50,000	\$	-	\$		\$	50,000		
Reserved for Economic Uncertainties (9770)	\$	3,666,156	\$	42,517	\$	304	\$	3,708,976		
Designated Amounts (9775-9780)	\$	-	\$		\$	-	\$	-		
Unappropriated/Undesignated Amount - (9790)	\$	13,707,421	\$	(1,459,733)	\$	1,914,425	\$	14,162,113		

*Net Increase (Decrease) in Fund Balance

G. IMPACT OF PROPOSED AGREEMENT ON CURRENT YEAR OPERATING BUDGET

Enter Bargaining Unit				SMN					
	Column 1 Latest Board- Approved Budget Before Settlement (As of 10/31/07)		Column 2 Adjustments as a Result of Settlement (compensation)		(a) a	Column 3 Other Revisions greement support nd/or other unit agreement) splain on Page 4i	Column 4 Total Revised Budget (Columns 1+2+3)		
REVENUES		19 10 10 10 10			10 Million			South Southeast	
Federal Revenue (8100-8299)	\$	146,600	the second		\$	-	\$	146,600	
Other State Revenue (8300-8599)	\$	735,642		·积料, 一生	\$	(211,108)	\$	524,534	
Other Local Revenue (8600-8799)	\$	62,500		Terratoria	\$	(19,984)	\$	42,510	
TOTAL REVENUES	\$	944,742	(SG) 1		\$	(231,092)	\$	713,650	
EXPENDITURES			國防治	A. 4. 4. 4. 4. 4. 4. 4. 4. 4. 4. 4. 4. 4.	APT 1		1642		
Certificated Salaries (1000-1999)	\$	417,848	\$	6,000	\$	(8,229)	\$	415,619	
Classified Salaries (2000-2999)	\$	199,922	\$	-	\$	iv.	\$	199,922	
Employee Benefits (3000-3999)	\$	158,260	\$	705	\$	(14,034)	\$	144,931	
Books and Supplies (4000-4999)	\$	54,695			\$	(1,190)	\$	53,505	
Services, Other Operating Expenses (5000-5999)	\$	41,737		Restance of	\$	~	\$	41,737	
Capital Outlay (6000-6999)	\$	-	San Al		\$	-	\$	-	
Other Outgo (7100-7299) (7400-7499)	\$	-			\$		\$	-	
Direct Support/Indirect Cost (7300-7399)	\$	28,793	(lipp)	THE REAL	\$	-	\$	28,793	
TOTAL EXPENDITURES	\$	901,255	\$	6,705	\$	(23,453)	\$	884,507	
OTHER FINANCING SOURCES/USES			新月 4月		131		245 _(D)	and a design	
Transfers In and Other Sources (8910-8979)	\$	-	\$	-	\$	-	\$	-	
Transfers Out and Other Uses (7610-7699)	\$	-	\$	-	\$	•	\$	-	
OPERATING SURPLUS (DEFICIT)*	\$	43,487	\$	(6,705)	\$	(207,639)	\$	(170,857)	
			an a	·加加加加加加加				and all a line	
BEGINNING BALANCE	\$	243,198		A State of	1919		\$	243,198	
Prior-Year Adjustments/Restatements (9793/9795)	\$	· ·				And a state of the	\$	-	
CURRENT-YEAR ENDING BALANCE	\$	286,685	\$	(6,705)	\$	(207,639)	\$	72,341	
COMPONENTS OF ENDING BALANCE:	RATE:				連想		-		
Reserved Amounts (9711-9740)	\$		\$	E BARKENEDE AV	\$		\$	- 1f	
Reserved for Economic Uncertainties (9770)	\$	-	\$	-	\$	~	\$	-	
Board Designated Amounts (9775-9780)	\$	-	\$	-	\$	-	\$	-	
Unappropriated/Undesignated Amounts (9790)	\$	286,685	\$	(6,705)	\$	(207,639)	\$	72,341	

*Net Increase (Decrease) in Fund Balance

NOTE: 9790 amounts in Columns 1 and 4 must be positive

Revised June 2007

G. IMPACT OF PROPOSED AGREEMENT ON CURRENT YEAR OPERATING BUDGET

Bargaining Unit	:			SMN	1C.				
	Column 1 Latest Board- Approved Budget Before Settlement (As of 10/31/07)		Column 2 Adjustments as a Result of Settlement (compensation)		(a 8	Column 3 Other Revisions greement support ind/or other unit agreement) splain on Page 4i	Column 4 Total Revised Budget (Columns 1+2+3)		
REVENUES		1.001.100	A ALEN				ALC: N	AEDAN SAL	
Federal Revenue (8100-8299)	\$	1,704,433	100	"国家的市场"	\$	7,386	12	1,711,819	
Other State Revenue (8300-8599)	\$	3,238,409			\$	349,365	\$	3,587,774	
Other Local Revenue (8600-8799)	\$	2,882,469			\$	58,820	\$	2,941,289	
TOTAL REVENUES	\$	7,825,311	1.5%		\$	415,571	\$	8,240,882	
EXPENDITURES	120	Lation PM						12 Martine	
Certificated Salaries (1000-1999)	\$	2,880,011	\$	72,374	\$	(7,105)	\$	2,945,280	
Classified Salaries (2000-2999)	\$	2,183,676	\$	*	\$	15,388	\$	2,199,064	
Employee Benefits (3000-3999)	\$	1,485,946	\$	8,504	\$	(173,116)	\$	1,321,334	
Books and Supplies (4000-4999)	\$	753,306		IN STREET	\$	(115,896)	\$	637,410	
Services, Other Operating Expenses (5000-5999)	\$	280,446	1	Sale Share	\$	229,422	\$	509,868	
Capital Outlay (6000-6999)	\$	7,000	E.C.S				\$	7,000	
Other Outgo (7100-7299) (7400-7499)	\$	-	1	A STATE	\$	-	\$	-	
Direct Support/Indirect Cost (7300-7399)	\$	309,539			\$	-	\$	309,539	
TOTAL EXPENDITURES	\$	7,899,924	\$	80,878	\$	(51,307)	\$	7,929,495	
OTHER FINANCING SOURCES/USES			1.54 F						
Transfers In and Other Sources (8910-8979)	\$	75,000	\$	COLUMN TRACE	\$		\$	75,000	
Transfers Out and Other Uses (7610-7699)	\$	-	\$	-	\$	-	\$	-	
OPERATING SURPLUS (DEFICIT)*	\$	387	\$	(80,878)	\$	466,878	\$	386,387	
	144 - 19 13 - 19 13 - 19		A.		ない。		E.		
BEGINNING BALANCE	\$	113,067					\$	113,067	
Prior-Year Adjustments/Restatements (9793/9795)	\$	-		TRANSFE S		COLUMN TO A	\$		
CURRENT-YEAR ENDING BALANCE	\$	113,454	\$	(80,878)	\$	466,878	\$	499,454	
COMPONENTS OF ENDING BALANCE:		107 法副编		Y SHE	問題は	A SALAR	- part		
Reserved Amounts (9711-9713)	\$	-	\$		\$		\$		
Reserved for Economic Uncertainties (9770)	\$	-	\$	-	\$	-	\$	-	
Board Designated Amounts (9775-9780)	\$	-	\$	-	\$	-	\$	-	
Unappropriated/Undesignated Amounts (9790)	\$	113,454	\$	(80,878)	\$	466,878	\$	499,454	

*Net Increase (Decrease) in Fund Balance

NOTE: 9790 amounts in Columns 1 and 4 must be positive

62h

SANTA MONICA-MALIBU UNIFIED SCHOOL DISTRICT

G. IMPACT OF PROPOSED AGREEMENT ON CURRENT YEAR OPERATING BUDGET

Bargaining Unit	t:		Cafeteria Fund /ICTA	
	Column 1	Column 2	Column 3	Column 4
	Latest Board- Approved Budget Before Settlement (As of 10/31/07)	Adjustments as a Result of Settlement (compensation)	Other Revisions (agreement support and/or other unit agreement) Explain on Page 4i	Total Revised Budget (Columns 1+2+3)
REVENUES		No. of the second s		NEAR DESCRIPTION
Revenue Limit Sources (8010-8099)	\$ -	State of the second	\$ -	\$ -
Remaining Revenues (8100-8799)		and the second dist	\$-	\$ -
TOTAL REVENUES	\$ -		\$-	\$ -
EXPENDITURES		To Another Report		
Certificated Salaries (1000-1999)	\$ -	\$ -	\$ -	\$ -
Classified Salaries (2000-2999)		\$ -	\$ -	\$ -
Employee Benefits (3000-3999)		\$ -	\$ -	s -
Books and Supplies (4000-4999)		ALL STREET	\$ -	\$ -
Services, Other Operating Expenses (5000-5999)			\$ -	\$ -
Capital Outlay (6000-6999)		A MARTINE TON	\$ -	\$ -
Other Outgo (7100-7299) (7400-7499)	\$ -	A ST PAR LINE	\$ -	\$-
Direct Support/Indirect Cost (7300-7399)			\$ -	\$-
TOTAL EXPENDITURES	\$ -	\$ -	\$ -	\$ -
OTHER FINANCING SOURCES/USES				
Transfers In and Other Sources (8910-8979)	\$ -	\$ -	\$ -	\$ -
Transfers Out and Other Uses (7610-7699)	\$ -	\$ -	\$ -	\$-
OPERATING SURPLUS (DEFICIT)*	\$-	\$ -	\$-	\$ -
Contract of the second s	I Contract	· · · · · · · · · · · · · · · · · · ·		
BEGINNING BALANCE			Partie rade day	\$ -
Prior-Year Adjustments/Restatements (9793/9795)	\$ -			\$ -
CURRENT-YEAR ENDING BALANCE	\$ -	\$ -	\$ -	\$-
COMPONENTS OF ENDING BALANCE:				
Reserved Amounts (9711-9713)	\$-	\$ -	\$ -	s -
Reserved for Economic Uncertainties (9770)	\$ -	\$ -	\$ -	\$ -
Board Designated Amounts (9775-9780)	\$-	\$-	\$ ~	\$ -
Unappropriated/Undesignated Amounts (9790)	\$ -	\$-	\$ -	\$-

*Net Increase (Decrease) in Fund Balance

G. IMPACT OF PROPOSED AGREEMENT ON CURRENT YEAR OPERATING BUDGET

Bargaining Unit	:			SMN		pecial Revenu TA		
		Column 1 Latest Board-		Column 2 ljustments as a		Column 3 Other Revisions		Column 4 Total Revised
	Be	oproved Budget fore Settlement As of 10/31/07)		ult of Settlement compensation)		agreement support and/or other unit agreement) Explain on Page 4i	((Budget Columns 1+2+3)
REVENUES	O dias	原作的是保存在	法室	State of the	12	ter states and the second	100	and the second
Federal Revenue (8100-8299)	\$	-		利益 和市场	\$	-	\$	-
Other State Revenue (8300-8599)	\$				\$		\$	-
Other Local Revenues (8600-8799)	\$	301,236		STATISTICS.	\$	30,145	\$	331,38
TOTAL REVENUES	\$	301,236	「大学	- Secondar	\$	30,145	\$	331,38
EXPENDITURES	影		132			N ST FRANK ST	1	Section 2
Certificated Salaries (1000-1999)	\$	226,972	\$	5,282	\$	29,988	\$	262,242
Classified Salaries (2000-2999)	\$	-	\$	-	\$		\$	-
Employee Benefits (3000-3999)	\$	62,201	\$	621	\$	(2,213)	\$	60,609
Books and Supplies (4000-4999)	\$	30,195	12		\$	(1,484)	\$	28,71
Services, Other Operating Expenses (5000-5999)	\$	13,311	and the second		\$	(2,049)	\$	11,262
Capital Outlay (6000-6999)	\$	•	14 Sta		\$	-	\$	-
Other Outgo (7100-7299) (7400-7499)	\$	-	State State		\$	-	\$	
Direct Support/Indirect Cost (7300-7399)	\$				\$	-	\$	-
TOTAL EXPENDITURES	\$	332,679	\$	5,903	\$	24,242	\$	362,824
OTHER FINANCING SOURCES/USES	A STATE	Store and	1 State		- Aller	a the second		
Transfers In and Other Sources (8910-8979)	\$	-	\$	-	\$	-	\$	
Transfers Out and Other Uses (7610-7699)	\$	-	\$	-	\$	-	\$	-
OPERATING SURPLUS (DEFICIT)*	\$	(31,443)	\$	(5,903)	\$	5,903	\$	(31,443
	States	and participality	a state	and a start	all a	all parts		
BEGINNING BALANCE	\$	161,744				和自己的意思	\$	161,744
Prior-Year Adjustments/Restatements (9793/9795)	\$	- 11	1	All and a second	THE REAL		\$	-
CURRENT-YEAR ENDING BALANCE	\$	130,301	\$	(5,903)	\$	5,903	\$	130,301
COMPONENTS OF ENDING BALANCE:			1				Contraction of the	
Reserved Amounts (9711-9740)	\$	-	\$	-	\$	-	\$	-
Reserved for Economic Uncertainties (9770)	\$	-	\$	-	\$	-	\$	-
Board Designated Amounts (9775-9780)	\$	~	\$	-	\$	-	\$	-
Unappropriated/Undesignated Amounts (9790)	\$	130,301	\$	(5,903)	\$	5,903	\$	130,301

*Net Increase (Decrease) in Fund Balance

G. IMPACT OF PROPOSED AGREEMENT ON CURRENT YEAR OPERATING BUDGET

Bargaining Unit:		SMN	1CTA	
	Column 1	Column 2	Column 3	Column 4
	Latest Board- Approved Budget Before Settlement (As of 10/31/07)	Adjustments as a Result of Settlement (compensation)	Other Revisions (agreement support and/or other unit agreement) Explain on Page 4i	Total Revised Budget (Columns 1+2+3)
REVENUES				认用的 人的自己有多少
Federal Revenue (8100-8299)	\$ -	11日本 日本 日本	\$-	\$-
Other State Revenue (8300-8599)	\$ -		\$-	\$ -
Other Local Revenue (8600-8799)	\$ -	15-19-24	\$-	\$-
FOTAL REVENUES	s -		\$-	\$ -
EXPENDITURES			States And	
Certificated Salaries (1000-1999)	\$ ~	\$ -	\$ ~	\$ -
Classified Salaries (2000-2999)	\$ -	\$ -	\$ -	\$-
Employee Benefits (3000-3999)	\$ -	\$ -	\$-	\$-
Books and Supplies (4000-4999)	\$-	The second states	\$-	\$-
Services, Other Operating Expenses (5000-5999)	\$-		\$-	\$ -
Capital Outlay (6000-6999)	\$-		\$ -	\$ -
Other Outgo (7100-7299) (7400-7499)	\$-	The state of the state	\$-	\$ -
Direct Support/Indirect Cost (7300-7399)	\$		\$ -	\$ -
TOTAL EXPENDITURES	\$-	\$ -	\$-	\$-
OTHER FINANCING SOURCES/USES				
Transfers In and Other Sources (8910-8979)	\$ -	\$ -	\$ -	\$
Transfers Out and Other Uses (7610-7699)	\$ -	\$ -	\$-	\$ -
OPERATING SURPLUS (DEFICIT)*	\$-	\$-	s -	\$ -
BEGINNING BALANCE	\$-			\$ -
Prior-Year Adjustments/Restatements (9793/9795)	\$-			\$ -
CURRENT-YEAR ENDING BALANCE	\$-	5 -	5 -	\$-
COMPONENTS OF ENDING BALANCE:		"中国"等于1		Port Maria 201
Reserved Amounts (9711-9740)	\$ -	\$ -	\$ -	\$ -
Reserved for Economic Uncertainties (9770)	\$-	\$ -	\$ -	\$-
Board Designated Amounts (9775-9780)	\$-	\$ -	\$-	\$-
Unappropriated/Undesignated Amounts (9790)	\$ -	\$-	\$-	\$-

*Net Increase (Decrease) in Fund Balance

Public Disclosure of Proposed Collective Bargaining Agreement

Page 4i

SANTA MONICA-MALIBU UNIFIED SCHOOL DISTRICT

Explanations for Column 3 "Other Revisions" entered on Pages 4a through 4h:

•				0
Unrestric	ted General Fund		Amount	Explanation
Page 4a	Revenues	\$	765,806	Increase in Local Revenue
Page 4a	Expenditures	\$	(212,206)	Mainly due to reduction of WorkComp rate from 4% to 2%
Page 4a	Other Financing Sources/Uses	\$	959,315	Increase of Local General Fund Contribution (encroachment)
Restricted	d General Fund		Amount	Explanation
Page 4b	Revenues	\$	659,056	Incr. local funding mainly Gifts, PTA, & Voucher Prgrm Microsoft
Page 4b	Expenditures	\$		Incr. in expenditures due to incr. in local funding; decr. in WC rate
Page 4b	Other Financing Sources/Uses	\$	(482,876)	Incr. trfr. fr RGF to DF by \$23,561; decr. in LGFC by \$14,205
Fund <u>11</u> -	Adult Education Fund		Amount	Explanation
Page 4d	Revenues	\$	(231,092)	Decrease in State Apportionment
Page 4d	Expenditures	\$	(23,453)	Decrease in Workers' Compensation rate
Page 4d	Other Financing Sources/Uses	\$	-	
Fund 12 -	Child Development Fund		Amount	Explanation
Page 4e	Revenues	\$	415,571	Incr. state funding by \$140,476; incr. local revenue by \$12,894
Page 4e	Expenditures	\$	(51,307)	Incr. in expenditures due to incr. Revenue; decr. in WC rate
Page 4e	Other Financing Sources/Uses	\$	-	
Fund 13/6	51 - Cafeteria Fund		Amount	Explanation
Page 4f	Revenues	\$		
Page 4f	Expenditures	\$	-	
Page 4f	Other Financing Sources/Uses	\$	-	
Fund 19 -	Foundation Special Revenue Fur	1,		Explanation
Page 4g	Revenues	\$	30,145	Increase in Local Revenue
Page 4g	Expenditures	\$,	Increase in Salaries in relation to the increase in revenues
Page 4g	Other Financing Sources/Uses	\$	-	
0			Amount	Explanation
Page 4h	Revenues	\$	-	
Page 4h	Expenditures	\$	-	
Page 4h	Other Financing Sources/Uses	\$	-	
Additiona	I Comments: ustments are the known adjustmer	nts fe	or the 2nd inter	im. Additional adjustments for the 2nd interim are continuously
~	le until the our district deadline fo			

H. IMPACT OF PROPOSED AGREEMENT ON SUBSEQUENT YEARS

Omestificieu General Fund MIII	Unrestricted	General	Fund	MYP
--------------------------------	--------------	---------	------	-----

Bargaining Unit:				SMMCTA				
	2007-08			2008-09		2009-10		
		al Revised Budget After Settlement		t Subsequent Year After Settlement		nd Subsequent Year After Settlement		
REVENUES	2 2				Teal ing			
Revenue Límit Sources (8010-8099)	\$	64,877,928	\$	62,122,886	\$	63,052,693		
Remaining Revenues (8100-8799)	\$	21,209,966	\$	20,933,868	\$	21,117,039		
TOTAL REVENUES	\$	86,087,894	\$	83,056,754	\$	84,169,732		
EXPENDITURES	5.5.8	ALC: NOT	14.14		Set En			
Certificated Salaries (1000-1999)	\$	43,825,665	\$	44,037,186	\$	44,995,265		
Classified Salaries (2000-2999)	\$	9,790,280	\$	9,937,134	\$	10,086,191		
Employee Benefits (3000-3999)	\$	14,456,165	\$	15,034,411	\$	15,703,600		
Books and Supplies (4000-4999)	\$	887,575	\$	784,970	\$	784,970		
Services, Other Operating Expenses (5000-5999)	\$	6,364,130	\$	6,143,786	\$	6,143,786		
Capital Outlay (6000-6999)	\$	78,078	\$	-	\$	-		
Other Outgo (7100-7299) (7400-7499)	\$	13,530	\$	6,800	\$	6,800		
Direct Support/Indirect Cost (7300-7399)	\$	(1,039,402)	\$	(1,062,367)	\$	(850,000)		
Other Adjustments			\$	-	\$			
TOTAL EXPENDITURES	\$	74,376,021	\$	74,881,921	\$	76,870,613		
OTHER FINANCING SOURCES/USES						4796名 演員		
Transfers In and Other Sources (8910-8979)	\$	1,000,000	\$	1,000,000	\$	1,000,000		
Transfers Out and Other Uses (7610-7699)	\$	825,000	\$	75,000	\$	75,000		
Contributions (8980-8999)	\$	(12,206,460)	\$	(12,943,738)	\$	(13,192,074)		
OPERATING SURPLUS (DEFICIT)*	\$	(319,587)	\$	(3,843,905)	\$	(4,967,955)		
BEGINNING BALANCE	\$	16,682,781	\$	16,363,194	\$	12,519,289		
Prior-Year Adjustments/Restatements (9793/9795)	\$							
CURRENT-YEAR ENDING BALANCE	\$	16,363,194	\$	12,519,289	\$	7,551,334		
COMPONENTS OF ENDING BALANCE:	1000			L. Const				
Reserved Amounts (9711-9740)	\$	50,000	\$	50,000	\$	50,000		
Reserved for Economic Uncertainties (9770)	\$	3,708,976	\$	3,618,871	\$	3,659,417		
Board Designated Amounts (9775-9780)	\$		\$		\$	-		
Unappropriated/Undesignated Amounts (9790)	\$	12,604,217	\$	8,850,418	\$	3,841,918		
*Net Increase (Decrease) in Fund Balance				nounte must bo				

*Net Increase (Decrease) in Fund Balance

NOTE: 9790 amounts must be positive

H. IMPACT OF PROPOSED AGREEMENT ON SUBSEQUENT YEARS

Restricted	General	Fund	MYP
------------	---------	------	-----

Bargaining Unit:			6	SMMCTA		
		2007-08		2008-09		2009-10
		l Revised Budget fter Settlement		Subsequent Year fter Settlement	1	d Subsequent Year fter Settlement
REVENUES	ιτ.		8 25 8.	and a manufacture of		
Revenue Limit Sources (8010-8099)	\$	2,038,854	\$	2,002,315	\$	2,061,695
Remaining Revenues (8100-8799)	\$	28,993,005	\$	29,168,179	\$	29,781,172
TOTAL REVENUES	\$	31,031,859	\$	31,170,494	\$	31,842,867
EXPENDITURES		The Market State	125.07			
Certificated Salaries (1000-1999)	\$	14,675,736	\$	14,969,251	\$	15,268,636
Classified Salaries (2000-2999)	\$	10,633,275	\$	10,792,774	\$	10,954,666
Employee Benefits (3000-3999)	\$	7,153,317	\$	7,439,450	\$	7,737,028
Books and Supplies (4000-4999)	\$	7,613,640	\$	6,084,055	\$	5,475,650
Services, Other Operating Expenses (5000-5999)	\$	6,543,653	\$	4,943,249	\$	4,120,730
Capital Outlay (6000-6999)	\$	736,994	\$	441,223	\$	531,691
Other Outgo (7100-7299) (7400-7499)	\$	2,151	\$	1,845	\$	1,845
Direct Support/Indirect Cost (7300-7399)	\$	549,208	\$	500,281	\$	444,695
Other Adjustments			\$	-	\$	-
TOTAL EXPENDITURES	\$	47,907,974	\$	45,172,128	\$	44,534,940
OTHER FINANCING SOURCES/USES						and the second second
Transfers In and Other Sources (8910-8979)	\$				\$	-
Transfers Out and Other Uses (7610-7699)	\$	523,561	\$	500,000	\$	500,000
Contributions (8980-8999)	\$	12,206,460	\$	12,943,738	\$	13,192,074
OPERATING SURPLUS (DEFICIT)*	\$	(5,193,216)	\$	(1,557,896)	\$	1
BEGINNING BALANCE	\$	6,751,111	\$	1,557,895	\$	(0)
Prior-Year Adjustments/Restatements (9793/9795)	\$					And the second
CURRENT-YEAR ENDING BALANCE	\$	1,557,895	3	(0)	\$	0
COMPONENTS OF ENDING BALANCE:	a tout				- - - - -	19
Reserved Amounts (9711-9740)	5		\$		\$	
Reserved for Economic Uncertainties (9770)	\$		\$	-	\$	-
Board Designated Amounts (9775-9780)	\$	-	\$		\$	-
Unappropriated/Undesignated Amounts (9790)	\$	1,557,895	\$	(0)	\$	0

*Net Increase (Decrease) in Fund Balance

NOTE: 9790 amounts must be positive

H. IMPACT OF PROPOSED AGREEMENT ON SUBSEQUENT YEARS

Combined General H	Fund MYP	
---------------------------	----------	--

Bargaining Unit:			SMMCTA				
		2007-08	2008-09		2009-10		
		al Revised Budget After Settlement		t Subsequent Year After Settlement	1	nd Subsequent Year After Settlement	
REVENUES	C Participation	14-14-15-0	14				
Revenue Limit Sources (8010-8099)	\$	66,916,782	\$	64,125,201	\$	65,114,388	
Remaining Revenues (8100-8799)	\$	50,202,971	\$	50,102,047	\$	50,898,211	
TOTAL REVENUES	\$	117,119,753	\$	114,227,248	\$	116,012,599	
EXPENDITURES							
Certificated Salaries (1000-1999)	\$	58,501,401	\$	59,006,437	\$	60,263,901	
Classified Salaries (2000-2999)	\$	20,423,555	\$	20,729,908	\$	21,040,857	
Employee Benefits (3000-3999)	\$	21,609,482	\$	22,473,861	\$	23,440,628	
Books and Supplies (4000-4999)	\$	8,501,215	\$	6,869,025	\$	6,260,620	
Services, Other Operating Expenses (5000-5999)	\$	12,907,783	\$	11,087,035	\$	10,264,516	
Capital Outlay (6000-6999)	\$	815,072	\$	441,223	\$	531,691	
Other Outgo (7100-7299) (7400-7499)	\$	15,681	\$	8,645	\$	8,645	
Direct Support/Indirect Cost (7300-7399)	\$	(490,194)	\$	(562,086)	\$	(405,305)	
Other Adjustments		1 - Carlos	\$	я	\$	-	
TOTAL EXPENDITURES	\$	122,283,995	\$	120,054,048	\$	121,405,553	
OTHER FINANCING SOURCES/USES			Stere -		L.C	and a strength of the	
Transfers In and Other Sources (8910-8979)	\$	1,000,000	\$	1,000,000	5	1,000,000	
Transfers Out and Other Uses (7610-7699)	\$	1,348,561	\$	575,000	\$	575,000	
Contributions (8980-8999)	\$	-	\$		\$	-	
OPERATING SURPLUS (DEFICIT)*	\$	(5,512,803)	\$	(5,401,800)	\$	(4,967,954)	
					and the second	10 110 000	
BEGINNING BALANCE	\$	23,433,892	\$	17,921,089	\$	12,519,289	
Prior-Year Adjustments/Restatements (9793/9795)	\$	- 1		AL - 1997-1997			
CURRENT-YEAR ENDING BALANCE	\$	17,921,089	\$	12,519,289	\$	7,551,335	
COMPONENTS OF ENDING BALANCE:	2.54		(如1)7~ 风影光了:	and the second			
Reserved Amounts (9711-9740)	\$	50,000	\$	50,000	\$	50,000	
Reserved for Economic Uncertainties (9770)	\$	3,708,976	\$	3,618,871	\$	3,659,417	
Board Designated Amounts (9775-9780)	\$	-	\$	-	\$	-	
Unappropriated/Undesignated Amounts (9790)	\$	14,162,113	\$	8,850,417	\$	3,841,918	
*NL+ Incomes (Decements) in Fund Balance				ounts must be			

*Net Increase (Decrease) in Fund Balance

NOTE: 9790 amounts must be positive

I. IMPACT OF PROPOSED AGREEMENT ON UNRESTRICTED RESERVES

1. State Reserve Standard

			2007-08		2008-09		2009-10
a.	Total Expenditures, Transfers Out, and Uses (Including Cost of Proposed Agreement)	\$	123,632,556	\$	120,629,048	\$	121,980,553
b.	Less: Special Education Pass-Through Funds	\$	-	\$	-	\$	-
c.	Net Expenditures, Transfers Out, and Uses	\$	123,632,556	\$	120,629,048	\$	121,980,553
d.	State Standard Minimum Reserve Percentage for this District Enter percentage:		3.00%		3.00%		3.00%
	State Standard Minimum Reserve Amount for this District (For districts with less than 1,001 ADA, this is the greater of Line a, times Line b. or	Φ	2 702 077	¢	2 < 10 971	¢	2 650 417
e.	\$50,000)	\$	3,708,977	\$	3,618,871	\$	3,659,417

2. Budgeted Unrestricted Reserve (After Impact of Proposed Agreement)

<u> </u>	General Fund Budgeted Unrestricted			
a.	Designated for Economic Uncertainties (9770)	\$ 3,708,976	\$ 3,618,871	\$ 3,659,417
	General Fund Budgeted Unrestricted			
b.	Unappropriated/Undesignated Amount (9790)	\$ 12,604,217	\$ 8,850,418	\$ 3,841,918
	Special Reserve Fund (Fund 17) Budgeted			
c.	Designated for Economic Uncertainties (9770)	\$ -	\$ -	\$ -
	Special Reserve Fund (Fund 17) Budgeted			
d.	Unappropriated/Undesignated Amount (9790)	\$ -	\$ 	\$
e.	Total Available Reserves	\$ 16,313,194	\$ 12,469,289	\$ 7,501,334
f.	Reserve for Economic Uncertainties Percentage	13.19%	10.34%	 6.15%

2007-08 2008-09 2009-10

3. Do unrestricted reserves meet the state minimum reserve amount?

Yes	X	No
Yes Yes Yes	X	No
Yes	X	No

If no, how do you plan to restore your reserves?

5. Does the Total Compensation Increase/(Decrease) on Page 1, Section A, #5 agree with the Total Increase/(Decrease) for all funds as a result of the settlement(s)? Please explain any variance.

\$ 1,510,702
\$ (1,417,217)
\$ (6,705)
\$ (80,878)
\$
\$ (5,903)
\$
\$ (1,510,702)
\$ \$ \$ \$ \$

Variance <u></u>-

Variance Explanation:

6. Will this agreement create or increase deficit financing in the current or subsequent years?

"Deficit Financing" is defined to exist when a fund's expenditures and other financing uses exceed its revenues and other financing sources in a given year. If a deficit is shown below, provide an explanation and any deficit reduction plan, as necessary.

General Fund Combined	Su	plus/(Deficit)	(Deficit) %	Deficit primarily due to:
2007-08 Surplus/(Deficit) before settlement(s)?	\$	(6,010,315)	(4.92%)	Personnel Cost
2007-08 Surplus/(Deficit) after settlement(s)?	\$	(5,512,803)	(4.46%)	Negotiated 3% salary increase
2008-09 Surplus/(Deficit) after settlement(s)?	\$	(5,401,800)	(4.48%)	RL Deficit Factor, Step & Column
2009-10 Surplus/(Deficit) after settlement(s)?	\$	(4,967,954)	(4.07%)	RLDeficitFactor,Step&Column,Compression

Deficit Reduction Plan (as necessary):

District will either increase enrollment or decrease projected certificated FTE.

7. Please include any additional comments and explanations as necessary:

J. SALARY NOTIFICATION REQUIREMENT

The following section is applicable and should be completed when any salary and benefit negotiations are settled after the district's final budget has been adopted.

Comparison of Proposed Agreement to Change in District Base Revenue Limit

	2006-07	2007-08	2008-09	2009-10
a. Prior-Year Base Revenue Limit (BRL) per ADA (enter BRL per ADA)	\$ 5,319.84	\$ 5,627.84	\$ 5,879.84	\$ 6,167.84
Plus: COLA (enter amount per ADA)	\$ 308.00	\$ 252.00	\$ 288.00	\$ 183.00
Plus: 2006-07 Equalization Aid (enter amount per ADA)	-			
b. Current-Year BRL per ADA:	\$ 5,627.84	\$ 5,879.84	\$ 6,167.84	\$ 6,350.84
c. Change in BRL per ADA: (b) minus (a)	\$ 308.00	\$ 252.00	\$ 288.00	\$ 183.00
d. Percentage Change in BRL per ADA: (c) divided by (a)	5.790%	4.478%	4.898%	2.967%
e. Total Compensation Percentage Increase (enter from Page 1, Section A, #5)	5.00%	3.000%	0.000%	0.000%
f. Proposed agreement is within/exceeds change in BRL:	Within	Within	,	,

Revised June 2007 Division of Business Advisory Services Los Angeles County Office of Education

K. CERTIFICATION NO. 1: CERTIFICATION OF THE DISTRICT'S ABILITY TO MEET THE COSTS OF THE COLLECTIVE BARGAINING AGREEMENT

This disclosure document is intended to assist the district's Governing Board in determining whether the district can meet the costs incurred under the tentative Collective Bargaining Agreement in the current and subsequent years. This certification page should be signed by the Superintendent and Chief Business Official at the time of public disclosure. The absence of one or both of the signatures should serve as a "red flag" to the district's Governing Board.

In accordance with the requirements of Government Code Section 3547.5, the Superintendent and Chief Business Official of the Santa Monica-Malibu Unified School District, hereby certify that the District can meet the costs incurred under this Collective Bargaining Agreement during the term of the agreement from July 1, 2007 to June 30, 2008.

Board Actions

The board actions necessary to meet the cost of the agreement in each year of its term are as follows:

Current Year

Budget Adjustment Increase/(Decrease)		
\$	2,139,486	
\$	1,470,318	
\$	669,168	
Budg	Budget Adjustment	
Increase/(Decrease)		
\$	-	
\$	-	
\$		
	Incre <u>\$</u> <u>\$</u> Budg	

Budget Revisions

If the district does not adopt and submit within 45 days all of the revisions to its budget needed in the current year to meet the costs of the agreement at the time of the approval of the proposed collective bargaining agreement, the county superintendent of schools is required to issue a qualified or negative certification for the district on its next interim report.

Assumptions

See attached page for a list of the assumptions upon which this certification is based.

Certifications

I hereby certify

____ I am unable to certify

District Superintendent (Signature)

___ I hereby certify

I am unable to certify

Date

Chief Business Official (Signature) Date

Special Note: The Los Angeles County Office of Education may request additional information, as necessary, to review the district's compliance with requirements. Revised June 2007

Division of Business Advisory Services Los Angeles County Office of Education

Public Disclosure of Proposed Collective Bargaining Agreement

Page 9a

SANTA MONICA-MALIBU UNIFIED SCHOOL DISTRICT

Assumptions and Explanations (enter or attach documentation)

The assumptions upon which this certification is made are as follows:

RL ADA	11,360
RL ADA GROWTH/(DECREASE)	(216)
RL DEFICIT FACTOR FOR FY 2007-2008	.5%
BASE REVENUE LIMIT FOR FY 2007-2008	\$5,879.84
COLA ADD-ON ADA FOR FY 2007-2008	\$ 252.00
NO COLA WAS PROJECTED FOR FEDERAL REVENUE	
FEDERAL & STATE SPECIAL EDUCATION FACTOR PER ADA + 07-08 nps	\$_377.51
COLA FOR CATEGORICAL PROGRAMS	4.53%
LOTTERY REVENUE AMOUNT/ADA	\$ 143.00
RL DEFICIT FACTOR FOR FY 2008-2009 & 2009-2010	6.99%

3% INCREASE ON CERTIFICATED SALARY SCHEDULES DUE TO TENTATIVE SETTLEMENT WITH SMMCTA REDUCTION OF WORKERS' COMPENSATION RATE FROM 4% TO 2% DEFERRED MAINTENANCE CONTRIBUTION WAS INCREASED FROM \$500,000 TO \$523,561 2% CERTIFICATED STEP & COLUMN FOR FISCAL YEAR 2008-09 & 2009-10 CERTIFICATED SALARY COMPRESSION FROM STEP 21 TO 18 IN FISCAL YEAR 2009-2010 TRANSFER FROM FUND 21 TO FUND 01 WAS INCREASED TO \$1,000,000 FROM \$500,000 REDUCTIONS BASED ON GOVERNOR'S PROPOSED BUDGET BUDGETED THE LOCAL REVENUE FROM THE CITY OF SANTA MONICA IN THE AMOUNT OF \$7.2 MILLION, AN INCREASE OF \$490,916

Concerns regarding affordability of agreement in subsequent years (if any):

L. CERTIFICATION NO. 2

The disclosure document must be signed by the district Superintendent at the time of public disclosure and by the President or Clerk of the Governing Board at the time of formal board action on the proposed agreement.

The information provided in this document summarizes the financial implications of the proposed agreement and is submitted to the Governing Board for public disclosure of the major provisions of the agreement (as provided in the "Public Disclosure of Proposed Collective Bargaining Agreement") in accordance with the requirements of AB 1200 and Government Code Section 3547.5.

SANTA MONICA-MALIBU UNIFIED SCHOOL DISTRICT District Name

> District Superintendent (Signature)

Date

Jan Maez

Contact Person

(310) 450-8338 ext/ 268

Phone

After public disclosure of the major provisions contained in this summary, the Governing Board

at its meeting on _____, took action to approve the proposed agreement with the

_____ Bargaining Unit(s).

President (or Clerk), Governing Board (Signature) Date

Special Note: The Los Angeles County Office of Education may request additional information, as necessary, to review the district's compliance with requirements.

TO: BOARD OF EDUCATION

- FROM: DIANNE TALARICO / JANECE L. MAEZ / VIRGINIA I. HYATT
- RE: PLANNING OF THE OLYMPIC FACILITY MEASURE "BB" FACILITIES DESIGN

DISCUSSION ITEM NO. D.04

During the Board Meeting of October 18, 2007, the Board of Education directed staff to implement a plan to remove Special Ed classrooms, Occupational Therapy, Physical Therapy, Child Care classrooms, and offices from the Olympic facility to an alternate site. As the programming and schematic design process is underway, it is crucial that the board direct staff to inform the architectural firms of this additional scope to their services as quickly as possible.

Purpose:

- Determine if the Special Ed and Child Care facilities at the Olympic/Pine Street locations are to be relocated under the Measure "BB" program and/or future programs
- Determine which sites are to be developed
- Discuss funding options
- Direct staff to inform architects of additional scope

History:

During the October 18, 2007, Board of Education meeting, the board requested that staff find alternate locations for Child Care and Special Ed facilities located on the Olympic Continuation High School site, thus enabling the development of the Olympic site as an expanded Continuation High School program, a possible Small School Learning Community, or other future uses. Also, the Measure "BB" Advisory Committee recommended that the board adopt a policy that Child Development Services receives first opportunity to use appropriate classroom space as it becomes available at elementary school sites. \$6 million dollars was allocated between the Washington West/East and the Olympic sites.

Due to state licensing requirements and the unique needs for both the Child Care and Special Ed programs, there are no "ready made" areas for these programs available in district facilities as they currently exist. Currently, both of these programs are impacted districtwide.

During the April 25, 2007, Board of Education meeting, a Discussion Item D.03 concerning revised facility standards was presented to the board for review based upon a Needs Assessment from the Facility Master Planning process. A recommendation resulted from the planning process that an expanded suite of rooms be built to accommodate both the Special Ed and Child Care programs in the district. This template contained Occupational Therapy (OT), Physical Therapy (PT), office, testing, and classroom spaces at the elementary level with an expanded program at the secondary school level.

The preliminary draft Facilities Master Plan went further to discuss that, ideally, the specialized suite of teaching and support spaces should be located at one of the Malibu elementary schools and at two sites in Santa Monica, preferably one north side and one south side location. The sites were not identified in the FMP, but programmatically, the sites most suited for this purpose would be McKinley, Roosevelt, Rogers, or Grant in the Santa Monica area and Cabrillo Elementary in Malibu. McKinley, Roosevelt, and Cabrillo have scope in the Measure "BB" program that could be expanded or revised to contain this suite of rooms. Grant and Rogers would be more difficult to design in the Phase I scope of the Draft Master Plan. No dollars have been allocated in the Measure "BB" scope to design these rooms during programming and schematic design.

Funding Options:

As no funding has been allocated to relocate these programs from the Olympic site, a budget would have to be approved for planning to begin. Determining how many locations would be included in the Measure "BB" scope would refine the level of funding required. Currently, there are three (3) Special Ed classrooms, four (4) Pre-schools rooms, one (1) OT/PT room, and office space. These are funding options:

- Use dollars from the Olympic / Washington West/East allocation
- Use dollars from the unallocated Measure "BB" program

**** **** **** **** ****

Board Member Mechur asked where Special Education child care classes could be located. Director Abdo said that if a new location was found for the CDS offices, the existing office space could be converted to classrooms.

Board Member Pye requested the number of Special Education classrooms and students at each site.

Board Member Wisnicki conveyed her belief that the board needs to better understand the bigger picture before taking action. TO: BOARD OF EDUCATION

FROM: DIANNE TALARICO / TIMOTHY R. WALKER / MICHAEL D. MATTHEWS

RE: REVISE POLICY 4119.11 - SEXUAL HARASSMENT (PERSONNEL) AND POLICY 5145.7 - SEXUAL HARASSMENT (STUDENTS)

DISCUSSION NO. D.05

It is recommended that the Board of Education revise Board Policy 4119.11 - Sexual Harassment (Personnel) and Board Policy 5145.7 - Sexual Harassment (Students). These revisions are recommended by CSBA and the California State Department of Education.

Attachment:

- Board Policy 4119.11 Sexual Harassment (Personnel)
- Board Policy 5145.7 Sexual Harassment (Students)

New text in <u>underline</u> Deleted text in strikeout

NUMBER	ARTICLE	TITLE
4119.11	Personnel	Sexual Harassment

SUBTOPIC		POLICY	REGULATION	EXHIBIT	
Health a	nd	Safety	Х		

DETAIL

Sexual harassment by any employee toward any other person shall not be tolerated in the work environment. The Board of Education considers sexual harassment to be a major offense which may result in disciplinary action or dismissal of the offending employee.

Pursuant to Education Code 212.5 "sexual harassment" means unwelcome sexual advances, requests for sexual favors and other verbal, visual or physical conduct of a sexual nature, made by someone from or in the work or educational setting, under any of the following conditions.

- A. When submission to the conduct is explicitly or implicitly made a term or a condition of an individual's employment, status or promotion.
- B. When submission to, or rejection of, the conduct by the individual is used as the basis of employment or academic decisions affecting the individual.
- C. When the conduct has the purpose or effect of having a negative impact upon the individual's work performance or of creating an intimidating, hostile or offensive work environment.
- D. When submission to, or rejection of, the conduct by the individual is used as the basis for any decision affecting the individual regarding benefits, services, honors, programs or other available activities.

An employee who feels that he/she is being harassed is encouraged to immediately report such incident to his/her immediate supervisor without fear of reprisal. The immediate supervisor shall take the following investigative/corrective actions:

A. All supervisors or managers shall immediately report any evidence of sexual harassment or complaints regarding sexual harassment made to them to the Director-Classified Personnel or Assistant Superintendent, Personnel.

- B. All supervisors or managers shall, within three working days, investigate any incident of alleged sexual harassment reported to them.
- C. All supervisors or managers shall immediately report in writing the results of any investigation of sexual harassment, including recommended corrective or disciplinary action to be taken, to the Director-Classified Personnel or the Assistant Superintendent, Personnel.
- D. Under no circumstances shall an employee of the district who believes that he or she has been the victim of sexual harassment be required to first report that harassment to a supervisor if the supervisor is the individual who has done the harassing. An employee who has a claim of sexual harassment to file against an immediate supervisor shall contact the supervisor's immediate supervisor or the Superintendent of Schools.
- E. All supervisors or managers are required to maintain confidentiality in investigating any claims of alleged harassment.
- F. All supervisors or managers shall follow up within one month any reported incident of sexual harassment to determine whether the victim has been subject to any further forbidden conduct.

Sexual Harassment

The Governing Board prohibits sexual harassment of district employees and job applicants. The Board also prohibits retaliatory behavior or action against district employees or other persons who complain, testify or otherwise participate in the complaint process established pursuant to this policy and administrative regulation.

The Superintendent or designee shall take all actions necessary to ensure the prevention, investigation, and correction of sexual harassment, including but not limited to:

- 1. Providing training to employees in accordance with law and administrative regulation
- 2. Publicizing and disseminating the district's sexual harassment policy to staff
- 3. Ensuring prompt, thorough, and fair investigation of <u>complaints</u>
- 4. Taking timely and appropriate corrective/remedial action(s), which may require interim separation of the

complainant and the alleged harasser and subsequent monitoring of developments

All complaints and allegations of sexual harassment shall be kept confidential to the extent necessary to carry out the investigation or to take other subsequent necessary actions. (5 CCR 4964)

Any district employee or job applicant who feels that he/she has been sexually harassed or who has knowledge of any incident of sexual harassment by or against another employee, a job applicant or a student, shall immediately report the incident to his/her supervisor, the principal, district administrator or Superintendent.

A supervisor, principal or other district administrator who receives a harassment complaint shall promptly notify the Superintendent or designee.

Complaints of sexual harassment shall be filed in accordance with AR 4031 - Complaints Concerning Discrimination in Employment. An employee may bypass his/her supervisor in filing a complaint where the supervisor is the subject of the complaint.

Any district employee who engages or participates in sexual harassment or who aids, abets, incites, compels, or coerces another to commit sexual harassment against a district employee, job applicant, or student is in violation of this policy and is subject to disciplinary action, up to and including dismissal.

REFERENCE

Legal Reference: EDUCATION CODE 200-262.4 Prohibition of discrimination on the basis of sex GOVERNMENT CODE 12900-12996 Fair Employment and Housing Act, especially: 12940 Prohibited discrimination 12950.1 Sexual harassment training LABOR CODE 1101 Political activities of employees 1102.1 Discrimination: sexual orientation CODE OF REGULATIONS, TITLE 2 7287.8 Retaliation CODE OF REGULATIONS, TITLE 5 4900-4965 Nondiscrimination in elementary and secondary education programs receiving state financial assistance UNITED STATES CODE, TITLE 42 2000d-2000d-7 Title VI, Civil Rights Act of 1964 2000e-2000e-17 Title VII, Civil Rights Act of 1964, as amended 2000h-2-2000h-6 Title IX, 1972 Education Act Amendments CODE OF FEDERAL REGULATIONS, TITLE 34 106.9 Dissemination of policy COURT DECISIONS Department of Health Services v. Superior Court of California, (2003) 31

Cal.4th 1026 Faragher v. City of Boca Raton, (1998) 118 S.Ct. 2275 Burlington Industries v. Ellreth, (1998) 118 S.Ct. 2257 Gebser v. Lago Vista Independent School District, (1998) 118 S.Ct. 1989 Oncale v. Sundowner Offshore Serv. Inc., (1998) 118 S.Ct. 998 Meritor Savings Bank, FSB v. Vinson et al., (1986) 447 U.S. 57

MANAGEMENT RESOURCES

OFFICE OF CIVIL RIGHTS AND NATIONAL ASSOCIATION OF ATTORNEYS GENERAL Protecting Students from Harassment and Hate Crime, January, 1999 WEB SITES California Department of Fair Employment and Housing: http://www.dfeh.ca.gov Equal Employment Opportunity Commission: http://www.eeoc.gov U.S. Department of Education, Office of Civil Rights: http://www.ed.gov/offices/OCR

ADOPTED		REVISED	CSBA DATE
February 11,	1992	XXXXXXXXXXXXXX	July 2005
repracing in,	1992	XX	

New text in <u>underline</u> Deleted text in strikeout

NUMBER	ARTICLE	TITLE	
5145.7	STUDENTS	Sexual	Harassment
SUBTOPIC	POLICY	REGULATION	EXHIBIT
Welfare	X		

DETAIL

The Board of Education prohibits sexual harassment of any student by any person. Teachers shall discuss this policy with their students in age-appropriate ways and students will be taught that they need not endure any form of sexual harassment.

Any student who engages in sexual harassment may be subject to disciplinary action up to and including expulsion. Any employee who permits or engages in sexual harassment may be subject to disciplinary action up to and including dismissal.

The Board expects students and/or staff to report incidents of sexual harassment as soon as possible to the principal or to a responsible member of the staff who will help the complainant make a formal complaint. The complainant will be given a copy of AR 1312.3 - Uniform Complaint Procedures. Complaints of harassment can be filed in accordance with these procedures.

The district prohibits retaliatory behavior against any complainant or any participant in the complaint process. Each complaint of sexual harassment shall be promptly investigated in a way that respects the privacy of all parties concerned.

The Governing Board is committed to maintaining an educational environment that is free from harassment. The Board prohibits sexual harassment of students by other students, employees or other persons, at school or at school-sponsored or schoolrelated activities. The Board also prohibits retaliatory behavior or action against persons who complain, testify, assist or otherwise participate in the complaint process established pursuant to this policy and the administrative regulation.

Instruction/Information

The Superintendent or designee shall ensure that all district students receive age-appropriate instruction and information on sexual harassment. Such instruction and information shall include:

- 1. What acts and behavior constitute sexual harassment, including the fact that sexual harassment could occur between people of the same gender
- 2. A clear message that students do not have to endure sexual harassment

- 3. Encouragement to report observed instances of sexual harassment, even where the victim of the harassment has not complained
- 4. Information about the person(s) to whom a report of sexual harassment should be made

Complaint Process

Any student who feels that he/she is being or has been subjected to sexual harassment shall immediately contact his/her teacher or any other employee. A school employee to whom a complaint is made shall, within 24 hours of receiving the complaint, report it to the principal or designee.

Any school employee who observes any incident of sexual harassment involving a student shall report this observation to the principal or designee, whether or not the victim files a complaint.

In any case of sexual harassment involving the principal or any other district employee to whom the complaint would ordinarily be made, the employee who receives the student's report or who observes the incident shall report to the nondiscrimination coordinator or the Superintendent or designee.

The principal or designee to whom a complaint of sexual harassment is reported shall immediately investigate the complaint in accordance with administrative regulation. Where the principal or designee finds that sexual harassment occurred, he/she shall take prompt, appropriate action to end the harassment and address its effects on the victim. The principal or designee shall also advise the victim of any other remedies that may be available. The principal or designee shall file a report with the Superintendent or designee and refer the matter to law enforcement authorities, where required.

Disciplinary Measures

Any student who engages in sexual harassment of anyone at school or at a school-sponsored or school-related activity is in violation of this policy and shall be subject to disciplinary action. For students in grades 4 through 12, disciplinary action may include suspension and/or expulsion, provided that in imposing such discipline the entire circumstances of the incident(s) shall be taken into account.

Record-Keeping

The Superintendent or designee shall maintain a record of all reported cases of sexual harassment to enable the district to monitor, address and prevent repetitive harassing behavior in its schools. All complaints and allegations of sexual harassment shall be kept confidential except as necessary to carry out the

REFERENCE EDUCATION CODE 200-262.4 Prohibition of discrimination on the basis of sex 48900.2 Additional grounds for suspension or expulsion; sexual harassment 48904 Liability of parent/guardian for willful student misconduct 48980 Notice at beginning of term CIVIL CODE 51.9 Liability for sexual harassment; business, service and professional relationships 1714.1 Liability of parents/guardians for willful misconduct of minor CODE OF REGULATIONS, TITLE 5 4900-4965 Nondiscrimination in elementary and secondary education programs receiving state financial assistance UNITED STATES CODE, TITLE 20 1681-1688 Title IX, Discrimination UNITED STATES CODE, TITLE 42 2000d-2000d-7 Title VI, Civil Rights Act of 1964 UNITED STATES CODE, TITLE 42 2000e-2000e-17 Title VII, Civil Rights Act of 1964 as amended CODE OF FEDERAL REGULATIONS, TITLE 34 106.1-106.71 Nondiscrimination on the basis of sex in education programs COURT DECISIONS Reese v. Jefferson School District, (2001) 208 F.3d 736 Davis v. Monroe County Board of Education, (1999) 526 U.S. 629 Gebser v. Lago Vista Independent School District, (1998) 118 S.Ct. 1989 Nabozny v. Podlesny, (1996, 7th Cir.) 92 F.3d 446 Doe v. Petaluma City School District, (1995, 9th Cir.) 54 F.3d 1447 Oona R.-S. etc. v. Santa Rosa City Schools et al, (1995) 890 F.Supp. 1452 Rosa H. v. San Elizario Ind. School District, (W.D. Tex. 1995) 887 F. Supp. 140, 143 Clyde K. v. Puyallup School District #3, (1994) 35 F.3d 1396 Patricia H. v. Berkeley Unified School District, (1993) 830 F.Supp. 1288 Franklin v. Gwinnet County Schools, (1992) 112 S. Ct. 1028 Kelson v. City of Springfield, Oregon, (1985, 9th Cir.) 767 F.2d 651

MANAGEMENT RESOURCES

OFFICE OF CIVIL RIGHTS AND NATIONAL ASSOCIATION OF ATTORNEYS GENERAL Protecting Students from Harassment and Hate Crime: A Guide for Schools, January 1999 OFFICE OF CIVIL RIGHTS' PUBLICATIONS Revised Sexual Harassment Guidance, January 2001 Sexual Harassment Guidance, March 1997 WEB SITES OCR: http://www.ed.gov/offices/OCR

ADOPTED REVISED

March	28,	1993	XXXXXX

|--|

November 2001

INFORMATION ITEMS

TO: BOARD OF EDUCATION

02/07/08

FROM: DIANNE TALARICO / CHIUNG-SALLY CHOU / MAUREEN BRADFORD

RE: SUPPLEMENTAL TEXTBOOKS

INFORMATION ITEM NO. I.01

It is recommended that the textbooks listed below be adopted for the Santa Monica-Malibu Unified School District.

COMMENT: In accordance with the Board of Education policy, the textbook(s) listed below will be on public display for the next two weeks in the Educational Services Department at 1638 17th Street, Santa Monica, CA 90405.

WRITE TRAITS CLASSROOM KITS, by Great Source Education Group, for McKinley, grades K-5 for Language Arts: Writing. Adoption requested by Irene Gonzalez.

BON VOYAGE GLENCOE FRENCH 1, written by Conrad Schmitt, for Samohi, grades 9-12 for French. Adoption requested by Kelly Bates.

CAREERS IN FOCUS! FAMILY & CONSUMER SCIENCES -TEACHERS RESOURCE GUIDE, written by Lee Jackson, for Olympic High, grades 11-12 for Careers in Focus. Adoption requested by Janie Gates.

CAREERS IN FOCUS! FAMILY & CONSUMER SCIENCES -STUDENT ACTIVITY GUIDE, written by Lee Jackson, for Olympic High, grades 11-12 for Careers in Focus. Adoption requested by Janie Gates.

THE ATTITUDE ADVANTAGE-TEACHERS EDITION, written by Rosemary T. Truehling, PhD. & Roberta Moore, for Olympic High, grades 11-12 for Life Management & Attitudes. Adoption requested by Janie Gates.

ATTACHMENTS

Board of Education Meeting MINUTES: February 7, 2008

ATTACHMENTS

- Document: DecisionInsight "Enrollment Projections Analysis - Fall 2008"
- <u>Document</u>: Decision Insight "Enrollment Projections Moderate"
- <u>Document</u>: Decision Insight "Enrollment Projections -Conservative"
- Presentation: "Santa Monica-Malibu Unified School District
 2008 Enrollment Forecast Report"
- Presentation: "Santa Monica-Malibu Unified School District
 Permit Trends: '02-'03 through '07-'08"

SANTA MONICA-MALIBU UNIFIED SCHOOL DISTRICT

FINAL REPORT - SECTION 4

ENROLLMENT PROJECTIONS ANALYSIS – FALL 2008

RECENT HISTORICAL CHANGES IN ENROLLMENT

Familiarity with recent historical enrollment patterns and trends establishes the foundation for understanding projected enrollment.

Enrollment Changes in the Most Recent Four Year period

Percentages in the table below compare the current year enrollment to that of three years ago.

4 Year History Change		
Kindergarten	98%	
Gr K-5	95%	
Gr 6-8	86%	
Gr 9-12	92%	
District	93%	



Kindergarten Impact

Kindergarten enrollment is often the most significant driver of overall future district-wide enrollment. A trend at Kindergarten from year to year, or a trend in the difference between the district's graduating cohort in a given year and the Kindergarten cohort the subsequent year, will eventually be reflected in the total district enrollment count.

In general, Kindergarten enrollment over the past three years has been relatively stable. At the same time, the difference between the graduating cohort and the incoming cohort has been relatively stable. [More details: Enrollment History > District-wide > History Years Enrollment]

Percent Change from Previous Year						
2005 2006 2007						
Kindergarten	101%	95%	102%			
Grade 12 to K'tn	74%	78%	84%			
Total K-12	97%	97%	99%			

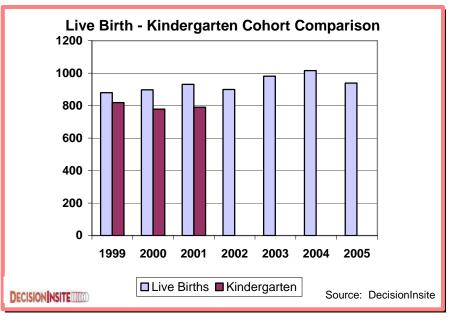
Fig	ure	4-2
· · · · · · · · ·		

Live Birth Trends

Live birth trends have an impact in large geographies, and on long range projections. However, often in smaller areas of study, such as a school district, population mobility is often a mitigating if not an overriding factor, thereby reducing the effectiveness of live births as a predictor of enrollment.

In projecting Kindergarten enrollment, live births are given an impact on the early projected years if it is merited based on the historical data. If the live birth trend in the recent five year history is clear, an impact to Kindergarten enrollment is incorporated into the calculations for the out year Kindergarten projections.

The chart below displays in the years shown, cumulative live births in Zip Codes served by the district. The Kindergarten bar on the graph shows the number of Kindergarten students enrolled 5 years later. [More details: Enrollment History > District-wide]





Cohort Impact

A typical cohort of students ages from grade to grade relatively unchanged from the previous year. By contrast, the cohort matriculating from Kindergarten to Grade 1 is a common example of a cohort increase, typically attributable to students returning from a private school Kindergarten.

In the table below, cohort changes with more than a 2% variance from static are marked accordingly. Those with more than a 5% changed are marked as 'Significant'.

Average Cohort Change Past Three Years				
Cohort	Percent	+/-	Significant	
K > 1	99%			
1 > 2	97%			
2 > 3	98%			
3 > 4	100%			
4 > 5	100%			
5 > 6	100%			
6 > 7	103%	++++		
7 > 8	100%			
8 > 9	98%			
9 > 10	98%			
10 > 11	98%			
11 > 12	97%			

Figure 4-4

Incoming Out-of-District Transfer Impact

The number of students served from outside the district boundaries can impact enrollment. It is a factor over which the district may have some control. For the past two years, the number of out-of-district students served annually has been approximately 1,700, and has been declining.

[More details: Enrollment History > District-wide > Out of District]

KEY VARIABLES IN PROJECTING DISTRICT ENROLLMENT

Both a Moderate and a Conservative projection have been generated for the district. The Conservative projections are more suitable for budget planning purposes; the Moderate projections more suitable for facilities planning purposes.

As a matter of standard practice, **DecisionInsite** does not typically include in the Enrollment Projections specialized schools or programs such as Home and Hospital Programs, Community Day Schools or Independent Study Programs. Our work is focused on projecting grade level enrollment for typical schools that are reported to CBEDS.

The variables that distinguish the Conservative projection from the Moderate are described in the table below.

Variable	Conservative Study	Moderate Study
Kindergarten Enrollment Change	3 Year History	4 Year History
Cohort Change	3 Year History	4 Year History
K Enrollment Change Cap	Restricts increasing Kindergarten trends	Constrains upward Kindergarten trends
K Enrollment Change Floor	Allows downward Kindergarten trends	Limits downward Kindergarten trends
Dwelling Units	NA	NA
Student Generation Rates	NA	NA
Incoming Out-of-District Transfers	Assumes declining rate	Assumes declining rate

Figure 4-5

PROJECTED ENROLLMENT CHANGES BY LEVEL

The tables below display the five year district-wide projections by grade level, and allow a comparison to enrollment in the current year. [More details: Projections > District-wide]

Grade	2007	2008	2009	2010	2011	2012
K	790	761	740	727	721	706
1	772	767	738	718	705	698
2	797	755	752	724	704	691
3	775	795	753	748	721	701
4	847	777	797	756	751	723
5	824	842	773	793	752	747
6	849	829	837	771	791	756
7	871	838	817	827	763	781
8	887	851	818	798	807	745
9	904	866	832	797	778	790
10	978	888	850	819	785	763
11	972	942	853	817	788	755
12	1002	936	911	823	789	760
Subtotals:	11268	10846	10472	10118	9853	9614
Pct Chg:	-1.5%	-3.7%	-3.5%	-3.4%	-2.6%	-2.4%

Conservative 5 Year District-wide Projection by Grade Level

Figure 4-10

Grade	2007	2008	2009	2010	2011	2012
К	790	788	788	788	788	780
1	772	778	776	774	774	774
2	797	767	775	772	771	771
3	775	810	781	787	784	783
4	847	789	824	795	802	799
5	824	859	802	836	809	815
6	849	851	877	823	858	836
7	871	854	856	883	832	862
8	887	859	841	844	870	820
9	904	878	851	829	832	862
10	978	896	869	844	824	823
11	972	953	872	846	823	802
12	1002	950	935	853	829	806
Subtotals:	11268	11031	10847	10676	10596	10533
Pct Chg:	-1.5%	-2.1%	-1.7%	-1.6%	-0.8%	-0.6%

Moderate 5 Year District-wide Projection by Grade Level

Figure 4-11

DECISION NSITE

As the following graph illustrates, both projections forecast a significant decline across the 10 year period based upon the historical enrollment trends the district is experiencing.

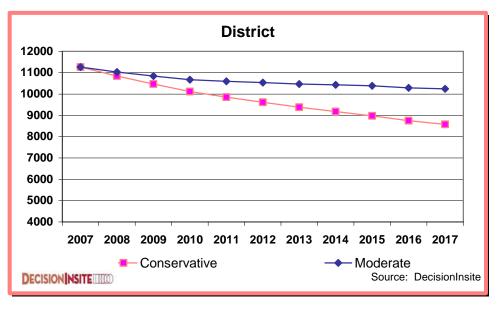


Figure 4-12

The tables below compare the Conservative and Moderate enrollment projections by key grade level groupings.

Projected changes in enrollment at Kindergarten or lower grade level groupings will eventually impact total district enrollment.

Change by Level	Conservative	Moderate
Kindergarten Only	706	780
Change	89%	99%
Gr K-5	4266	4722
Change	89%	98%
Gr 6-8	2282	2518
Change	88%	97%
Gr 9-12	3068	3293
Change	80%	85%
District	9616	10533
Change	85%	93%

5 Year Enrollment Trends: Moderate and Conservative Compared

Figure 4-13

Note that taken together; both studies project a decline at the Kindergarten level.

DECISION NSITE

The table below compares the ten year projections. In the ten year future at Kindergarten, both studies, viewed together, project a significant decline.

Change by Level	Conservative	Moderate
Kindergarten Only	638	742
Change	81%	94%
Gr K-5	3866	4559
Change	80%	95%
Gr 6-8	2016	2480
Change	77%	95%
Gr 9-12	2699	3204
Change	70%	83%
District	8581	10243
Change	76%	91%

10 Year Enrollment Trends: Moderate and Conservative Compared

Figure 4-14

The graphs below compare the Conservative and Moderate enrollment projections by key grade level groupings.

Elementary School Level

The change projected by both studies over the ten year period represents a significant decline. [More details: Projections > Individual School > Projections > All Elementary Schools]

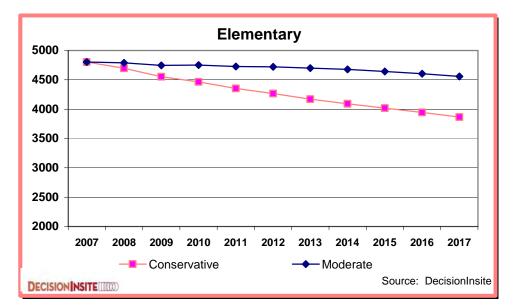
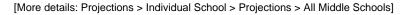


Figure 4-15

Middle School Level

Over the ten year period, projected middle school enrollment shows a significant decline.



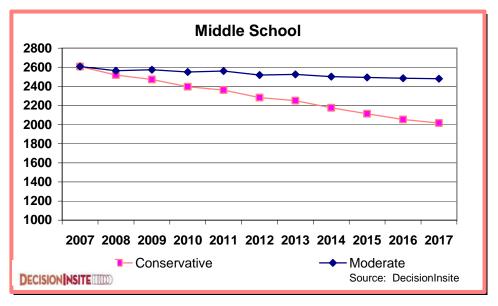


Figure 4-16

High School Level

At the high school level, a significant decline is projected in the ten year future.

[More details: Projections > Individual School > Projections > All High Schools]

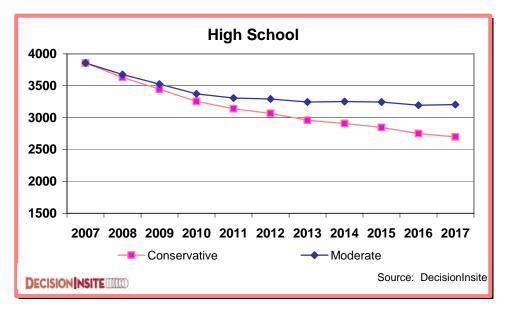


Figure 4-17

Summary of District Projections by Year

The tables below present a more detailed annual view of projected changes by grade level clusters for both the Moderate and Conservative Projections.

The "Pct Previous Year" row represents the percent of the previous year's enrollment in each grade cluster that is projected in the subsequent year.

The 'Five Year Change' row represents the percent change projected over the enrollment five years prior.

Change by Level	2007	2008	2009	2010	2011	2012	2013	2014	2015	2016	2017
Kindergarten Only	790	761	740	727	721	706	692	678	665	651	638
Pct Previous Year	101.5%	96.3%	97.2%	98.2%	99.2%	97.9%	98.0%	98.0%	98.1%	97.9%	98.0%
Five Year Change						89.4%					90.4%
Gr K-5	4805	4697	4553	4466	4354	4266	4171	4091	4018	3945	3866
Pct Previous Year	99.7%	97.8%	96.9%	98.1%	97.5%	98.0%	97.8%	98.1%	98.2%	98.2%	98.0%
Five Year Change						88.8%					90.6%
Gr 6-8	2607	2518	2472	2396	2361	2282	2251	2176	2114	2054	2016
Pct Previous Year	97.3%	96.6%	98.2%	96.9%	98.5%	96.7%	98.6%	96.7%	97.2%	97.2%	98.1%
Five Year Change						87.5%					88.3%
Gr 9-12	3856	3632	3446	3256	3140	3068	2959	2908	2847	2751	2699
Pct Previous Year	98.0%	94.2%	94.9%	94.5%	96.4%	97.7%	96.4%	98.3%	97.9%	96.6%	98.1%
Five Year Change						79.6%					88.0%
District	11268	10847	10471	10118	9855	9616	9381	9175	8979	8750	8581
Pct Previous Year	98.5%	96.3%	96.5%	96.6%	97.4%	97.6%	97.6%	97.8%	97.9%	97.4%	98.1%
Five Year Change						<mark>85.3%</mark>					<mark>89.2%</mark>

Conservative Projection

Figure 4-18

DECISION NSITE

Moderate Projection

Change by Level	2007	2008	2009	2010	2011	2012	2013	2014	2015	2016	2017
Kindergarten Only	790	788	788	788	788	780	772	765	757	749	742
Pct Previous Year	101.5%	99.7%	100.0%	100.0%	100.0%	99.0%	99.0%	99.1%	99.0%	98.9%	99.1%
Five Year Change						98.7%					95.1%
Gr K-5	4805	4791	4746	4752	4728	4722	4701	4677	4644	4605	4559
Pct Previous Year	99.7%	99.7%	99.1%	100.1%	99.5%	99.9%	99.6%	99.5%	99.3%	99.2%	99.0%
Five Year Change						98.3%					<mark>96.5%</mark>
Gr 6-8	2607	2564	2574	2550	2560	2518	2525	2502	2494	2486	2480
Pct Previous Year	97.3%	98.4%	100.4%	99.1%	100.4%	98.4%	100.3%	99.1%	99.7%	99.7%	99.8%
Five Year Change						96.6%					98.5%
Gr 9-12	3856	3677	3527	3372	3308	3293	3244	3254	3246	3195	3204
Pct Previous Year	98.0%	95.4%	95.9%	95.6%	98.1%	99.5%	98.5%	100.3%	99.8%	98.4%	100.3%
Five Year Change						85.4%					97.3%
District	11268	11032	10847	10674	10596	10533	10470	10433	10384	10286	10243
Pct Previous Year	98.5%	97.9%	98.3%	98.4%	99.3%	99.4%	99.4%	99.6%	99.5%	99.1%	99.6%
Five Year Change						93.5%					97.2%

Figure 4-19

District-Wide Projection Tables

The complete district-wide projection table for each study is available on line. Click on the Client Login tab at: <u>http://www.decisioninsite.com</u>. Each district-wide projection has its corresponding set of individual School Projections.

PROJECTING SCHOOL ENROLLMENT

School projections are primarily a function of the proportion of district students who enroll at a given school, modified by intra-district transfers within a given school level that may occur subsequent to initial enrollment, and augmented by inter-district transfer students.

School Draw Impact

A draw rate is the percentage of students who enroll at a particular grade level in a given school from a specified geographic area. Open enrollment among district schools is projected using this concept. Except for changes in school boundaries or other changes in policy, historical draw rates from a given geographic area to a specific school (including out-of-district students) are assumed in the projections.

Intra-district Transfers

Transfers within the district are incorporated into the projections in order to anticipate the movement of students from one district school to another within the same level, e.g., transfer from a neighborhood school to a special school. Recent historical transfer patterns are typically assumed in the projections. [More details: Enrollment History > All Schools > Open Enrollment]

Inter-district Transfers

Transfers into the district by out-of-district students, sometimes referred to as 'permit students', are an integral part of the district and school projections. Recent historical transfer patterns are typically assumed in the projections. [More details: Enrollment History > District-wide > Out of District]

Individual School Projection Tables

The complete set of individual school projection tables for each study is available on line.

[More details: Projections > All Schools > Projections]

School Locator

School Locator is a web-based service to DecisionInsite clients. This service allows internet users to enter an address, and find out which district schools are assigned to serve them. Housed on the DecisionInsite server, but accessed through the District's web site. The internet link for the next school year is http://di.decisioninsite.com/Locator.aspx?StudyID=8245. Specialized login users have access to customize the messages seen by those accessing the web site.

NOTE: All projections are based on assumptions, and when read or shared are best prefaced with the phrase, "Based on these assumptions....", or "Based on these historical trends...." Particularly for projections more than 5 years out, "Enrollment Trend" is a far more accurate descriptor.

Impact of the Projections on School Capacity

Facility challenges, if any, may manifest differently in the Moderate or Conservative projections. Because school capacity data has not yet been entered into the system, all schools are shown as exceeding capacity.

[More details: Projections > All Schools > Over Capacity]

The table below lists the five schools that are projected to experience the most change in enrollment in the 5 year future based on the Moderate projection.

[More details: Projections > All Schools >Ten Percent Change]

School	Five Year Percent Change	Ten Year Percent Change
Malibu High	-32%	-43%
Malibu 6-8	-25%	-24%
Will Rogers Elementary	-22%	-30%
Grant Elementary	-21%	-29%
McKinley Elementary	-19%	-25%

Figure 4-20

Impact of SDC Students on Capacity

Relative to the impact of SDC students on school capacity, note that SDC students are not included in the grade level counts, but are included in the capacity calculation as taking up one seat each.

Analyzing/Studying/Reviewing the Enrollment Projections

The projections of district and school enrollment are based on a complex mix of historical data, the projection of recent trends, and specific assumptions regarding the future. At **DecisionInsite**, we strongly encourage our clients to actively engage with the data with the aim of understanding them better, refining them further, and using the results to inform decisions about to be made. We believe increased effectiveness for both the district and **DecisionInsite** comes with increased dialogue, and we welcome the interaction.

Graphs or tables may be copied from the PDF version of this document using the Snapshot Tool inside PDF Reader. Please do not hesitate to contact **DecisionInsite** regarding any questions or suggestions that may arise regarding these studies.

Respectfully Prepared and Submitted by

The DecisionInsite Team

February 5, 2008

MODERATE

Projections (SMM08Mod)

Change Study Projections Enrollment History Residential Demographics Thematic Maps Student Plot Custom Plot

Logout **?Help**

View District	Projectio	ns												
All Schools			Pos	st-Transi	er	View	School P	rojections						
II School Pos	t-Trans	for												
Edison Eleme		SICI												
Grade	2004	2005	2006	2007	2008	2009	2010	2011	2012 2	2013	2014	2015	2016	2017
К	59	79	78	80	77	76	75	74	73	73	72	71	70	70
1	78	65	76	76	80	78	76	75	74	74	73	72	71	71
2	71	71	59	74	75	79	77	75	74	73	73	72	71	70
3	66	66	66	56	75	76	81	78	77	75	75	74	73	73
4	60	57	60	64	57	76	77	82	79	78	76	76	75	74
5	68	55	56	62	64	57	77	77	82	80	78	77	76	75
Subtotals:	402	393	395	412	428	442	463	461	459	453	447	442	436	433
Pct Chg: SDC:	0	-2.2% 0	0.5% 0	4.3% 0	3.9% 0	3.3% 0	4.8% - 0	·0.4% - 0	- 0.4% 0	1.3% · 0	-1.3% 0	-1.1% 0	-1.4% 0	-0.7% 0
Totals:	402	393	395	412	428	442	463	461	459	453	447	442	436	433
Capacity:	0	0	0	0	0	0	0	0	0	0	0	0	0	0
Open Seats:	-402	-393	-395	-412	-428	-442	-463	-461	-459	-453	-447	-442	-436	-433
ranklin Elem	entarv													
Grade		2005	2006	2007	2008	2009	2010	2011	2012	2013	2014	2015	2016	2017
К	133	136	118	119	118	117	117	116	115	114	11:	3 112	2 11	1 110
1	129	120	138	120	121	120								
2	119	127	133	139	122	124	123							
3	139	127	126	138	137	121	122							
4	130	137	128	128	141	140								
5	117	132	141	131	130	143	142							
Subtotals:	767	779	784	775	769	765	746							
Pct Chg:		1.6%		-1.1%	-0.8%	-0.5%								
SDC: Totals:	20 787	18 797	17 801	17 792	16 785	15 780	13 759							
Capacity:	0	0	0	0	0	0	C) C	0	0 0) (o ()	0 C
Open Seats:	-787	-797	-801	-792	-785	-780	-759	-740	-736	-731	-72	5 -720) -71	4 -707
Grant Elemen	itarv													
Grade		2005	2006	2007	2008	2009	2010	2011	2012	2013	2014	4 2015	5 201	5 2017
K		105	96	92								3 8		2 8
1	110	110	110	99	93	90) 8	8 8	7 8	7 8	6 8	5 8	4 8	3 8
2	107	114	103	112	95	89	8	7 8	5 84	4 8	3 8	3 8	2 8	1 80
3	106	102	113	101	114	97	7 90	0 8	8 80	6 8	5 8	4 8	3 8	3 8
4	106	106	106	109	101	114	1 9 [.]	7 9	C 88	8 8	6 8	5 8	4 8	3 8
5	102	97	107	104	109	102	2 11	5 9	7 90	2 8	8 8	6 8	5 8	4 8
Subtotals:	637	634	635	617	601	580	56	3 53	3 520	51	2 50	6 50	0 49	6 49
Pct Chg:														% -1.2%
SDC: Totals:	23 660	22 656	21 656	23 640								9 1 5 51		8 18 4 508
Capacity:	0	0	0	0	0	() (o c) C	C	0	0	0	0 0
Open Seats:	-660	-656	-656	-640	-623	-602	2 -58	4 -55	3 -540	0 -53	1 -52	5 -51	9 -51	4 -508
ohn Muir Ele	mentar	-v												
Grade	montal	J												
Grade	2004	2005	2006	2007	2008	2009	2010 :	2011 2	012 2	013 2	014 2	015 20)16 2	017

K	63	47	55	48	48	47	47	47	47	46	46	45	45	44
1	45	46	44	51	47	46	46	46	46	46	45	45	44	44
2	54	47	43	40	49	46	45	45	45	45	45	44	44	43
3	58	48	48	43	45	55	51	50	50	50	50	49	49	48
4	48	57	47	60	45	47	58	53	53	52	52	52	51	51
5	59	55	54	50	62	46	49	60	55	54	54	54	54	53
Subtotals:	327	300	291	292	296	287	296	301	296	293	292	289	287	283
Pct Chg:	327	-8.3%	-3%	0.3%	1.4%				1.7%		0.3%			-1.4%
SDC:	24	20	18	16	14	12	10	9	7	7	6	6	6	6
Totals:	351	320	309	308	310	299	306	310	303	300	298	295	293	289
Capacity: Open Seats:	0 -351	0 -320	0 -309	0 -308	0 -310	0 -299	0 -306	0 -310	0 -303	0 -300	0 -298	0 -295	0 -293	0 -289
uan Cabrillo	Elemer	ntary												
Grade	2004	2005	2006	2007	2008	2009	2010	2011	2012	2013	2014	2015	2016	2017
K	52	48	4:					62		61	60	59		58
1	58	51	4(57		59		59	59	58		
2	38	53	44			51	53	54		55	55	54		53
3	51	44	50					53		55	56	55		54
4	60	51	48	3 56	5 47	43	41	55	56	58	59	59	59	58
5	53	63	48	3 49	9 56	48	43	41	55	57	58	59	60	59
Subtotals:	312	310	273			297	307	324	341	345	347	344		339
Pct Chg:	20	-0.6%	-11.9%			1%		5.5%		1.2%				
SDC:	28	14	10			0 297		0 324	0 341	0 345	0 347	0 344		0 339
	340	324							541	545	547	544	545	557
Totals:	340 0	324 0	28:) (0		0	0	0	0	0	0	0
Totals: Capacity: Open Seats:	0 -340	0 -324) (3 -295	0 0	0 -297	0 -307	0 -324	-341	-345	-347	-344	-345	0 -339
Totals: Capacity: Open Seats: AcKinley Elen Grade	0 -340 nentary 2004	0 -324 y 2005	-283 2006	2007	2008 2008	0 -297 2009	0 -307	0 -324 201	-341 1 2012	-345 2 201	-347 3 201	-344 14 201	-345 5 201	-339 16 201
Totals: Capacity: Open Seats: AcKinley Elen Grade K	0 -340 nentary 2004 62	0 -324 y 2005 55	(-283 2006 60) (0 3 -295 2007 61	0 0 -295 2008 60	0 -297 2009 60	0 -307 2010 55	0 -324 201 9 5	-341 1 2012 9 5	-345 2 201 8 {	-347 3 201 58 §	-344 14 201 57	-345 5 201 57	-339 16 201 56
Totals: Capacity: Open Seats: AcKinley Elen Grade K 1	0 -340 nentary 2004 62 60	0 -324 y 2005 55 58	(-283 2006 600 522	2007 61 61) 0 -295 2008 60) 61	0 -297 2009 60 60	0 -307 2010 59 59	0 -324 201 25 25 25	-341 1 2012 9 5 9 5	-345 2 201 8 9 5	-347 3 201 58 5 58 5	-344 14 201 57 58	-345 5 201 57 57	-339 16 20 ⁻ 56 57
Totals: Capacity: Open Seats: AcKinley Elen Grade K 1 2	0 -340 enentary 2004 62 60 72	0 -324 2005 55 58 60	-28: 2006 60 52 59	2007 61 60 59) 0 -295 2008 60 61 9 65	0 -297 2009 60 60 60 60	0 -307 2010 59 59 59 65	0 -324 201 7 5 5 5 6	-341 1 2012 9 5 9 5 5 6	-345 2 201 8 9 5	-347 3 201 58 5 58 5	-344 14 201 57 58	-345 5 201 57	-339 16 201 56
Totals: Capacity: Open Seats: AcKinley Elen Grade K 1	0 -340 nentary 2004 62 60	0 -324 y 2005 55 58	(-283 2006 600 522	2007 61 61) 0 -295 2008 60 61 9 65	0 -297 2009 60 60 60 60	0 -307 2010 59 59 59 65	0 -324 201 7 5 5 5 6	-341 1 2012 9 5 9 5 5 6	-345 2 201 8 5 9 5 4 6	-347 3 201 58 5 58 5 54 6	-344 14 201 57 58 53	-345 5 201 57 57	-339 16 20 ⁻ 56 57
Totals: Capacity: Open Seats: AcKinley Elen Grade K 1 2	0 -340 enentary 2004 62 60 72	0 -324 2005 55 58 60	-28: 2006 60 52 59	2007 61 60 59	0 0 -295 2008 60 61 65 62	0 -297 2009 600 600 600 600 600 600 600 600 600	0 -307 2010 555 555 655 655 655 655 655 655 655 65	0 -324 201 7 5 5 5 6 7 6 9 6	-341 1 2012 9 55 9 55 5 66 8 66	-345 2 201 8 5 9 5 4 6 8 6	-347 3 201 58 5 58 5 54 6 57 6	-344 14 201 57 58 53 53 57 57	-345 57 57 63	-339 16 20 ² 56 57 62
Totals: Capacity: Open Seats: AcKinley Elen Grade K 1 2 3	0 -340 2004 62 60 72 58	0 -324 y 2005 55 58 60 75	2006 60 52 59 65	2) (0 3) -295 2007 61 60 559 69	0 0 -295 2008 60 0 61 9 65 9 62 9 71	0 -297 2009 600 600 600 600 600 600 600 600 600	0 -307 2010 59 59 65 65 66 66 71	0 -324 201 2 5 5 5 5 6 6 2 6 1 7	-341 2012 9 55 9 55 5 66 8 66 1 7	-345 2 201 8 5 9 5 4 6 6 8 6 0 5	-347 3 201 58 5 58 5 58 5 58 5 58 5 57 6 67 6 67 6	-344 14 201 57 58 53 53 57 59	-345 57 57 63 66	-339 16 20 56 57 62 66
Totals: Capacity: Open Seats: AcKinley Elen Grade K 1 2 3 4 5 Subtotals:	0 -340 nentary 2004 62 60 72 58 71	0 -324 y 2005 55 58 60 75 58	2006 60 52 59 65 77	2007 2007 61 60 59 69 69	0 0 -295 2008 60 61 65 62 62 71 74	0 -297 2009 60 60 60 60 60 60 60 60 60 60 60 60 60	0 -307 2010 550 655 655 655 655 655 655 655 655 7 7 7 7	0 -324 201 2 5 5 5 6 6 7 6 1 7 3 7	-341 201 2 9 55 5 66 8 66 1 77 7 7	-345 2 201 8 5 9 5 4 6 6 0 5 7 8 5 8 5 7 8 5 8 7 8 5 7 8 5 7 8 8 8 8 8 8 8 8 8 8 8 8 8 8 8 8 8 8	-347 3 201 58 5 58 5 564 6 57 6 70 6 70 6	-344 14 201 57 58 53 53 57 59 59 59	- 345 57 200 57 57 63 66 66 60 75 60	-339 16 20 56 57 62 66 68
Totals: Capacity: Open Seats: AcKinley Elen Grade K 1 2 3 4 5 Subtotals: Pct Chg:	0 -340 2004 62 60 72 58 71 57 380	0 -324 2005 55 58 60 75 58 72 378 -0.5%	2006 60 52 59 65 777 55 368 -2.6%	2) (0) 3 -295 -295 -295 -61 -60 -55 -65 -65 -65 -65 -65 -65 -65 -65 -65	0 -295 2008 600 -295	0 -297 2009 60 60 60 60 60 60 60 60 60 60 60 60 60	0 -307 2010 5 5 5 5 5 5 5 5 5 5 5 5 5 5 5 5 5 5	0 -324 2 2 5 5 5 5 6 7 6 7 1 3 7 1 3 2 9 2 9	-341 2012 9 55 5 66 8 66 1 77 7 7 9 39 6 -0.59	-345 2 201 8 29 9 29 4 66 8 66 0 7 8 7 3	-347 3 201 58 55 558 55 554 6 557 6 70 6 777 5 77 77 77 77 77 77 77 77 77 7	-344 201 57 58 53 53 53 53 57 59 76 90 3 -0.8	- 345 57 57 57 63 66 66 66 75 75 87 3	-339 56 2 57 4 62 6 66 6 75 5 84 3 3% -0.8
Totals: Capacity: Open Seats: AcKinley Elen Grade K 1 2 3 4 5 Subtotals: Pct Chg: SDC:	0 -340 2004 62 60 72 58 71 57 380 28	0 -324 2005 55 58 60 75 58 72 378 -0.5% 22	2006 60 52 59 65 77 55 368 -2.6% 26	2007 2007 61 60 55 65 65 85 85 407 10.6% 20	0 -295 2008 600 610 650 620 650 620 620 711 74 74 74 74 74 75 74	0 -297 2009 60 60 60 60 60 60 60 60 8 396 0.8% 12	0 -307 2010 550 550 650 650 650 650 650 650 650 65	0 -324 201 2 5 5 5 6 6 7 6 7 3 7 1 3 7 1 3 9 2 9	-341 2012 9 55 9 55 5 66 8 66 1 77 7 7 9 39 -0.5%	-345 2 201 8 5 9 5 4 6 8 6 0 7 7 3 6 -0.8	-347 3 201 58 5 58 5 54 6 57 6 70 6 77 5 94 39 % -1 3	-344 14 201 57 58 53 53 55 59 76 59 76 3 80 3 3 -0.8	- 345 57 57 57 63 66 66 75 75 87 38 38 38 30 10.8	-339 56 57 62 66 68 75 884 3 ³ -0.8
Totals: Capacity: Open Seats: AcKinley Elen Grade K 1 2 3 4 5 Subtotals: Pct Chg:	0 -340 2004 62 60 72 58 71 57 380	0 -324 2005 55 58 60 75 58 72 378 -0.5%	2006 60 52 59 65 777 55 368 -2.6%	2) (0) 3 -295 -295 -295 -61 -60 -55 -65 -65 -65 -65 -65 -65 -65 -65 -65	0 -295 2008 600 610 650 620 640 650 640 74 650 640 74 74 393 -3.4% 15 408	0 -297 2009 60 60 60 60 60 60 60 60 80 60 80 60 80 60 80 60 80 60 80 60 80 60 80 60 80 60 80 80 80 80 80 80 80 80 80 80 80 80 80	0 -307 2010 550 565 665 665 665 665 665 665 665 7 665 7 7 7 7	0 -324 201 2 5 5 5 6 6 7 6 7 3 7 1 3 7 1 3 9 2 9 2 9 2 9 0 40	-341 2012 9 55 9 55 5 66 8 66 1 77 7 7 9 39 -0.59 6 40	-345 2 201 8 5 9 5 4 6 8 6 0 7 7 3 6 -0.8	-347 3 201 58 5 58 5 54 6 57 6 70 6 77 5 94 39 % -1 3	-344 14 201 57 58 53 53 55 59 76 59 76 3 80 3 3 -0.8	- 345 57 57 57 63 66 66 66 75 75 87 38 38 30 3	-339 56 2 57 4 62 6 66 6 75 5 84 3 3% -0.8
Totals: Capacity: Open Seats: AcKinley Elen Grade K 1 2 3 3 4 5 Subtotals: Pct Chg: SDC: Totals: Capacity:	0 -340 2004 62 60 72 58 71 57 380 28 408	0 -324 2005 55 58 60 75 58 72 378 -0.5% 22 400	2006 60 52 59 65 77 55 368 -2.6% 26 394	2007 2007 61 60 59 69 89 89 407 10.6% 20 427	0 -295 2008 600 610 650 620 620 741 743 743 743 74408 0 0 0 0 0 0 0 0 0 0 0 0 0	0 -297 2009 60 60 60 60 60 60 60 60 60 60 80 60 80 60 80 60 80 60 80 60 80 60 80 77 77 80 80 80 80 80 80 80 80 80 80 80 80 80	0 -307 2010 55 55 65 65 65 65 65 65 65 65 7 7 7 7 7	0 -324 9 5 5 5 5 6 6 7 6 7 3 7 1 3 7 1 3 9 29 0 29 0 10 0	-341 2012 9 55 9 55 5 66 8 66 1 77 7 7 9 39 6 -0.59 6 40 0	-345 2 201 8 5 9 5 4 6 8 6 0 7 8 7 7 36 3 0 0 36 0	-347 3 201 58 5 58 5 54 6 57 6 70 6 77 5 70 6 77 5 70 7 39 97 39 0	-344 14 201 57 58 53 57 59 76 59 76 59 70 3 3 0 3 3 0	- 345 57 57 57 63 63 66 69 75 75 87 87 38 90 0 3	-339 16 20 ⁻¹ 56 57 62 - 66 - 66 - 68 - 75 - 84 3 87 3 87 3
Totals: Capacity: Open Seats: AcKinley Elen Grade K 1 2 3 4 5 Subtotals: Pct Chg: SDC: Totals: Capacity: Open Seats:	0 -340 2004 62 60 72 58 71 57 380 28 408 0 -408	0 -324 2005 55 58 60 75 58 72 378 -0.5% 22 400 0 -400	2006 60 52 59 65 77 55 368 -2.6% 26 394 0	2007 2007 61 60 55 65 65 89 10.6% 20 427 0	0 -295 2008 600 610 650 620 620 741 743 743 743 74408 0 0 0 0 0 0 0 0 0 0 0 0 0	0 -297 2009 60 60 60 60 60 60 60 60 60 60 80 60 80 60 80 60 80 60 80 60 80 60 80 77 77 80 80 80 80 80 80 80 80 80 80 80 80 80	0 -307 2010 55 55 65 65 65 65 65 65 65 65 7 7 7 7 7	0 -324 9 5 5 5 5 6 6 7 6 7 3 7 1 3 7 1 3 9 29 0 29 0 10 0	-341 2012 9 55 9 55 5 66 8 66 1 77 7 7 9 39 6 -0.59 6 40 0	-345 2 201 8 5 9 5 4 6 8 6 0 7 8 7 7 36 3 0 0 36 0	-347 3 201 58 5 58 5 54 6 57 6 70 6 77 5 70 6 77 5 70 7 39 97 39 0	-344 14 201 57 58 53 57 59 76 59 76 59 70 3 3 0 3 3 0	- 345 57 57 57 63 63 66 69 75 75 87 87 38 90 0 3	-339 16 20 ⁻¹ 56 57 62 - 66 - 68 - 75 - 84 3 87 3 87 3
Totals: Capacity: Open Seats: AcKinley Elen Grade K 1 2 3 4 5 Subtotals: Pct Chg: SDC: Totals: Capacity: Open Seats: Point Dume E	0 -340 2004 62 60 72 58 71 57 380 28 408 0 -408	0 -324 2005 55 58 60 75 58 72 378 -0.5% 22 400 0 -400	2006 60 52 59 65 777 55 368 -2.6% 26 394 0 -394	2007 2007 61 60 59 69 89 407 10.6% 20 427 0 -427	0 0 0 -295 2008 6C 0 61 0 65 0 62 0 74 393 -3.4% 15 408 C -408	0 -297 2009 60 60 60 60 60 60 60 60 60 60 60 60 60	0 -307 2010 5 5 5 5 5 5 5 5 5 5 5 5 5 5 5 5 5 5	0 -324 9 55 9 55 5 66 9 66 1 77 3 77 1 39 6 29 9 40 0 40	-341 2012 9 55 9 55 5 66 8 66 1 7 7 7 9 39 6 -0.5% 6 40 5 40 5 -40	-345 2 201 8 5 9 5 4 6 8 6 0 7 3 0 3 0 -3 0 0 -3 0	-347 3 201 58 5 58 5 54 6 57 6 70 6 77 5 94 39 97 39 97 -39 97 -39	-344 14 201 57 58 53 53 53 53 54 53 55 53 56 7 56 7 56 7 56 7 56 7 56 7 57 5 58 5 59 5 76 5 76 5 70 5 76 5 70 5 70 5 70 5 70 5 70 5 70 5 70 5 70	-345 57 57 57 63 66 66 66 75 87 3 87 3 87 3 90 3 90 3 90 3 90 -3	-339 56 57 62 66 68 75 884 33 87 3 87 3 87 3 87 3 87 3 87 3 87
Totals: Capacity: Open Seats: AcKinley Elen Grade K 1 2 3 4 5 Subtotals: Pct Chg: SDC: Totals: Capacity: Open Seats: Point Dume E	0 -340 2004 62 60 72 58 71 57 380 28 408 0 -408	0 -324 2005 55 58 60 75 58 72 378 -0.5% 22 400 0 -400	2006 60 52 59 65 777 55 368 -2.6% 26 394 0 -394	2007 2007 61 60 55 65 65 89 10.6% 20 427 0	0 0 0 -295 2008 6C 0 61 0 65 0 62 0 74 393 -3.4% 15 408 C -408	0 -297 2009 60 60 60 60 60 60 60 60 60 60 80 60 80 60 80 60 80 60 80 60 80 60 80 77 77 80 80 80 80 80 80 80 80 80 80 80 80 80	0 -307 2010 5 5 5 5 5 5 5 5 5 5 5 5 5 5 5 5 5 5	0 -324 9 55 9 55 5 66 9 66 1 77 3 77 1 39 6 29 9 40 0 40	-341 2012 9 55 9 55 5 66 8 66 1 77 7 7 9 39 6 -0.59 6 40 0	-345 2 201 8 5 9 5 4 6 8 6 0 7 3 0 3 0 -3 0 0 -3 0	-347 3 201 58 5 58 5 54 6 57 6 70 6 77 5 94 39 97 39 97 -39 97 -39	-344 14 201 57 58 53 53 53 53 54 53 55 53 56 7 56 7 56 7 56 7 56 7 56 7 57 5 58 5 59 5 76 5 76 5 70 5 76 5 70 5 70 5 70 5 70 5 70 5 70 5 70 5 70	- 345 57 57 57 63 63 66 69 75 75 87 87 38 90 0 3	-339 56 57 62 66 68 75 884 33 87 3 87 3 87 3 87 3 87 3 87 3 87
Totals: Capacity: Open Seats: AcKinley Elen Grade K 1 2 3 4 5 Subtotals: Pct Chg: SDC: Totals: Capacity: Open Seats: Point Dume E	0 -340 2004 62 60 72 58 71 57 380 28 408 0 -408	0 -324 2005 55 58 60 75 58 72 378 -0.5% 22 400 0 -400	2006 60 52 59 65 777 55 368 -2.6% 26 394 0 -394	2007 2007 61 60 59 69 89 407 10.6% 20 427 0 -427	0 0 -295 2008 600 610 650 620 640 740 740 740 740 740 740 740 7	0 -297 2009 60 60 60 60 60 60 60 60 60 60 60 60 60	0 -307 2010 55 55 56 56 56 56 56 56 56 56 56 56 56	0 -324 9 55 9 55 5 66 9 66 1 77 3 77 1 39 6 29 9 40 0 40	-341 2012 9 5 9 5 5 66 8 66 1 7 7 7 9 39 6 -0.59 6 40 0 5 -40 2012	-345 2 201 8 5 9 5 4 6 8 6 0 7 3 0 3 0 -3 0 0 -3 0	-347 3 201 58 5 58 5 54 6 57 6 70 6 77 5 94 39 97 39 97 -39 97 -39	-344 14 201 57 58 53 53 53 53 54 53 55 53 56 7 56 7 56 7 56 7 56 7 56 7 57 5 58 5 59 5 76 5 76 5 70 5 76 5 70 5 70 5 70 5 70 5 70 5 70 5 70 5 70	-345 57 57 63 66 69 75 87 75 87 75 87 3 90 3 90 -3 90 -3	-339 56 57 62 66 68 75 84 33 ∞ 87 -3 -3 -3 -3 -3 -3 -3 -3 -3 -3
Totals: Capacity: Open Seats: AcKinley Elen Grade K 1 2 3 4 5 Subtotals: Pct Chg: SDC: Totals: Capacity: Open Seats: Point Dume E Grade	0 -340 2004 62 60 72 58 71 57 380 28 408 0 -408	0 -324 2005 55 58 60 75 58 72 378 -0.5% 22 400 0 -400 22 400	2006 60 52 59 65 777 55 368 -2.6% 26 394 0 -394 2006	2007 2007 61 60 55 65 65 85 407 10.6% 20 427 0 -427 2007	0 0 0 -295 2008 60 0 61 0 65 0 62 0 71 0 74 393 -3.4% 0 15 408 0 0 -408 2008	0 -297 2009 60 60 60 60 60 60 60 60 60 60 60 60 60	0 -307 2010 55 56 56 65 66 66 66 66 66 67 77 76 68 60 66 60 66 60 60 60 60 60 60 60 60 60	0 -324 201 2 5 5 6 7 1 3 7 1 3 7 400 0 -40	-341 2012 9 55 9 55 5 66 8 66 1 77 7 7 9 39 6 -0.59 6 -0.59 5 -0.00 5 -0.000 5 -0.0000 5 -0.000 5 -0.000 5 -0.000 5 -0.000 5 -0.000 5 -0.000	-345 2 201 8 5 9 5 4 6 8 6 0 7 7 36 -0.8 3 0 0 -36 2013	-347 3 201 58 5 58 5 54 6 57 6 67 6 70 6 77 6 70 7 94 39 97 -39 97 -39 2014	-344 14 201 57 58 53 53 57 58 53 57 57 58 53 57 57 58 57 57 57 58 57 57 57 57 57 57 57 57 57 57 57 57 57 57 57 57 57 57 57 57 57 57 57 57 57 57 57 57 57 57 57 57 57 57 57 57 57 57 57 57 57 57 57 57 57 57 57 57 57 57 57 57 57 57 57 57 57 57 57 57 57 57 57 57 57 57 57 57 57 57 57 57 57 57 57 57 57 57 57 57 57 57 57 57 57 57 57 57 57 57 57 57 57 57 57 57 57 57 57 57 57 57 57 57 57 57 57 57 57 57 57 57 57 57 57 57 57 57 57 57 57 57 57 57 57 57 57 57 57 57 57 57 57 57 57 57 57 57 57 57 57 57 57 57 57 57 57 57 57 57 57 57 57 57 57 57 57 57 57 57 57 57 57 57 57 57 57 57 57 57 57 57 57 57 57 57 57 57 57 57 57 57 57 57 57 57 57 57 57 57 57 57 57 57 57 57 57 57 57 57 57 57 57 57 57 57 57 57 57 57 57 57 57 57 57 57 57 57 57 57 57 57 57 57 57 57 57 57 57 57 57 57 57 57 57 57 57 57 57 57 57 57 57 57 57 57 57 57 57 57 57 57 57 57 57 57 57 57 57 57 57 57 57 57 57 57 57 57 57 57 57 57 57 57 57 57 57 57 57 57 57 57 57 57 57 57 57 57 57 57 57 57 57 57 57 57 57 57 57 57 57 57 57 57 57 57 57 57 57 57 57 57 57 57 57 57 57 57 57 57	-345 57 57 57 63 63 66 69 75 75 87 3 3 70 90 3 90 3 90 -3 87 87 3 3 87 90 3 90 -3	-339 56 57 62 66 68 75 84 3 87 3 87 -3 77 -3 87 -3 87 -3 77 -3 -3 77 -3 7 -3 7 -3 7 -3 7 -3 -3 -3 -
Totals: Capacity: Open Seats: AcKinley Elen Grade K Capacity: Open Seats: Point Dume E Grade K	0 -340 2004 62 60 72 58 71 57 380 28 408 0 -408 lement 2004 49	0 -324 2005 55 58 60 75 58 72 378 -0.5% 22 400 0 -400 ****************************	2006 60 52 59 65 77 55 368 -2.6% 26 394 0 -394 2006 48	0 (0 3 -295 61 60 55 65 65 65 65 65 65 65 65 65 65 20 7 0.6% 20 7 207 7 207 49	0 0 -295 2008 60 0 61 0 65 0 62 0 74 393 0 -3.4% 0 15 408 0 -408 0 -3.4% 15 408 0 5 15 408 0 5 5 5 5 5 5 5 5 5 5 5 5 5	0 -297 2009 60 60 60 60 60 60 60 60 60 60 60 60 60	0 -307 2010 55 55 65 65 65 65 65 7 65 65 66 65 7 7 7 7	0 -324 201 2 5 5 5 6 6 7 6 7 6 7 7 3 7 7 3 7 7 3 7 7 4 0 29 0 40 0 29 0 40 0 29 29 0 40 0 29 29 20 1 7 5 5 5 5 5 5 5 5 5 5 5 5 5 5 5 5 5 5	-341 2012 9 5 9 5 5 66 8 66 1 7 7 7 9 39 6 -0.59 6 40 5 -40 2012 55 51	-345 2 201 8 5 9 5 4 6 8 6 0 7 8 7 7 36 6 -0.8 3 0 0 -36 0 -36 0 -36 2013 54	-347 3 201 58 5 58 5 54 6 57 6 70 6 77 7 7 94 39 77 39 97 39 97 -39 2014 54	-344 14 201 57 58 53 57 59 76 70 3 70 73 3 73 73 73 73 73 73 73 73	-345 57 57 57 63 66 66 75 75 75 75 75 87 90 33 90 33 90 30 90 -3 87 90 33 90 33 90 33 90 33 90 33 90 33 90 33 90 57 7 57 57 57 57 57 57 57 57 57 57 57 5	-339 56 57 62 66 68 75 84 3 87 3 87 3 87 3 87 3 87 3 87 3 87 3 87 3 87 3 87 3 87 3 87 3 87 5 88 7 5 88 7 5 88 7 5 88 7 5 88 7 5 88 7 5 88 7 5 88 7 5 88 7 5 7 88 7 5 7 88 7 5 7 88 7 7 7 88 7 7 7 88 7 7 7 7 7 7 7 7 7 7 7 7 7
Totals: Capacity: Open Seats: AcKinley Elen Grade K 1 2 3 4 5 Subtotals: Pct Chg: SDC: Totals: Capacity: Open Seats: Point Dume E Grade K	0 -340 2004 62 60 72 58 71 57 380 28 408 0 -408 lement 2004 49 48	0 -324 2005 55 58 60 75 58 72 378 -0.5% 22 400 0 -400 ****************************	2006 60 52 59 65 77 55 368 -2.6% 26 394 0 -394 2006 48 48	2007 2007 61 60 59 69 89 407 10.6% 20 427 0 2007 49 46	0 -295 2008 60 -61 -65 -62 -62 -62 -62 -62 -74 -65 -62 -62 -62 -62 -62 -62 -62 -62	0 -297 6 6 6 6 6 6 6 6 6 6 6 6 6 6 6 6 6 6 6	0 -307 2010 56 56 56 56 56 56 56 56 56 56 56 56 56	0 -324 201 9 5 9 5 5 6 9 6 1 77 3 7 1 39 20 40 0 -40 201 55 55 50	-341 2012 9 5 9 5 5 66 8 66 1 7 7 7 9 39 6 -0.5% 6 40 5 40 5 -40 2012 55 51 50	-345 2 201 8 5 9 5 4 6 8 6 0 7 8 7 3 0 3 6 -0.8 3 0 3 0 -3 0 0 -3 0 2013 54 50	-347 3 201 58 5 58 5 54 6 57 6 70 6 77 5 94 39 77 5 94 39 97 39 97 -39 97 -39 2014 54 50	-344 14 201 57 58 53 53 53 57 56 90 3 3 76 90 3 3 3 3 3 3 3 3 3 3 3 3 3	-345 57 57 57 63 66 66 75 75 75 75 75 87 38 90 38 90 38 90 38 90 38 90 38 90 38 90 38 90 38 90 38 90 38 90 38 90 38 90 38 90 38 90 38 90 57 57 57 57 57 57 57 57 57 57 57 57 57	-339 56 57 62 66 68 75 84 33 87 3 87 3 87 3 87 3 87 3 87 3 87 3 87 3 87 3 87 3 87 3 87 3 87 3 87 4 87 4 87 4 87 5 5 5 5 5 5 5 5 5 5 5 5 5
Totals: Capacity: Open Seats: AcKinley Elen Grade K 1 2 3 4 5 Subtotals: Pct Chg: SDC: Totals: Capacity: Open Seats: Point Dume E Grade K 1 2	0 -340 2004 62 60 72 58 71 57 380 28 408 0 -408 lement 2004 49 48 49	0 -324 2005 55 58 60 75 58 72 378 -0.5% 22 400 0 -400 ****************************	2006 60 52 59 65 777 55 368 -2.6% 26 394 0 -394 2006 48 48 48	0 (0 3 -295 -295 -295 -295 -295 -61 -60 -59 -69 -69 -69 -69 -69 -69 -69 -6	0 0 0 -295 2008 600 0 610 61	0 -297 60 60 60 60 60 60 60 60 60 60 60 60 60	0 -307 2010 50 50 50 65 60 65 60 60 71 7 7 68 9 60 60 60 60 60 60 60 60 60 60 60 60 60	0 -324 9 55 5 66 9 66 1 77 3 7 1 39 6 29 9 40 0 -40 0 -40 2 2011 55 50 49	-341 2012 9 5 9 5 5 66 8 66 1 7 7 7 9 39 6 -0.59 6 40 0 5 -40 2012 55 51 50 47	-345 2 201 8 5 9 5 4 6 8 6 0 7 7 36 -0.8 3 0 -36 0 -36 2013 54 50 51	-347 3 201 58 5 58 5 54 6 57 6 77 6 77 7 74 33 77 3 94 33 97 33 97 33 97 -33 97 -35 97	-344 201 57 58 53 53 53 53 53 69 76 53 76 53 76 70 53 3 3 3 3 3 3 3 3 3 3 3 3 3 3 53 53 53	-345 57 57 63 66 69 75 87 75 87 3% 90 3 90 -3 90 -3 90 -3	-339 56 57 62 66 68 75 84 33 87 -3 -3 -3 -3 -3 -3 -3 -3 -3 -3
Totals: Capacity: Open Seats: AcKinley Elen Grade K 1 2 3 4 5 Subtotals: Pct Chg: SDC: Totals: Capacity: Open Seats: Point Dume E Grade K 1 2 3 4 3 4 3 4 3 4 3 4 4 3 3 4 4 3 4 4 3 4 4 3 4 4 4 4 3 4	0 -340 2004 62 60 72 58 71 57 380 28 408 2004 2004 49 48 49 50 57	0 -324 2005 555 58 60 75 58 72 378 -0.5% 22 400 0 -400 2005 47 48 49 50 45	2006 60 52 59 65 777 55 368 -2.6% 26 394 -394 2006 48 48 48 48 48	0 (0 3 -295 -295 -295 -61 -61 -60 -55 -65 -65 -65 -65 -65 -65 -65 -65 -20 -427 -427 -427 -427 -427 -427 -427 -427	0 0 0 -295 2008 600 0 610 0 610 0 610 0 610 0 610 0 620 0 74 0 75 15 15 14 0 75 15 15 14 75 15 14 75 15 14 75 15 14 75 15 14 75 15 14 75 15 14 75 15 14 75 15 14 75 15 14 75 15 14 75 15 14 75 15 14 75 15 14 75 15 14 75 15 14 15 15 14 15 15 15 15 15 15 15 15 15 15	0 -297 2009 60 60 60 60 60 60 60 60 60 60 60 60 60	0 -307 2010 50 50 50 50 50 60 50 60 60 60 60 60 60 60 60 60 60 60 60 60	0 -324 201 2 5 6 7 6 7 8 7 1 3 7 40 201 40 201 40 201 40 201 40 201 40 201 40 201 40 201 40 201 40 201 40 201 40 201 40 41 55 50 41 42 43	-341 2012 9 55 9 55 5 66 8 66 1 77 7 7 9 39 6 -0.59 6 40 0 5 -40 2012 55 51 50 47 46	-345 2 201 8 5 9 5 4 6 8 6 0 7 8 7 7 3 6 -0.8 3 0 -3 8 0 -3 8 2013 54 50 51 48 48	-347 3 201 58 5 58 5 54 6 57 6 70 6 77 7 7 94 39 77 39 97 39 97 -39 97 -3	-344 201 57 58 53 57 59 76 76 70 73 73 73 73 73 73 73 73 73 73 73 73 73	-345 57 57 57 63 63 66 69 75 75 75 75 87 90 30 90 -3 90 30 90 -3 90 49 90 -3	-339 56 57 62 66 68 75 84 33 87 33 87 33 87 33 87 33 87 33 87 33 87 33 87 33 87 33 87 33 87 33 87 33 87 33 87 33 87 33 87 33 87 33 87 33 87 43 33 87 52 88 87 53 87 55 57 57 57 57 57 57 57 57 5
Totals: Capacity: Open Seats: AcKinley Elen Grade K 1 2 3 4 5 Subtotals: Pct Chg: SDC: Totals: Capacity: Open Seats: Point Dume E Grade K 1 2 3 4 5	0 -340 2004 62 60 72 58 71 57 380 28 408 0 -408 28 408 0 -408 28 408 0 -408 2004 49 48 49 50 57 59	0 -324 2005 55 58 60 75 58 72 378 -0.5% 22 400 0 -400 2400 2400 2400 47 48 49 50 45 56	2006 60 52 59 65 77 55 368 -2.6% 26 394 0 -394 2006 48 48 48 48 48 47 50 49	0 3 -295 -295 -295 -295 -295 -65 -65 -65 -65 -65 -65 -65 -6	0 0 0 -295 2008 60 0 61 0 65 0 62 0 74 393 0 -3.4% 15 408 0 -408 2008 51 45 44 45 44 45 51	0 -297 6 6 6 6 6 6 6 6 6 6 6 6 6 6 6 6 6 6 6	0 -307 2010 550 650 660 47 660 400 550 400 555 49 400 555 49 47 43 45 48	0 -324 201 2 5 5 6 7 5 6 7 6 7 7 6 7 7 7 7 7 7 7 7 7	-341 2012 9 5 9 5 5 66 8 66 1 7 7 7 9 39 6 -0.59 6 40 5 -40 5 -40 2012 55 51 50 47 46 43	-345 2 201 8 § 9 § 4 6 8 6 0 7 8 7 7 36 6 -0.8 3 0 0 -36 7 36 7 36 7 36 6 -0.8 3 0 0 -36 7 36 7 4 7 4 7 4 7 4 7 4 7 4 7 4 7 4	-347 3 201 58 5 58 5 54 6 57 6 70 6 77 7 7 94 39 77 39 97 -39 97 -	-344 201 57 58 53 57 56 57 56 76 53 33 67 76 70 53 33 33 73 73 73 73 73 73 73 7	-345 57 57 57 63 66 66 75 75 75 75 75 75 75 75 75 75 75 75 75	-339 56 57 62 66 68 75 84 3 87 3 87 3 87 3 87 3 87 3 87 3 87 3 87 3 87 3 87 3 87 3 87 3 87 3 87 3 87 3 87 3 87 3 87 4 3 87 52 88 7 52 89 88 7 52 89 88 7 52 89 88 7 52 89 88 7 52 89 89 80 80 80 80 80 80 80 80 80 80
Totals: Capacity: Open Seats: AcKinley Elen Grade K 1 2 3 3 4 5 Subtotals: Pct Chg: SDC: Totals: Capacity: Open Seats: Point Dume E Grade K 1 2 3 4 5 Subtotals: Subtotals: Capacity: Open Seats: Capacity: Open Seats: Subtotals: Subtotals: Subtotals: Subtotals: Subtotals:	0 -340 2004 62 60 72 58 71 57 380 28 408 2004 2004 49 48 49 50 57	0 -324 2005 55 58 60 75 58 72 378 -0.5% 22 400 0 -400 2400 -400 2005 47 48 49 50 45 56 295	2006 60 52 59 65 777 55 368 -2.6% 26 394 0 -394 8 2006 48 48 48 48 48 48 48 47 50 49 43 285	0 3 -295 -295 -295 -295 -295 -65 -65 -65 -65 -65 -65 -65 -6	0 0 -295 2008 60 0 61 0 62 0 -408 2 -3.4% 15 408 0 -3.4% 15 408 0 -408 2 -408 -	0 -297 6 6 6 6 6 6 6 6 6 6 6 6 6 6 6 6 6 6 6	0 -307 2010 55 55 65 65 65 65 65 7 7 7 68 65 65 7 7 7 7 7 7 7 68 60 65 7 7 7 7 7 7 7 7 7 7 7 7 7 7 7 7 7 7	0 -324 201 2 2 5 6 7 3 7 3 7 3 7 400 201 400 201 55 50 400 201 55 50 40 55 50 49 45 288	-341 2012 9 5 9 5 5 66 8 66 1 7 7 7 9 39 6 -0.59 6 40 0 5 -40 2012 55 51 50 47 46 43 292	-345 2 201 8 5 9 5 4 6 8 6 0 7 8 7 7 3 6 -0.8 0 -0.8 0 -0.8 0 -0.8 0 -0.8 0 -0.8 0 -0.8 1 -0.8 0 -0.8 0 -0.8 1 -0.8 0 -0.8 0 -0.8 1 -0.8 0 -0.8 1 -0.8	-347 3 201 58 5 58 5 54 6 57 6 70 6 77 7 7 94 39 77 39 79 49 79 49 77 299	-344 201 57 58 57 58 57 58 57 58 57 57 57 57 57 57 57 57 57 57	-345 57 57 57 63 66 66 75 75 75 75 75 75 75 75 75 75 75 75 75	-339 56 57 62 66 68 75 68 75 84 33 87 33 87 5 8 8 7 5 8 8 7 5 8 8 7 5 8 8 7 5 8 8 7 5 8 8 7 5 8 8 7 5 8 8 7 5 8 8 7 5 8 7 7 7 8 7 7 7 8 7 7 7 8 7 7 7 8 7 7 7 8 7 7 7 8 7 7 7 8 7 7 7 8 7 7 7 7 7 7 7 7 7 7 7 7 7
Totals: Capacity: Open Seats: AcKinley Elen Grade K 1 2 3 4 5 Subtotals: Pct Chg: SDC: Totals: Capacity: Open Seats: Point Dume E Grade K 1 2 3 4 5	0 -340 2004 62 60 72 58 71 57 380 28 408 0 -408 28 408 0 -408 28 408 0 -408 2004 49 48 49 50 57 59	0 -324 2005 55 58 60 75 58 72 378 -0.5% 22 400 0 -400 2400 -400 2005 47 48 49 50 45 56 295	2006 60 52 59 65 77 55 368 -2.6% 26 394 0 -394 2006 48 48 48 48 48 47 50 49	0 3 -295 -295 -295 -295 -295 -65 -65 -65 -65 -65 -65 -65 -6	0 0 -295 2008 60 0 61 0 62 0 -408 2 -3.4% 15 408 0 -3.4% 15 408 0 -408 2 -408 -	0 -297 6 6 6 6 6 6 6 6 6 6 6 6 6 6 6 6 6 6 6	0 -307 2010 50 50 50 50 50 50 60 50 60 70 7 7 60 7 7 7 60 7 7 7 60 7 7 7 7	0 -324 201 2 2 5 6 7 3 7 3 7 3 7 400 201 400 201 55 50 400 201 55 50 40 55 50 49 45 288	-341 2012 9 5 9 5 5 66 8 66 1 7 7 7 9 39 6 -0.59 6 40 0 5 -40 2012 55 51 50 47 46 43 292 1.4%	-345 2 201 8 5 9 5 4 6 8 6 0 7 8 7 7 3 6 -0.8 0 -0.8 0 -0.8 0 -0.8 0 -0.8 0 -0.8 0 -0.8 1 -0.8 0 -0.8 0 -0.8 1 -0.8 0 -0.8 0 -0.8 1 -0.8 0 -0.8 1 -0.8	-347 3 201 58 5 58 5 54 6 57 6 70 6 77 7 7 94 39 77 39 79 49 79 49 77 299	-344 201 57 58 57 58 57 58 57 58 57 57 57 57 57 57 57 57 57 57	-345 57 57 57 63 66 69 75 75 75 63 66 69 75 75 87 3 90 3 90 90 -3 8 7 90 3 90 -3 8 7 5 7 5 7 5 7 5 7 5 7 5 7 5 7 5 7 5 7	-339 56 57 62 66 68 75 84 33 87 4 87 3 87 4 87 4 87 5 8 8 7 5 8 8 7 5 8 8 7 5 8 8 7 5 8 8 7 5 8 8 7 7 8 8 7 7 8 8 7 7 8 8 7 7 8 8 7 7 8 7 7 8 8 7 7 7 8 7 7 7 8 7 7 7 8 7 7 7 8 7 7 7 8 7 7 7 8 7 7 7 8 7 7 7 8 7 7 7 7 7 7 7 7 7 7 7 7 7
Totals: Capacity: Open Seats: AcKinley Elen Grade K 1 2 3 4 5 Subtotals: Pct Chg: SDC: Totals: Capacity: Open Seats: Point Dume E Grade K 1 2 Subtotals: Capacity: Open Seats: Point Dume E Grade Subtotals: Capacity: Open Seats: Point Dume E Solut Dume E Capacity: Open Seats: Point Dume E Capacity: Capacit	0 -340 2004 62 60 72 58 71 57 380 28 408 0 -408 2004 49 48 49 50 57 59 312	0 -324 2005 55 58 60 75 58 72 378 -0.5% 22 400 0 -400 0 -400 295 56 56 295 -5.4% 0 295	2006 60 52 59 65 777 55 368 -2.6% 26 394 0 -394 0 -394 8 2006 48 48 48 48 48 47 50 49 43 285 -3.4% 0 285	0 3 -295 -295 -295 -295 -295 -295 -295 -65 -65 -65 -65 -65 -65 -65 -6	0 0 0 -295 2008 60 0 61 0 62 0 62 0 62 0 71 0 74 393 -3.4% 0 74 393 -3.4% 0 2 -408 51 45 -408 -408 -408 -5 -5 -408 -5 -5 -5 -5 -5 -5 -5 -5 -5 -5	0 -297 2009 60 60 60 60 60 60 60 60 60 60 60 60 60	0 -307 2010 50 50 50 60 60 70 70 70 70 70 70 70 70 70 70 70 70 70	0 -324 201 2 5 6 7 3 7 3 7 3 7 3 7 400 0 -40 2011 55 50 40 201 -40 201 40 55 50 44 45 288 0.3% 0288	-341 2012 9 5 9 5 5 66 8 66 1 7 7 7 9 39 6 -0.59 6 40 0 5 -40 2012 55 51 55 51 55 51 50 47 46 43 292 1.4% 0 292	-345 2 201 8 5 9 5 4 6 8 6 0 7 8 7 7 3 6 -0.8 3 0 -0.8 5 4 5 4 5 1 5 1 4 8 4 8 5 1 5 1 4 8 4 8 5 1 5 1 4 8 4 8 5 1 5 1 4 8 4 8 4 8 5 1 5 1 4 8 1 4 8 1 4 5 1 1 4 8 1 4 5 1 5 1 4 5 1 4 5 1 4 5 1 4 5 1 4 5 1 4 5 1 4 5 1 4 5 1 4 5 1 4 5 1 4 5 1 4 5 1 5	-347 3 201 58 5 58 5 54 6 57 6 57 6 70 6 77 7 7 94 36 70 6 77 36 97 -39 97 -39	-344 201 57 58 53 53 53 53 53 53 69 76 53 76 76 70 53 70 73 73 3 3 3 3 3 3 3 73 73 73 73 73 73 7	-345 57 57 57 63 66 69 75 87 75 87 3 87 3 87 3 87 3 87 3 90 3 90 -3 9 -3 9	-339 56 57 62 66 68 75 84 33 67 887 -3 8 -3 8 -3 -3 8 -3 -3 -3 -3 -3 -3 -3 -3 -3 -3
Totals: Capacity: Open Seats: McKinley Elen Grade K 1 2 3 4 5 Subtotals: Pct Chg: SDC: Totals: Capacity: Open Seats: Point Dume E Grade K 1 2 Subtotals: Capacity: Open Seats: Point Dume E Grade Subtotals: Subtotals: Subtotals: Subtotals: Subtotals: Subtotals:	0 -340 2004 62 60 72 58 71 57 380 28 408 0 -408 2004 49 48 49 49 48 49 50 57 59 312	0 -324 2005 55 58 60 75 58 72 378 -0.5% 22 400 0 -400 0 -400 0 -400 205 47 40 8 47 48 49 50 45 56 56 295 5-5.4% 0	2006 60 52 59 65 777 55 368 -2.6% 26 394 0 -394 0 -394 8 2006 48 48 48 48 48 48 48 48 48 47 50 49 43 285 -3.4% 0	0 3 -295 -295 -295 -295 -295 -61 -60 -55 -65 -65 -65 -65 -65 -65 -65	0 0 0 -295 2008 60 0 61 0 65 0 62 0 71 0 74 393 -3.4% 0 -408 51 45 51 45 51 45 51 45 51 45 51 45 0 0 -408 0 -408 0 -408 -408 0 -408 -40 -408 -	0 -297 2009 60 60 60 60 60 60 60 60 60 60 60 60 60	0 -307 2010 50 50 50 60 60 60 7 7 7 68 60 60 60 60 60 60 60 60 60 60 60 60 60	0 -324 201 2 5 5 5 6 7 6 7 6 7 7 1 3 7 1 3 7 1 3 7 1 3 7 1 3 7 1 3 7 1 3 7 1 3 7 1 3 7 1 3 7 1 3 7 1 3 7 1 3 7 1 3 7 2 9 5 5 5 5 5 5 5 5 5 5 5 5 5 5 5 5 5 5	-341 2012 9 5 9 5 5 66 8 66 1 7 7 7 7 7 9 39 6 -0.59 6 40 0 5 40 0 5 5 40 0 5 5 40 0 5 5 40 0 5 5 40 0 5 5 5 5 1 5 5 5 1 5 0 40 0 5 5 5 5 1 40 0 5 5 5 5 1 5 1 5 0 40 0 5 5 5 5 1 5 1 5 0 40 0 5 5 1 5 1 5 1 5 1 5 1 5 1 5 1 5	-345 2 201 8 9 9 4 0 8 0 7 3 6 -0.8 3 0 0 -3 0 -3	-347 3 201 58 5 58 5 54 6 57 6 57 6 70 6 77 6 70 7 70 70 70 70 70 70 70 70 70 70 70 70 70 70 70 70 70 7	-344 201 57 58 53 53 53 53 53 53 69 76 53 76 70 53 70 70 70 70 73 73 73 73 73 73 73 73 73 73 73 73 73	-345 57 57 57 63 66 66 75 75 75 75 75 87 38 90 57 57 57 57 57 57 57 57 57 57 57 57 57	-339 56 57 62 66 68 75 884 33 87 33 87 387 387 387 387 38

Grade	2004	2005	2006	2007	2008	2009	2010	2011	2012	2013	2014	20	15	2016	201
К	120	118	119	116	113	111	110	109	108	107	10	6	105	104	1
1	108	119	111	124	115	113	111	109	109	108	10	6	105	104	1
2	127	114	116	110	123	114	112	110	108	108	10	7	106	105	1
3	139	125	113	122	114	128	119	116	114	113	11	2	111	110	1
4	128	141	125	109	122	114	127	119	116	114	11	3	112	111	1
5	134	120	146	127	112	126	118	131	123	120	11	8	117	116	1
Subtotals:	756	737	730	708	699		697	694		670			656	650	
Pct Chg: SDC:	25	-2.5% 21	-0.9% 25	-3% 25	-1.3% 25		-1.3% 26	-0.4% 26		-1.2% 25			9% 25	-0.9% 24	
Totals:	781	758	755	733	724		723	720		695			681	674	
Capacity:	0	0	0	0	0		0	0		C		0	0	0	
pen Seats:	-781	-758	-755	-733	-724	-732	-723	-720	-704	-695	-68	/ -	681	-674	-6
ebster Elem	entary														
irade	2004	2005	2006	2007	2008	2009	2010	2011 2	2012 2	013 20	014 2	015	201	6 20	17
К	67	73	64	71	74	76	77	78	77	77	76	75		74	74
1	84	59	66	53	64	66	68	69	70	69	69	68		67	67
2	58	80	59	65	53	64	66	68	69	70	69	69		68	67
3	78	53	83	59	63	52	62	64	66	67	68	67		67	66
4	68	75	54	82	59	64	52	62	65	66	68	68		68	67
5	69	63	78	49	82	60	64	52	62	65	66	68		68	68
Subtotals:	424	403	404	379	395	382	389	393	409		416	415			409
Pct Chg: SDC:	0		0.2% -			-3.3%	1.8%				.5% -0		-0.7		
Totals:	0 424	0 403	0 404	0 379	0 395	0 382	0 389	0 393	0 409	0 414	0 416	0 415	4	0 12	0 409
			0	0	0	0	0	0	0	0	0	0		0	0
Capacity:	0	0													
Capacity: Open Seats:	0 -424	-403	-404	-379	-395	-382	-389	-393	-409 -	414 -	416	-415	-4	12 -	409
pen Seats:	-424	-403				-382	-389	-393	-409 -	414 -	416	-415	-4	12 -	409
open Seats: ill Rogers El	-424 ement	-403		-379	-395	-382 2009		-393 2011	-409 -		416 2014			12 - 2016 2	
ppen Seats: Ill Rogers El	-424 ement	-403 ary	-404	-379	-395	2009	2010		2012			201			
pen Seats: ill Rogers El irade	-424 ement 2004	-403 ary 2005	-404 2006	-379 2007	-395 2008	2009 80	2010 81	2011	2012 81	2013	2014	201	5 2	2016 2	2017
open Seats: (ill Rogers El Grade K	-424 ementa 2004 78	-403 ary 2005 91	-404 2006 78	-379 2007 77	-395 2008 79	2009 80 78	2010 3 81 3 80	2011 81	2012 81 81	2013 80	2014 79	201	5 2 78	2016 2 77	2 017 77
ill Rogers El irade K	-424 ementa 2004 78 119	-403 ary 2005 91 81	-404 2006 78 91	-379 2007 77 82	-395 2008 79 77	2009 80 78 77	2010 81 8 80 7 79	2011 81 81	2012 81 81 81	2013 80 80	2014 79 79	201	5 2 78 79	2 016 2 77 78	2 017 77 77
ill Rogers El irade K 1 2	-424 ement 2004 78 119 93	-403 ary 2005 91 81 101	-404 2006 78 91 777	-379 2007 77 82 90	-395 2008 79 77 82	2009 80 78 77 83	2010 81 880 79 878	2011 81 81 80	2012 81 81 81 81 81 81	2013 80 80 81	2014 79 79 81	201	5 2 78 79 80	2016 2 77 78 79	2 017 77 77 78
open Seats: fill Rogers El grade K 1 2 3	-424 ement 2004 78 119 93 93	-403 ary 2005 91 81 101 95	-404 2006 78 91 77 96	-379 2007 77 82 90 79	-395 2008 79 77 82 91	2009 80 78 77 83 92	 2010 81 80 79 78 78 84 	2011 81 80 80	2012 81 81 81 81 81 81 81 81	2013 80 80 81 82	2014 79 79 81 83	201	5 2 78 79 80 82	2016 2 77 78 79 81	2 017 77 77 78 80
open Seats: /ill Rogers El Grade K 1 2 3 4	-424 ementa 78 119 93 93 124	-403 ary 2005 91 81 101 95 95 95 117	-404 2006 78 91 777 96 92 92	-379 2007 77 82 90 79 95 90	-395 2008 79 77 82 91 80 94	2009 80 78 77 83 92 79	2010 81 880 79 878 84 991	2011 81 80 80 80 80 80 80 80	2012 81 81 81 81 81 81 81 81 79	2013 80 80 81 82 83 83	2014 79 79 81 83 84 82	201	5 2 78 79 80 82 84 83	2016 2 77 7 78 7 79 8 81 83 83	2017 77 78 80 82 82
Vill Rogers El Grade K 1 2 3 4 5 Subtotals: Pct Chg:	-424 ementa 78 119 93 93 124 101 608	-403 ary 2005 91 81 101 95 95	-404 2006 78 91 777 96 92 94 528	-379 2007 77 82 90 79 95 90 513 -2.8%	-395 2008 79 77 82 91 80	2009 80 78 77 83 92 79 489	 2010 81 800 799 788 884 911 493 	2011 81 80 80 80 83 485 -1.6%	2012 81 81 81 81 81 81 81 81 81 81 9 84 84 9 484 9 -0.2%	2013 80 80 81 82 83 80 486	2014 79 79 81 83 84 82 488	201	5 2 78 7 80 8 82 8 83 8 86 8	2016 2 77 7 78 7 79 81 83	2017 77 78 80 82 82 82 476 -1%
ppen Seats: Fill Rogers El Frade K 1 2 3 3 4 5 Subtotals: Pct Chg: SDC:	-424 ement. 2004 78 119 93 93 124 101 608 28	-403 ary 2005 91 81 101 95 95 117 580 -4.6% 23	-404 2006 78 91 77 96 92 94 528 -9% 23	-379 2007 77 82 90 79 95 90 513 -2.8% 16	-395 2008 79 77 82 91 80 94 503 -1.9% 13	2009 80 77 83 92 79 489 -2.8%	 2010 81 800 79 78 84 91 493 0.8% 8 	2011 81 80 80 80 83 485 -1.6%	2012 81 81 81 81 81 81 81 81 79 484 -0.2% 3	2013 80 81 82 83 80 486 0.4% 3	2014 79 79 81 83 84 82 488 0.4% 3	201	5 2 78 79 80 82 84 83 86 % 3	2016 2 777 7 78 7 81 8 83 8 83 8 481 -1% 3	2017 77 78 80 82 82 82 476 -1% 3
ill Rogers El rade K 1 2 3 4 5 Subtotals: Pct Chg: SDC: Totals:	-424 ement. 2004 78 119 93 93 124 101 608 28 636	-403 ary 2005 91 81 101 95 95 117 580 -4.6% 23 603	-404 2006 78 91 77 96 92 94 528 -9% 23 551	-379 2007 77 82 90 79 95 90 513 -2.8% 16 529	-395 2008 79 77 82 91 80 94 503 -1.9% 13 516	2009 80 78 77 83 92 79 489 -2.8% 10 499	2010 81 80 79 79 78 78 78 78 78 78 79 79 79 79 79 70 79 70 79 70 70 70 70 70 70 70 70 70 70 70 70 70	2011 81 80 80 80 80 83 83 83 83 83 84 85 -1.6% 5 490	2012 81 81 81 81 81 81 81 81 81 79 484 -0.2% 3 487	2013 80 81 82 83 80 486 0.4% 3 489	2014 79 79 81 83 84 82 488 0.4% 3 491	201	5 2 778 79 800 82 884 83 884 83 886 % 3 899	2016 2 777 7 78 7 81 8 83 8 83 8 83 8 83 8 83 8 83 8 83 8	2017 77 78 80 82 82 476 -1% 3 479
A pen Seats: A ll Rogers El A ll A l A l A l A l A l A l A	-424 ement. 2004 78 119 93 93 124 101 608 28	-403 ary 2005 91 81 101 95 95 117 580 -4.6% 23	-404 2006 78 91 77 96 92 94 528 -9% 23	-379 2007 77 82 90 79 95 90 513 -2.8% 16	-395 2008 79 77 82 91 80 94 503 -1.9% 13	2009 80 78 77 83 92 79 79 -2.8% 10 499 00	2010 811 880 793 793 793 782 844 991 9493 0.8% 8501 0	2011 81 80 80 80 83 485 -1.6%	2012 81 81 81 81 81 81 81 81 81 81 81 81 81	2013 80 81 82 83 80 486 0.4% 3	2014 79 79 81 83 84 82 488 0.4% 3	201	5 2 778 779 880 882 884 883 883 886 % 3 899 0	2016 2 777 7 78 7 81 8 83 8 83 8 481 -1% 3	2017 77 78 80 82 82 82 476 -1% 3
A pipen Seats: fill Rogers El Grade K 1 2 3 4 5 Subtotals: Pct Chg: SDC: Totals: Capacity: Open Seats: Capacity: Cap	-424 ement. 2004 78 119 93 93 124 101 608 28 636 0 -636	-403 ary 2005 91 81 101 95 95 117 580 -4.6% 23 603 0	-404 2006 78 91 777 96 92 94 528 -9% 23 551 0	-379 2007 77 82 90 79 95 90 513 -2.8% 16 529 0	-395 2008 79 77 82 91 80 94 503 -1.9% 13 516 0	2009 80 78 77 83 92 79 79 -2.8% 10 499 00	2010 811 880 793 793 793 782 844 991 9493 0.8% 8501 0	2011 81 80 80 80 80 83 83 -1.6% 5 490 00	2012 81 81 81 81 81 81 81 81 81 81 81 81 81	2013 80 80 81 82 83 80 486 0.4% 3 489 0	2014 79 79 81 83 84 82 488 0.4% 3 491 0	201	5 2 778 779 880 882 884 883 883 886 % 3 899 0	2016 2 77 7 78 7 81 8 83 8 83 8 481 -1% 3 484 0	2017 77 78 80 82 82 476 -1% 3 479 0
Appen Seats: fill Rogers El Grade K 1 2 3 4 5 Subtotals: Pct Chg: SDC: Totals:	-424 ement. 2004 78 119 93 93 124 101 608 28 636 0 -636	-403 ary 2005 91 81 101 95 95 117 580 -4.6% 23 603 0	-404 2006 78 91 777 96 92 94 528 -9% 23 551 0	-379 2007 77 82 90 79 95 90 513 -2.8% 16 529 0	-395 2008 79 77 82 91 80 94 503 -1.9% 13 516 0 0 -516	2009 80 78 83 92 79 -2.8% 10 499 0 (-499	2010 81 880 79 878 878 878 84 991 9493 0.8% 89501 00 -501	2011 81 80 80 80 80 83 485 -1.6% 5 490 0 -490	2012 81 81 81 81 81 81 81 81 81 81 81 81 81	2013 80 80 81 82 83 80 486 0.4% 3 489 0 -489	2014 79 79 81 83 84 82 488 0.4% 3 491 0 -491	201	5 2 778 779 880 882 884 883 883 886 % 3 899 0	2016 2 77 78 79 81 83 83 83 481 -1% 3 484 0 -484	2017 77 78 80 82 82 476 -1% 3 479 0 -479
Appen Seats: fill Rogers El Frade K 1 2 3 4 5 Subtotals: Pct Chg: SDC: Totals: Capacity: Open Seats: Adams M	-424 ement. 2004 78 119 93 93 124 101 608 28 636 0 -636	-403 ary 2005 91 81 101 95 95 117 580 -4.6% 23 603 0 -603	-404 2006 78 91 77 96 92 94 528 -9% 23 551 0 -551	-379 2∪∪7 82 900 79 95 900 513 -2.8% 16 529 0 -529 200	-395 2008 79 77 82 91 80 94 503 -1.9% 13 516 0 -516 7 200	2009 80 77 83 92 -2.8% 10 499 0 (-499	2010 381 380 793 378 3978 3978 3979 493 9971 493 0.8% 997 30.8% 907 100 100 100 100 100 100 100 1	2011 81 80 80 80 80 80 83 485 -1.6% 5 490 0 -490 10 20	2012 81 81 81 81 81 81 81 81 81 81 81 81 81	2013 80 81 82 83 80 486 0.4% 3 489 0 -489	2∪14 79 79 81 83 84 82 488 0.4% 3 491 0 -491 3 20	201	5 2 78 79 80 82 84 83 88 88 88 0 89 0 89	2016 2 77 78 79 81 83 83 481 -1% 3 484 0 -484	2017 77 78 80 82 82 476 -1% 3 479 0 -479
Appen Seats: fill Rogers El Grade K 1 2 3 4 5 Subtotals: Pct Chg: SDC: Totals: Capacity: Open Seats: Open Seats: Open Adams M Grade	-424 ement. 2004 78 119 93 93 124 101 608 28 636 0 -636 <i>X</i> iddle 2004	-403 ary 2005 91 81 101 95 95 117 580 -4.6% 23 603 0 -603 2005	-404 2006 78 91 77 96 92 94 528 -9% 23 551 0 -551 2006 32	-379 2UU 77 82 90 79 95 90 -513 -2.8% 16 529 0 -529 0 -529 0 53 30 53 30 53 53 53 53 53 53 53 53 53 53	-395 2∪∪8 79 77 82 91 80 94 503 -1.9% 13 516 0 -516 0 7 200 9 3	2009 80 78 92 92 92 -2.8% 10 499 0 (-499 8 200 12 3	2010 81 80 79 87 84 99 9 493 0.8% 84 9 9 -501 0 9 -501 0 20 20 20 20 20 20 20 20 20	2011 81 80 80 80 80 83 485 -1.6% 5 490 0 -490 83 3	2012 81 81 81 81 81 81 81 81 81 81	2013 80 80 81 82 83 80 486 0.4% 3 489 0 -489 0 -489 201 201 201 201 201 201 201 201 201 201	2014 79 79 81 83 84 82 488 0.4% 3 491 0 -491 3 20 89 2	201 -0.4 -4 14	5 2 78 79 80 82 84 83 86 % 3 89 0 89 0 89	2016 2 77 78 79 81 83 83 481 -1% 3 484 0 -484 5 201 4 201	2017 77 78 80 82 82 476 -1% 3 479 0 -479
A pipen Seats: A ll Rogers El A l A l A l A l A l A l A l A	-424 ement. 2004 78 119 93 93 124 101 608 28 636 0 -636 Xliddle 2004 362	-403 ary 2005 91 81 101 95 95 117 580 -4.6% 23 603 0 -603 0 -603	-404 2006 78 91 77 96 92 94 528 -9% 23 551 0 -551 2006 32 31	-379 2UU 77 82 90 79 95 90 -529 0 -529 200 5 30 7 32	-395 2∪∪8 79 77 82 91 80 94 503 -1.9% 13 516 00 -516 7 200 09 3 24 3	2009 80 78 92 79 -2.8% 10 499 0 -499 0 12 30 9 30 9 30 9 30 9 30	2010 81 80 79 79 87 84 91 94 93 0.8% 85 0.8% 95 0.8% 95 0.9 201 0 0 0 0 0 0 0 0 0 0 0 0 0	2011 81 81 80 80 80 83 485 -1.6% 5 490 0 -490 83 3 27 2	2012 81 81 81 81 81 81 81 9 81 81 9 81 81 9 81 81 9 81 81 9 81 81 9 81 81 9 81 81 9 81 81 9 81 81 9 81 81 9 81 81 9 81 81 9 81 81 9 81 81 9 81 81 9 81 81 9 81 9 81 9 81 9 81 9 81 9 81 9 81 9 9 9 9 9 9 9 9 9 9 9 9 9	2013 80 80 81 82 83 80 486 0.4% 3 489 0 -489 2 2 2 2 2 2 2 2 2 2 2 2 2 2 2 2 2 2 2	2014 79 79 81 83 84 82 488 0.4% 3 491 0 -491 3 20 89 2 2 5 2	201 	5 2 78 79 80 82 84 83 86 3 89 0 89 2 2015 28	2016 2 77 78 79 81 83 83 83 481 -1% 3 484 0 -484 0 -484 5 201 484 0 -484	2017 77 78 80 82 82 82 476 -1% 3 479 0 -479 6 20 83
Appen Seats: fill Rogers El Grade K 1 2 3 4 5 Subtotals: Pct Chg: SDC: Totals: Capacity: Open Seats: Additional Seats: Capacity: Open Seats: Capacity: Open Seats: Capacity: Capa	-424 ement: 2004 78 119 93 93 124 101 608 28 636 0 -636 Xiddle 2004 362 407 355	-403 ary 2005 91 81 101 95 95 117 580 -4.6% 23 603 0 -603 800 -603 803 0 -603 803 0 -603 803 803 803 803 803 803 803 803 803 8	-404 2006 78 91 77 96 92 94 528 -9% 23 551 0 -551 2006 32 31 35	-379 2∪√7 82 90 79 95 90 513 -2.8% 16 529 0 -529 8 0 5 30 7 32 0 32 0 32 0 32 0 32 0 32 0 32 0 32 0 32 0 32 32 32 32 32 32 32 32 32 32	-395 2008 79 77 82 91 80 94 503 -1.9% 13 516 0 -516 7 200 9 3 24 30 24 30 23 30 24 30 20 30 20 30 30 30 30 30 30 30 30 30 3	2009 80 78 92 92 92 92 92 92 92 92 92 92 92 92 88 92 92 88 92 92 88 92 92 92 92 92 92 92 92 92 92 92 92 92	2010 8 81 8 80 7 79 8 78 2 84 9 91 9 493 0.8% 8 501 0 0 -501 0 9 201 0 1 3 0 7 1 3 0 7 3 7 8 9 1 3 1 3 1 3 1 3 1 3 1 3 1 3 1 3	2011 81 80 80 80 80 83 485 -1.6% 5 490 0 -490 83 3 27 2 10 3	2012 81 81 81 81 81 81 81 81 81 81	2013 80 80 81 82 83 80 486 0.4% 3 489 0 -489 0 2 2 2 2 2 2 3 5 3	2014 79 79 81 83 84 82 488 0.4% 3 491 0 -491 3 20 89 2 15 2	201 44 -0.4 41 -286 290 290	5 2 778 779 800 82 844 83 884 83 886 % 389 0 889 0 899 0 2015 28 28 28 28 28	2016 2 77 78 79 81 83 83 481 -1% 3 484 0 -484 0 -484 5 201 4 4 2 6 201 6 201 6 201 6 201 7 7 9 201 7 7 9 8 1 8 3 8 3 8 3 8 3 8 3 8 3 8 3 8 3 8 3	2017 77 78 80 82 82 476 -1% 3 479 0 -479 6 20 83 84 85
Appen Seats: fill Rogers El Grade K 1 2 3 4 5 Subtotals: Pct Chg: SDC: Totals: Capacity: Open Seats: Ohn Adams N Grade 6 7	-424 ement. 2004 78 119 93 93 124 101 608 28 636 0 -636 Xiddle 2004 362 407	-403 2005 91 81 101 95 95 117 580 -4.6% 23 603 0 -603 2005 333 375	-404 2006 78 91 77 96 92 94 528 -9% 23 551 0 -551 8 2006 32 31 35 99	-379 2∪√7 82 90 79 95 90 513 -2.8% 16 529 0 -529 0 5 3(7 3(3(3) 2 95 3(3) 3(3) 2 95 3(3) 3(3() 3()	-395 2008 79 77 82 91 80 94 503 -1.9% 13 516 0 -516 7 200 9 3 24 31 25 9 9	2009 80 78 92 92 92 92 92 92 92 92 92 92 92 92 92	2010 8 81 8 80 7 79 8 78 9 493 0 493 0 493 0 501 0 0 501 0 0 0 -501 0 201 0 79 201 0 79 1 3 0 79 1 3 0 79 1 3 0 79 1 3 1 3 1 3 1 3 1 3 1 3 1 3 1 3	2011 81 81 80 80 83 485 -1.6% 5 490 0 -490 83 3 27 22 10 3 20 9	2012 81 81 81 81 81 81 81 81 81 81	2013 80 80 81 82 83 80 486 0.4% 3 489 0 -489 0 2 2 2 2 2 2 3 5 30 8 8 30 8 8	2014 79 79 81 83 84 82 488 0.4% 3 491 0 -491 3 20 89 2 95 2 15 2	201 44 -0.4 41 -41 286 290 294 370	5 2 778 779 800 82 884 83 884 83 886 % 389 0 899 0 899 2015 288 28 288 28	2016 2 77 78 79 81 83 83 83 481 -1% 3 484 0 -484 0 -484 0 5 201 6 201 8 8 9 2 9 8	2017 77 78 80 82 82 82 476 -1% 3 479 0 -479
Appen Seats: fill Rogers El Grade K 1 2 3 4 5 Subtotals: Pct Chg: SDC: Totals: Capacity: Open Seats: Ohn Adams N Grade 6 7 8 Subtotals: Pct Chg: SDC: Totals: Capacity: Open Seats: Capacity: Den Seats: Capacity: SDC: SDC: Totals: Capacity: Den Seats: Capacity: Den Seats: Capacity: SDC: SDC: Totals: Capacity: Den Seats: Capacity: Den Seats: Capacity: SDC: SDC: Capacity: Den Seats: Capacity: Capacity: SDC: SDC: Capacity: SDC: SDC: Capacity: Capacity: Capacity: Capacity: Capacity: SDC: SDC: Capacity: SDC: SDC: Capacity: Capacity: SDC: SDC: Capacity: Capacity: Capacity: SDC: SDC: Capacity: Capacity: SDC: Capacity: SDC: SDC: SDC: SDC: SDC: SDC: Capacity: SDC: S	-424 ement. 2004 78 119 93 93 124 101 608 28 636 0 -636 0 -636 Xiddle 2004 362 407 355 1124 28	-403 ary 2005 91 81 101 95 95 117 580 -4.6% 23 603 0 -603 0 -603 8 2005 333 375 413 1121 -0.3% 27	-404 2006 78 91 77 96 92 94 528 -9% 23 551 0 -551 2006 322 311 35 99 -11.59 5	-379 2UU 77 82 90 79 95 90 -529 0 -529 200 5 30 7 32 0 32 95 -529 0 -529	-395 2∪∪8 79 77 82 91 80 94 503 -1.9% 13 516 0 -516 7 200 9 3 24 3 25 9, 47 -1.3 47 -1.3 5 9, 9 -1.3 10 -1.3 -1.9% -1.3 -1.9% -1.3 -1.9% -1.3 -1.3 -1.3 -1.9% -1.3 -1.3 -1.3 -1.9% -1.3 -	2009 80 78 92 79 279 -2.8% 10 499 0 0 2.499 0 0 12 30 9 32 2 3 43 9% 6 -0.3	2010 81 80 79 87 80 97 98 99 90 90 91 91 92 93 940 97 2010 97 2011 307 3340 93% 405	2011 81 81 80 80 80 80 83 485 -1.6% 5 490 0 -490 83 3 20 83 3 27 2 10 3 20 9 % 0.8	2U12 81 81 81 81 81 81 81 81 81 81	2013 80 80 81 82 83 80 486 0.4% 3 489 0 -489 0 -489 2 201 29 20 10 20 20 10 20 35 30 8% -0.1	2014 79 79 81 83 84 82 488 0.4% 3 491 0 -491 3 20 89 2 95 2 99 8 2 99 8 2 2 99 8 2 2 99 8 2 2 99 8 2 2 2 2 2 2 2 2 2 2 2 2 2	201 	5 2 778 779 880 882 884 883 886 3 889 0 899 0 899 0 890 28 288 28 288 28 283 28 33 33 33 33	2016 2 77 78 79 81 83 83 481 -1% 3 484 0 -484 0 -484 5 201 4 4 2 5 201 4 4 2 9 2 9 8 8 9 9 -0.8	2017 77 78 80 82 82 82 476 -1% 3 479 0 -479 6 21 83 84 83 84 85 52 52 88 84 -C
Appen Seats: All Rogers El Grade K 1 2 3 4 5 Subtotals: Pct Chg: SDC: Totals: Capacity: Open Seats: Ann Adams M Grade 6 7 8 Subtotals: Pct Chg: SDC: Totals: Capacity: Open Seats: Ann Adams M Capacity: SDC: Totals: Capacity:	-424 ement. 2004 78 119 93 124 101 608 28 636 0 -636 0 -636 Xiddle 2004 362 407 355 1124 28 1152	-403 ary 2005 91 81 101 95 95 117 580 -4.6% 23 603 0 -603 0 -603 8 333 375 413 1121 -0.3% 27 1148	-404 2006 78 91 77 96 92 94 528 -9% 23 551 0 -551 2006 322 31 35 99 -11.59 5104	-379 2UU 77 82 90 79 95 90 -513 -2.8% 16 529 0 -529 0 -529 0 -529 0 -32 0 32 2 9 2 0 -32 0 -52 9 13 -52 9 13 -52 9 13 -52 9 13 -52 9 12 -52 -52 9 12 -52 -52 -52 -52 -52 -52 -52 -5	-395 2008 79 77 82 91 80 94 -1.9% 13 516 0 -516 7 200 9 3 24 3 25 9 4 -1.3 55 9 4 -1.3 55 9 -1.3 55 9 -1.3 -1.9% -1.3 -1.9% -1.3 -1.9% -1.3 -1.3 -1.9% -1.3 -1.9% -1.3 -1.9% -1.3 -1.9% -1.3 -1.9% -1.3 -1.9% -1.3 -1.9% -1.3 -1.9% -1.3 -1.9% -1.3 -1.9% -1.3 -1.9% -1.3 -1.9% -1.3 -1.9% -1.3 -1.9% -1.3 -1.9% -1.3 -1.3 -1.3 -1.3 -1.9% -1.3 -1.	2UUUUUUUUUUUUUUUUUUUUUUUUUUUUUUUUUUUUU	2010 81 80 79 87 80 79 80 79 84 99 91 9 84 9 9 84 9 9 85 9 -501 9 201 0 -501 9 -201 0 9 -201 0 9 -201 0 9 -201 0 9 -201 0 9 -201 0 9 -201 0 9 -201 0 9 -201 0 9 -201 0 -201 -201 0 -201 -201 0 -201 -2	2011 81 81 80 80 80 80 80 80 80 80 80 80	2012 81 81 81 81 81 81 81 81 81 81	2013 80 80 81 82 83 80 486 0.4% 3 489 0 -489 2 2 201 29 20 20 20 20 20 20 20 20 20 20 20 20 20	2014 79 79 81 83 84 82 488 0.4% 3 491 0 -491 3 20 89 2 2 95 2 15 2 99 8 42 41 2 41 8 48 8 48 48 8 48 48 8 48 48	201 	5 2 778 779 800 82 824 83 884 83 889 0 899 0 890 28 28 28 28 28 28 28 28 389 389 389	2016 2 77 78 79 81 83 83 481 -1% 3 484 0 -484 0 -484 5 201 4 4 2 5 201 4 4 2 9 2 9 9 8 8 8 8 8 8 8 8 8 8 8 8 8 8 8	2017 77 78 80 82 82 82 82 476 -1% 3 3 479 0 -479 6 20 83 84 83 84 85 52 52 9% -C
Appen Seats: fill Rogers El Grade K 1 2 3 4 5 Subtotals: Pct Chg: SDC: Totals: Capacity: Open Seats: Ohn Adams N Grade 6 7 8 Subtotals: Pct Chg: SDC: Totals: Capacity: Open Seats: Capacity: Den Seats: Capacity: SDC: SDC: Totals: Capacity: Den Seats: Capacity: Den Seats: Capacity: SDC: SDC: Totals: Capacity: Den Seats: Capacity: Den Seats: Capacity: SDC: SDC: Capacity: Den Seats: Capacity: Capacity: SDC: SDC: Capacity: SDC: SDC: Capacity: Capacity: Capacity: Capacity: Capacity: SDC: SDC: Capacity: SDC: SDC: Capacity: Capacity: SDC: SDC: Capacity: Capacity: Capacity: SDC: SDC: Capacity: Capacity: SDC: Capacity: SDC: SDC: SDC: SDC: SDC: SDC: Capacity: SDC: S	-424 ement. 2004 78 119 93 93 124 101 608 28 636 0 -636 0 -636 2004 362 407 355 1124 28 1152 0	-403 ary 2005 91 81 101 95 95 117 580 -4.6% 23 603 0 -603 0 -603 8 333 375 413 1121 -0.3% 27 1148 0	-404 2006 78 91 77 96 92 94 528 -9% 23 551 0 -551 2006 32 31 35 99 -11.59 5 104	-379 2UU 77 82 90 79 95 90 -529 0 -529 200 5 30 7 32 0 32 95 -529 0 -529	-395 2∪∪8 79 77 82 91 80 94 503 -1.9% 13 516 0 -516 0 24 33 516 0 25 6 0 -516 7 200 0 9 3 24 3 2 3 5 9 9 9 1 3 5 1 9 9 1 3 5 1 9 9 1 3 5 1 9 1 3 5 1 9 1 3 5 1 9 1 3 5 1 9 1 3 5 1 9 1 3 5 1 9 1 3 5 1 9 1 3 5 1 9 1 3 5 1 9 1 3 5 1 9 1 9 1 3 5 1 9 1 9 1 3 5 1 9 1 9 1 3 5 1 9 9 1 9 1 9 1 9 1 9 1 9 1 9 1 9 1 9 1 9 1 9 1 9 1 9 1 9 1 9 1 9 1 9 1 9 1 9 1 9 9 1 9 1 9 1 9 1 9 1 9 1 9 1 1 1 1 1 1 1 1 1 1 1 1 1	2009 80 78 92 92 92 92 92 92 92 92 92 92 92 93 93 93 93 93 93 93 93 93 93 93 93 93	2010 81 80 79 87 8 9 9 9 9 9 9 9 9 9 9 9 9 9	2011 81 81 80 80 80 80 83 485 -1.6% 5 490 0 -490 83 3 20 83 3 27 2 10 3 20 9 % 0.8	2012 81 81 81 81 81 81 81 81 81 81	2013 80 80 81 82 83 80 486 0.4% 3 489 0 -489 0 -489 2 2 2 2 2 5 3 5 3 8 6 6 2 2 3 5 3 8 6 7 9 2 2 16 2 2 9 2 16 2 9 9 2 16 2 9 9 9 9 9 9 9 9 9 9 9 9 9 9 9 9 9 9	2014 79 79 81 83 84 82 488 0.4% 3491 0 -491 3 20 89 2 5 2 99 8 2 99 8 2 2 99 8 2 2 99 8 2 2 99 8 2 2 9 8 2 2 9 8 2 2 9 8 2 2 2 2 2 2 2 2 2 2 2 2 2	201 	5 2 778 779 800 82 824 83 884 83 889 0 899 0 890 28 28 28 28 28 28 28 28 389 389 389	2016 2 77 78 79 81 83 83 481 -1% 3 484 0 -484 5 201 4 2 9 201 6 201 8 8 8 3 8 8 3 8 8 3 8 3 8 3 8 3 8 3 8	2017 77 78 80 82 82 82 476 -1% 3 479 0 -479 6 21 83 84 83 84 85 52 52 88 84 -C
open Seats: fill Rogers El Frade K 1 2 3 4 5 Subtotals: Pct Chg: SDC: Totals: Capacity: open Seats: ohn Adams N Frade 6 7 8 Subtotals: Pct Chg: SDC: Totals: Capacity: SDC: Totals: Capacity: SDC: Totals: Capacity: SDC: Totals: Capacity: SDC: Totals: Capacity: SDC: Totals: Capacity: SDC: Totals: Capacity: SDC: Totals: Capacity: SDC: Totals: Capacity: SDC: Totals: Capacity: SDC: Totals: Capacity: SDC: Totals: Capacity: SDC: Totals: Capacity: SDC: Totals: Capacity: SDC: Totals: Subtotals: Pct Chg: SDC: Totals: Capacity: SDC: Totals: Capacity: SDC: Totals: Capacity: SDC: Totals: Capacity: SDC: Totals: Subtotals: Pct Chg: SDC: SDC: SDC: SDC: Totals: SDC: SDC: SDC: Capacity: SDC: SDC: SDC: SDC: SDC: SDC: Capacity: SDC:	-424 ement. 2004 78 119 93 93 124 101 608 28 636 0 -636 0 -636 2004 362 407 355 1124 28 1152 0	-403 ary 2005 91 81 101 95 95 117 580 -4.6% 23 603 0 -603 0 -603 8 333 375 413 1121 -0.3% 27 1148 0	-404 2006 78 91 77 96 92 94 528 -9% 23 551 0 -551 2006 32 31 35 99 -11.59 5 104	-379 2∪∪7 82 90 79 95 90 -513 -2.8% 16 529 0 -529 0 -529 200 5 30 7 32 0 32 9 5 30 0 -529 0 -53 -2 -2 -2 -2 -2 -2 -2 -2 -2 -2	-395 2∪∪8 79 77 82 91 80 94 503 -1.9% 13 516 0 -516 0 24 33 516 0 25 6 0 -516 7 200 0 9 3 24 3 2 3 5 9 9 9 1 3 5 1 9 9 1 3 5 1 9 9 1 3 5 1 9 1 3 5 1 9 1 3 5 1 9 1 3 5 1 9 1 3 5 1 9 1 3 5 1 9 1 3 5 1 9 1 3 5 1 9 1 3 5 1 9 1 3 5 1 9 1 9 1 3 5 1 9 1 9 1 3 5 1 9 1 9 1 3 5 1 9 9 1 9 1 9 1 9 1 9 1 9 1 9 1 9 1 9 1 9 1 9 1 9 1 9 1 9 1 9 1 9 1 9 1 9 1 9 1 9 9 1 9 1 9 1 9 1 9 1 9 1 9 1 1 1 1 1 1 1 1 1 1 1 1 1	2009 80 78 92 92 92 92 92 92 92 92 92 92 92 93 93 93 93 93 93 93 93 93 93 93 93 93	2010 81 80 79 87 8 9 9 9 9 9 9 9 9 9 9 9 9 9	2011 81 81 80 80 80 80 80 80 80 80 80 80	2012 81 81 81 81 81 81 81 81 81 81	2013 80 80 81 82 83 80 486 0.4% 3 489 0 -489 0 -489 2 2 2 2 2 5 3 5 3 8 6 6 2 2 3 5 3 8 6 7 9 2 2 16 2 2 9 2 16 2 9 9 2 16 2 9 9 9 9 9 9 9 9 9 9 9 9 9 9 9 9 9 9	2014 79 79 81 83 84 82 488 0.4% 3491 0 -491 3 20 89 2 5 2 99 8 2 99 8 2 2 99 8 2 2 99 8 2 2 99 8 2 2 9 8 2 2 9 8 2 2 9 8 2 2 2 2 2 2 2 2 2 2 2 2 2	201 	5 2 78 79 80 82 84 83 83 84 83 89 0 89 2015 28 28 28 28 28 28 28 28 28 28 28 28 28 28 28 28 28 28 28 28 28 28 28 28 28 28 28 28 28 28 28 28 389 389 389	2016 2 77 78 79 81 83 83 481 -1% 3 484 0 -484 5 201 4 2 9 201 6 201 8 8 8 3 8 8 3 8 8 3 8 3 8 3 8 3 8 3 8	2017 77 78 80 82 82 82 476 -1% 3 479 0 -479 0 -479 0 83 84 85 52 52 88 84 85 52 52 83 890 0

Grade	2004	2005	2004	2007	2008	2000	2010	2011	2012	2012	2014	2015	2016	2017
	396													
6		369						387	393	384	378			368
7	396					392		398	393	405	392			37
8	447	392	392	373	367	374		362	390	385	397	385		373
Subtotals:	1239	1168				1131		1147	1176	1174	1167			111
Pct Chg: SDC:	44	-5.7% 47	-3.2% 57					0.2% 71	2.5% 77	-0.2% 76	-0.6% 74			-0.9% 7
Totals:	1283	1215	1188			1194		1218	1253	1250	1241	1215		118
Capacity:	0		C			C		0	0	0	0			
Open Seats:	-1283	-1215	-1188	-1176	-1191	-1194	-1212	-1218	-1253	-1250	-1241	-1215	-1199	-118
Malibu 6-8														
Grade	2004	2005	2006	2007	7 2008	3 2009	2010	2011	2012	2013	3 2014	2015	2016	2017
6	181	177	15	8 14	2 132	2 165	5 127	132	2 12	3 140	146	150	153	155
7	226	177	17	1 15	5 140	0 130	163	3 126	5 13	1 121	138	144	148	151
8	204	213	15	9 16	9 152	2 137	7 127	158	3 12	3 127	7 118	135	140	145
Subtotals:	611	567	48										441	451
Pct Chg:	011	-7.2%		6 -4.5%										2.3%
SDC:	0	0	2										14	14
Totals:	611	567	50										455	465
Capacity: Open Seats:	0 -611	0 -567	-50		0 (3 -439					0 0 0 -402			0 -455	0 -465
Santa Monica	Altern	ative												
Grade	2004	2005	2006	2007	2008	2009	2010	2011	2012	2013	2014	2015	2016	2017
K	20	20	19	20	20	20	19	19	19	19	19	19	18	18
1	19	20	19	20	19	19	19	19	19	19	18	18	18	18
2	19	19	20	20	20	19	19	19	19	19	18	18	18	18
3	21	20	20	20	21	20	20	20	20	20	20	20	19	19
4	20	21	24	23	21	22	21	21	21	21	20	20	20	20
5	24	23	26	23	24	21	22	21	22	21	21	21	21	21
6	24	20	23	24	23	25	21	23	21	22	21	21	21	21
7		23	23			23	25			21	22			
	24			18	24			22	23			21	21	21
8	20	24	23	23	18	24	23	25	21	22	21	21	21	21
Subtotals:	191	190	196	191	190	193	189	189	185	184	180	179	177	177
Pct Chg: SDC:	0	-0.5% 0	3.2% 0	-2.6% 0	-0.5% 0	1.6% 0	-2.1% 0	0% 0	-2.1% 0	-0.5% 0	-2.2% 0	-0.6% 0	-1.1%	0% 0
Totals:	191	190	196	191	190	193	189	189	185	184	180	179	177	177
Capacity:	0	0	0	0	0	0	0	0	0	0	0	0	0	0
Open Seats:	-191	-190	-196	-191	-190	-193	-189	-189	-185	-184	-180	-179	-177	-177
Malibu High														
0	2004	2005	2006	2007	2008	2009	2010	2011	2012	2013	2014	2015	2016	2017
9	213	194	213	162	170	157	142	133	164	126	132	123	140	146
10	166	204	194	213	162	169	156	142	132	164	126	132	122	140
11	158	164	204	183	207	157	165	152	138	129	160	123	128	119
12	178	160	168	204	180	204	156	163	150	137	128	159	122	128
Subtotals:	715	722	779	762	719	687	619	590	584	556	546	537	512	533
Pct Chg:				-2.2%								-1.6%		4.1%
SDC:	0	5	25	30	28	27	24	23	22	21	21	20	19	19
	715	727 0	804 0	792 0	747 0	714 0	643 0	613 0	606 0	577 0	567 0	557 0	531 0	552 0
Totals:	0	0		-792	-747	-714	-643	-613	-606	-577	-567	-557	-531	-552
	0 -715	-727	-804	-172									. I	
Totals: Capacity:		-727	-804	-172										
Totals: Capacity:	-715			-172										
Totals: Capacity: Open Seats:	-715 (Conti	nuation			7 2008	8 200	9 2010	2011	2012	2 2013	3 201	4 2015	5 2016	201
Totals: Capacity: Open Seats: Olympic High	-715 (Conti	nuation) 2006	200						2 201 :		4 201 5 1 1		

11	28	30	37	29	34	1 3	1 30) 29	29	29	30	28	29	9 29	9	
12	87	97	58	69	58	3 6	2 57	56	54	53	53	55	51	I 53	3	
Subtotals:	122	137	101	105	98	3 9	9 93	91	89	88	89	89	86	5 88	3	
Pct Chg:		12.3%	-26.3%	4%	-6.7%	5 19	% -6.1%	-2.2%	-2.2%	-1.1%	1.1%	0%	-3.4%	5 2.3%	6	
SDC:	0	0	C				0 0			0	0	0	(-	C	
Totals:	122	137	101						89	88	89	89	86		-	
Capacity:	0	0	C -101			-	0 0 9 -93	-	0 -89	0 -88-	0 -89	0 -89	(2	
Open Seats:	-122	-137	-101	-105	-98	5 -9	9 -93	5 -91	-89	-88	-89	-89	-86	5 -88	5	
Santa Monica	High															
Grade	2004	2005	2006	2007	2008	2009	9 2010	2011	2012	2013	2014	2015	2016	5 201	7	
9	892	839	763	741	706	69	3 686	698	696	678	703	694	67	7 60	57	
10	852	854	802	759	729	69	5 683	677	686	687	669	693	68	3 60	68	
11	781	815	779	760	713	68	3 651	641	635	644	646	629	65	0 64	42	
12	846	746	710	729	712	67	0 641	611	602	593	603	604	58	7 60	57	
Subtotals:	3371	3254	3054	2989	2860					2602	2621	2620	259			
Pct Chg: SDC:	0	-3.5% 0	-6.1% 94	-2.1%	-4.3%				-0.3% 98	-0.6% 96	0.7% 95	0% 94	-0.9% 9		% 70	
Totals:	3371	3254	94 3148	3103	110 2970	10 284			2717	2698	95 2716	2714	268			
Capacity:	0	0	0	0	2970		0 0		2/1/	2090	2710	2/14		0 20	0	
Open Seats:											-	-		-		
otals										1						
Fotals Grade	2004	2005	2006					2010	2011	2012	2013			015	2016	2017
Grade K	809	81	9 7	78	790	788	788	787	786	779	9 77	'3	765	756	749	7
Grade K 1	809 858	9 81 3 77	9 7 ⁻ 7 7 ⁰	78	790 772	788 777	788 774	787 773	786 773	779	9 77 5 76	'3 6	765 758	756 750	749 743	7
Grade K 1 2	809 858 807	9 81 8 77 7 83	9 7 ⁻ 7 79 5 70	78 95 60	790 772 797	788 777 765	788 774 774	787 773 773	786 773 772	779	9 77 5 76 0 77	73 06 70	765 758 764	756 750 757	749 743 749	7
Grade K 1 2 3	809 858 807 859	81 8 7 83 9 80	9 7 ⁻ 7 7 ⁰ 5 70 5 8:	78 95 60 30	790 772 797 775	788 777 765 809	788 774 774 783	787 773 773 786	786 773 772 783	779 779 770 783	9 77 5 76 9 77 3 78	73 66 70 82	765 758 764 783	756 750 757 773	749 743 749 768	7 7 7 7
Grade K 1 2	809 858 807	 81 77 83 80 84 	9 7 ⁻ 7 7 ⁰ 5 70 5 8: 3 8 ⁻	78 778 775 775 775 775 775 775 775 775 7	790 772 797	788 777 765	788 774 774	787 773 773	786 773 772	779	77 5 76 5 76 7 77 3 78 3 79	73 56 70 82 88	765 758 764	756 750 757	749 743 749	7 7 7
Grade K 1 2 3 4	809 858 807 859 872	 81 77 83 80 80 84 85 	9 7 [.] 7 7 [.] 5 7. 5 8: 3 8 [.] 3 8 [.]	78 955 500 300 110 488	790 772 797 775 847	788 777 765 809 789	788 774 774 783 824	787 773 773 786 796	786 773 772 783 801	779 779 770 780 798	77 5 76 5 76 3 78 3 78 5 81	 3 6 70 82 98 3 	765 758 764 783 797	756 750 757 773 796	749 743 749 768 787	7 7 7 7 7 7
Grade K 1 2 3 4 5	809 858 807 859 872 843	 81 77 83 783 80 80 84 85 89 	9 7 7 7 5 7 6 5 8 3 8 3 8 4 9 8	78 75 60 30 10 48 70	790 772 797 775 847 824	788 777 765 809 789 858	788 774 774 783 824 803	787 773 773 786 796 837	786 773 772 783 801 810	779 779 770 783 798 810	77 77 77 77 77 77 77 77 77 77 77 77 77 77 77 77 77 77 77 78 79 79 79 70 79 70 70 70 71 72 73 74 75 76 77 78 79 79 70 70 71 72 73 74 75 76 77 78 79 79 70 71 72 73 74 75 75 76 76 77 78 78 79 79 70 70 <td> 73 66 70 32 98 33 35 </td> <td>765 758 764 783 797 811</td> <td>756 750 757 773 796 811</td> <td>749 743 749 768 787 810</td> <td>7 7 7 7 7 7 8</td>	 73 66 70 32 98 33 35 	765 758 764 783 797 811	756 750 757 773 796 811	749 743 749 768 787 810	7 7 7 7 7 7 8
Grade K 1 2 3 4 5 6	809 858 807 859 872 843 963	 81 77 83 77 83 80 80 80 81 80 81 81 82 83 84 85 86 86 86 86 87 <	9 77 7 79 5 77 5 83 3 8 3 8 3 8 4 9 8 2 88	78 955 300 100 448 335	790 772 797 775 847 824 849	788 7777 765 809 789 858 858	788 774 774 783 824 803 877	787 773 773 786 796 837 822	786 773 772 783 801 810 857	779 779 770 783 799 810 830	777 778 778 779 779 779 779 779 779 779 779 779 779 779 779 779 779 779	 73 70 70 70 72 73 74 75 76 <	765 758 764 783 797 811 831	756 750 757 773 796 811 828	749 743 749 768 787 810 827	7 7 7 7 7 8 8 8 8
Grade K 1 2 3 4 5 6 7	809 858 807 859 872 843 963 1053	81 87 83 9 80 2 84 85 8 8 8 9 8 8 9 8 9 8 9	9 77 7 79 5 77 5 83 3 88 3 88 9 88 2 88 2 88 2 92	78 95 60 30 10 48 35 52 4	790 772 797 775 847 824 849 871	788 777 765 809 789 858 850 850	788 774 774 783 824 803 877 856	787 773 773 786 796 837 822 884	786 773 772 783 801 810 857 833	779 779 770 783 799 810 830 830	9 77 5 76 8 78 3 78 3 79 6 81 5 83 3 84 9 84	 73 66 70 32 88 33 35 42 49 	765 758 764 783 797 811 831 842	756 750 757 773 796 811 828 836	749 743 749 768 787 810 827 833	7 7 7 7 8 8 8 8 8 8
Grade K 1 2 3 4 5 6 7 8	809 858 807 859 872 843 963 1053 1026	81 87 88 88 88 88 88 88 88 88 89 89 800 104 103	9 77 7 79 5 77 5 83 3 88 3 88 9 88 2 88 2 92 6 97	78 95 500 300 100 448 770 335 224	790 772 797 847 824 849 871 887	788 777 765 809 789 858 850 854 854	788 774 774 783 824 803 877 856 842	787 773 773 786 796 837 822 884 845	786 773 772 783 801 810 857 833 870	774 779 770 783 799 810 830 886 886	9 77 5 76 9 77 8 78 9 81 5 81 5 83 8 84 9 84 1 80	 73 70 70 82 78 73 70 <	765 758 764 783 797 811 831 842 830	756 750 757 773 796 811 828 836 830	749 743 749 768 787 810 827 833 824	7 7 7 7 8 8 8 8 8 8 8 8 8 8
Grade K 1 2 3 4 5 6 7 8 8 9	809 858 807 859 872 843 963 1053 1026 1107	8 81 8 77 8 77 8 80 2 84 8 85 8 89 8 98 9 104 7 103 8 106	9 7 7 7 5 7 5 8 3 8 9 8 2 8 2 9 6 9 5 100	78 50 50 30 48 70 35 24 77 701	790 772 797 847 824 849 871 887 904	788 777 765 809 789 858 850 854 859 857	788 774 774 783 824 803 877 856 842 851	787 773 773 786 796 837 822 884 845 829	786 773 772 783 801 810 857 833 870 832	774 779 770 770 810 830 860 860 860 810 860	9 77 5 76 9 777 6 77 8 78 7 8 8 78 8 79 8 84 9 84 8 85	73 73 76 70 72 78 79 70 <td>765 758 764 783 797 811 831 842 830 836</td> <td>756 750 757 773 796 811 828 836 836 830 818</td> <td>749 743 749 768 787 810 827 833 824 818</td> <td>7 7 7 7 8 8 8 8 8 8 8 8 8 8 8 8 8 8</td>	765 758 764 783 797 811 831 842 830 836	756 750 757 773 796 811 828 836 836 830 818	749 743 749 768 787 810 827 833 824 818	7 7 7 7 8 8 8 8 8 8 8 8 8 8 8 8 8 8
Grade K 1 2 3 4 5 6 7 8 9 9 10	809 858 807 859 872 843 963 1053 1026 1107	9 81 3 77 7 83 9 80 2 84 3 85 3 89 3 98 5 104 7 103 3 106 7 100	9 7 7 7 5 7 5 8 3 8 3 8 9 8 2 92 6 9 5 100 9 102	78 50 50 30 10 48 70 335 24 77 20	790 772 797 847 824 849 871 887 904 978	788 777 765 809 789 858 850 854 859 877 896	788 774 774 783 824 803 877 856 842 851 869	787 773 773 786 796 837 822 884 845 829 844	786 773 772 783 801 810 857 833 870 832 824	779 779 770 783 799 810 830 863 864 864 864 864 864 864	9 77 5 76 9 77 6 76 7 77 8 76 8 76 6 81 5 83 8 84 9 84 1 80 3 85 2 80	73 76 70 70 72 73 74 75 76 77	765 758 764 783 797 811 831 831 842 830 836 836	756 750 757 773 796 811 828 836 836 830 818 830	749 743 749 768 787 810 827 833 824 818 818	7 7 7 7 8 8 8 8 8 8 8 8 8 8 8 8 8 8 8 8
Grade K 1 2 3 3 4 5 5 6 7 8 9 9 10 11	809 858 807 859 872 843 963 1053 1026 1107 1023 967	9 81 3 77 7 83 9 80 2 84 3 85 3 98 5 104 7 103 3 106 7 100 1 100	9 7 7 7 5 7 5 8 3 8 9 8 2 8 2 9 6 9 5 100 9 102 3 9	78 95 500 300 110 335 348 355 324 355 224 360 100	790 772 797 847 847 849 871 887 887 904 978 972 902	788 777 765 809 789 858 850 854 859 854 859 877 896 954	788 774 774 783 824 803 877 856 842 851 869 871	787 773 773 786 796 837 822 884 845 829 844 844	786 773 772 783 801 810 857 833 870 832 824 824	779 779 770 783 799 810 830 863 864 864 865 825 860	9 77 5 76 9 77 8 76 9 77 8 78 9 81 5 81 5 83 6 81 5 82 9 84 9 84 9 84 9 82 8 85 2 800 5 76	73 73 76 70 72 73 74 75 76 77 78 79 71 72 73 74 75 76 77 78 79 79 70 70 71 72 73 73 74 75 75 76 77 78 79 79 79 79 79 70 <td>765 758 764 783 797 811 831 831 830 836 836 836 836 836</td> <td>756 750 757 773 796 811 828 836 830 818 830 818 830 780</td> <td>749 743 749 768 787 810 827 833 824 818 810 807</td> <td>7 7 7 8 8 8 8 8 8 8 8 8 8 8 8 8 7 7</td>	765 758 764 783 797 811 831 831 830 836 836 836 836 836	756 750 757 773 796 811 828 836 830 818 830 818 830 780	749 743 749 768 787 810 827 833 824 818 810 807	7 7 7 8 8 8 8 8 8 8 8 8 8 8 8 8 7 7
Grade K 1 2 3 3 4 5 5 6 7 7 8 9 10 10 11 2 Subtotals: Pct Chg:	809 858 807 859 872 843 963 1053 1026 1107 1023 967 11111 12298	9 811 3 777 7 833 9 800 2 844 3 853 3 898 5 104 7 1033 3 106 7 1000 1 100 3 1196 -2.79 -2.79	9 7 7 7 5 7 5 8 3 8 3 8 9 8 2 9 6 9 5 100 9 100 3 9 8 1143 6 -4.5	78 300 310 48 370 385 385 397 200 311 324 315 316 317 318 319 320 321 322 323 324 325 326 327 328 329 320 321 322 334 334 334 334	790 772 797 847 824 849 871 887 904 978 972 972 972 268 1 -2	788 777 765 809 789 858 850 854 859 877 896 954 950	788 774 773 824 803 877 856 842 851 869 871 936 10848 -1.6%	787 773 778 786 837 822 884 845 829 844 846 854 10676 -1.6%	786 773 772 783 801 810 857 833 870 832 824 822 830 10593 -0.8%	779 779 770 783 799 810 880 880 880 880 800 800 800 1053 -0.6%	9 77 5 76 9 77 6 77 8 78 9 78 6 81 5 83 6 81 5 83 8 84 9 84 1 80 3 85 2 80 5 78 1047 -0.5%	73 73 76 70 72 73 74 70	765 758 764 783 797 811 831 831 832 830 836 836 836 836 784 437 4%	756 750 757 773 796 811 828 836 830 818 830 818 830 780 818 10383 -0.5%	749 743 749 768 787 810 827 833 824 818 810 807 760 10285 -0.9%	77777777777777777777788888888888888888
Grade K 1 2 3 3 4 5 6 7 8 9 10 11 12 Subtotals: Pct Chg: SDC:	809 858 807 859 872 843 963 1053 1026 1107 1023 967 11111 12298 248	9 811 3 777 7 833 9 800 2 844 3 853 3 988 9 104 7 103 3 106 7 100 1 100 3 1196 -2.79 21	9 7 7 7 5 7 5 8 3 8 3 8 9 8 2 92 6 9 5 100 9 100 3 9 8 1142 6 -4.5 9 38	78 300 301 302 303 304 305 305 306 307 308 309 309 301 302 303 304 311 305 307	790 772 777 847 824 849 871 904 972 202 268 1 55% 387	788 777 765 809 858 858 850 854 859 877 896 954 950	788 774 773 824 803 877 856 842 851 869 871 936 10848 -1.6% 353	787 773 778 786 837 822 884 845 829 844 846 854 10676 -1.6% 339	786 773 772 783 801 810 857 833 870 832 824 822 830 10593 -0.8% 330	779 779 770 783 799 810 830 830 860 860 880 800 800 800 800 1053 -0.6% 32	9 77 5 76 9 777 6 777 8 778 8 778 8 778 6 813 5 833 8 844 9 844 1 803 2 802 6 778 9 844 1 803 3 852 2 802 6 778 9 1047 -0.55 31	73 73 76 70 70 71 72 73 74 70 74 70 74 70	765 758 764 783 797 811 831 842 830 836 7784 437 4% 310	756 750 757 773 796 811 828 836 830 818 830 818 830 780 818 10383 -0.5% 304	749 743 749 768 787 810 827 833 824 818 810 807 760 10285 -0.9% 298	77 77 77 88 88 88 88 88 88 88 88 88 88 8
Grade K 1 2 3 3 4 5 6 7 8 9 10 11 12 Subtotals: Pct Chg: SDC: Totals:	809 858 807 859 872 843 963 1053 1026 1107 1023 967 11111 12298	9 811 3 777 7 833 9 800 2 844 3 853 3 989 3 980 4 103 5 106 7 100 1 100 3 1196 -2.79 21 3 1218	9 7 7 7 5 7 5 8 3 8 3 8 9 8 2 92 6 9 5 100 9 100 3 93 8 1142 -4.5 38 7 1182	78 300 301 302 303 304 305 305 306 307 308 309 300 301 302 303 304 305 307 308 309 301 302 303 304 307 <td>790 772 777 847 824 849 871 904 9778 9072 2268 1 55% 387 1</td> <td>788 777 765 809 858 850 854 859 877 896 954 950 1026 2.1% 367 1393</td> <td>788 774 774 783 824 803 877 856 842 851 869 871 936 10848 -1.6% 353 11201</td> <td>787 773 778 786 837 822 884 845 829 844 846 854 10676 -1.6% 339 11015</td> <td>786 773 772 783 801 810 857 833 870 832 824 822 830 10593 -0.8% 330 10923</td> <td>779 779 770 783 799 810 830 860 860 880 800 800 800 800 1053 -0.6% 32 10852</td> <td>9 77 5 76 9 77 6 77 8 78 9 77 6 81 5 83 6 81 6 83 8 84 9 84 1 80 8 85 2 80 6 78 1047 -0.5' 31 1078</td> <td>3 33 46 40 42 43 44 40 44 40 55 44 100 55 43</td> <td>765 758 764 783 797 811 831 842 830 836 784 437 4% 310 747</td> <td>756 750 757 773 796 811 828 836 830 818 830 818 830 780 818 10383 -0.5% 304 10687</td> <td>749 743 749 768 787 810 827 833 824 818 810 807 760 10285 -0.9% 298 10583</td> <td>77777777777777777777788888888888888888</td>	790 772 777 847 824 849 871 904 9778 9072 2268 1 55% 387 1	788 777 765 809 858 850 854 859 877 896 954 950 1026 2.1% 367 1393	788 774 774 783 824 803 877 856 842 851 869 871 936 10848 -1.6% 353 11201	787 773 778 786 837 822 884 845 829 844 846 854 10676 -1.6% 339 11015	786 773 772 783 801 810 857 833 870 832 824 822 830 10593 -0.8% 330 10923	779 779 770 783 799 810 830 860 860 880 800 800 800 800 1053 -0.6% 32 10852	9 77 5 76 9 77 6 77 8 78 9 77 6 81 5 83 6 81 6 83 8 84 9 84 1 80 8 85 2 80 6 78 1047 -0.5' 31 1078	3 33 46 40 42 43 44 40 44 40 55 44 100 55 43	765 758 764 783 797 811 831 842 830 836 784 437 4% 310 747	756 750 757 773 796 811 828 836 830 818 830 818 830 780 818 10383 -0.5% 304 10687	749 743 749 768 787 810 827 833 824 818 810 807 760 10285 -0.9% 298 10583	77777777777777777777788888888888888888
Grade K 1 2 3 3 4 5 6 7 8 9 10 11 12 Subtotals: Pct Chg: SDC:	809 858 807 859 872 843 963 1053 1026 1107 1023 967 11111 12298 12546	9 811 3 777 7 833 9 800 2 844 3 855 3 980 2 844 3 855 3 980 3 980 4 1033 3 106 7 1000 1000 1000 1100 -2.79 2.11 1218	9 7 7 74 5 74 5 74 5 83 3 84 9 88 2 92 6 9 5 100 9 100 3 93 8 1143 9 33 7 1183 0 1183	78	790 772 777 775 847 824 847 871 887 904 9778 972 2268 1 55% 6555 0	788 777 765 809 789 858 850 854 859 877 896 954 950 1026 2.1% 367 1393 0	788 774 774 783 824 803 877 856 842 851 869 871 936 10848 -1.6% 353 11201 0	787 773 778 786 796 837 822 884 845 845 844 846 854 10676 -1.6% 339 11015 0	786 773 772 783 801 810 857 833 870 832 824 822 830 10593 -0.8% 330 10923 0	779 779 770 783 799 810 830 886 880 880 880 800 800 1053 -0.6% 322 10853	9 77 5 76 0 77 3 78 4 81 5 81 5 81 5 81 5 81 6 83 8 84 9 84 1078 80 1078 1078	73 73 76 70 72 73 74 70 73 74 70 74 70 73 74 70 70 71	765 758 764 783 797 811 831 831 833 836 836 836 836 836 836 784 437 4% 310 747 0	756 750 757 773 796 811 828 836 830 818 830 780 818 830 780 818 10383 -0.5% 304 10687 0	749 743 749 768 787 830 827 833 824 818 810 807 760 10285 -0.9% 298 10583 0	77 77 77 88 88 88 88 88 88 88 88 88 88 8

CONSERVATIVE

Projections (SMM08Cnsv)

Change Study Projections Enrollment History Residential Demographics Thematic Maps Student Plot Custom Plot

Logout **?Help**

View District I	Projectio	ns												
All Schools			Pos	st-Transf	er	View	School P	rojections						
II School Post dison Elemer		sfer												
	2004	2005	2006	2007	2008	2009	2010	2011	2012	2013	2014	2015	2016	2017
К	59	79	78	80	77	74	72	72	70	69	67	66	65	63
1	78	65	76	76	80	76	74	72	71	70	69	67	66	65
2	71	71	59	74	74	78	75	72	71	70	68	67	66	64
3	66	66	66	56	74	74	78	75	72	71	70	69	67	66
4	60	57	60	64	56	74	74	78	75	72	71	70	69	67
5	68	55	56	62	63	55	73	73	77	74	71	70	69	68
Subtotals:	402	393	395	412	424	431	446	442	436	426	416	409	402	393
Pct Chg: SDC:	0	-2.2%												-2.2%
Totals:	402	0 393	0 395	0 412	0 424	0 431	0 446	0 442	0 436	0 426	0 416	0 409	0 402	0 393
Capacity:	0	0	0	0	0	0	0	0	0	0	0	0	0	0
Open Seats:	-402	-393	-395	-412	-424	-431	-446	-442	-436	-426	-416	-409	-402	-393
ranklin Eleme	entary													
Grade	2004	2005	2006	2007	2008	2009	2010	2011	2012	2013	2014	2015	2016	2017
К	133	136	118	119	113	108	106	104	102	2 100	98	96	9	4 92
1	129	120	138	120	119	113	108	105	i 104	102	2 100	98	3 9	6 94
2	119	127	133	139	122	121	115	110	108	3 106	5 104	102	2 10	D 98
3	139	127	126	138	135	119	118	112	108	3 105	5 103	101	9	9 97
4	130	137	128	128	139	137	120	119	113	3 109	9 106	104	10	2 100
5	117	132	141	131	129	140	138	121	120) 114	109	106	5 10	5 103
Subtotals:	767	779	784	775	757	738								
Pct Chg: SDC:	20	1.6% 18	0.6%	-1.1% 17	-2.3% 16	-2.5% 15								
Totals:	787	797	801	792	773	753								
Capacity:	0	0	0	0	0	0								0 0
Open Seats:	-787	-797	-801	-792	-773	-753	-718	-683	-666	-647	-630	-617	-60	6 -594
Grant Element	tary													
Grade	2004	2005	2006	2007	2008	2009	2010	2011	2012	2 2013	3 2014	2015	5 201	5 2017
К	106	105	96	92	88	84	4 83	2 8	1 8	0 7	8 7	7 7	5 7	4 72
1	110	110	110	99	92	88	8 8	5 8	3 8	2 8	0 7	8 7	7 7	5 74
2	107	114	103	112	94	8	7 8	3 8	0 7	8 7	7 7	6 7	4 7	3 71
3	106	102	113	101	112	94	4 8	7 8	3 8	0 7	8 7	7 7	6 7	4 73
4	106	106	106	109	100	111	1 93	3 8	6 8	2 7	9 7	7 7	6 7	5 73
5	102	97	107	104	107	99	9 11	9	2 8	5 8	1 7	8 7	6 7	5 74
Subtotals:	637	634	635	617	593									
Pct Chg: SDC:	23	-0.5% 22	0.2% 21	-2.8% 23	-3.9% 22		6 -4.19 2 2 ⁻				6 -2.19 9 1			% -2% 8 18
Totals:	660	656	656	640										
Capacity:	0	0	0	0	0	(-585) C) 1 -52	0	0 7 -49			0 3 -46	0 0 4 -455


Grade 2004 2005 2006 2007 2008 2009 2010 2011 2012 2013 2014 2015 2016 2017

						47	47				44	43		
К	63	47	55	48	47	47	47	46	46	45	44	43	42	41
1	45	46	44	51	46	45	45	45	45	44	43	42	41	40
2	54	47	43	40	49	44	44	43	43	43	42	41	40	40
3	58	48	48	43	43	53	47	47	46	46	46	45	44	43
4	48	57	47	60	44	45	55	49	48	48	47	47	46	45
5	59	55	54	50	62	45	47	56	50	49	49	49	48	47
Subtotals:	327	300	291	292	291	279	285	286	278	275	271	267	261	256
Pct Chg:	527	-8.3%	-3%							-1.1%		-1.5%		-1.9%
SDC:	24	20	18	16	14	12	10	9	7	7	6	6	6	e
Totals:	351	320 0	309 0	308	305 0	291 0	295 0	295 0	285 0	282 0	277 0	273 0	267 0	262
Capacity: Open Seats:	0 -351	-320	-309	0 -308	-305	-291	-295	-295	-285	-282	-277	-273	-267	-262
uan Cabrillo	Elemer	ntary												
Grade	2004	2005	2006	200	7 2008	2009	2010	201	1 2012	2013	2014	2015	2016	201
К	52	48	4	3 5	7 54	52	50	9 49	9 48	47	47	46	5 45	4
1	58	51	4											
2	38	53	4											
3	51	44	5											
4	60	51	4											
5	53	63	4	3 49	9 56	46	41	39	9 52	49	9 47	45	5 45	
Subtotals:	312	310	273											
Pct Chg: SDC:	28	-0.6% 14	-11.9% 1(60% 71	-3.5% 0			6 1.8% 0 0					
		324	28											
Totals:	340	524							0 0	0) () () O	1
Totals: Capacity:	0	0			0 C									
Totals: Capacity: Open Seats:	0 -340	0 -324	-28											-25
Totals: Capacity: Open Seats: AcKinley Elen	0 -340 nentary	0 -324				-278	-276	-280	0 -285		-270) -264	4 -259	
Totals: Capacity: Open Seats: AcKinley Elen	0 -340 nentary	0 -324	-28	3 -29	5 -289 2008	-278 2009	-276 2010	201	0 -285 1 201	-276 2 201:	-270 3 2014) -264 4 201	4 -259 5 2016	5 201
Totals: Capacity: Open Seats: AcKinley Elen Grade	0 -340 nentary 2004	0 -324 / 2005	-28 2006	3 -29 2007	5 -289 2008 1 60	-278 2009 59	2010 2010	 -280 201 5 	0 -285 1 201 59 5	-276 2 201: 7 5	-270 3 201 4 6 5	-264 4 201 5 5	4 -259 5 2016 54 5	5 20 1 3
Totals: Capacity: Open Seats: AcKinley Elen Grade K	0 -340 nentary 2004 62	0 -324 2005 55	-283 2006 60	2007 6	 2008 600 590 	-278 2009 59 58	2010 2010 3 5 ⁻¹	201 201 5 7	0 -285 1 201 59 5 57 5	-276 2 201: 7 5 6 5	 -270 3 2014 6 5 5 5 	-264 4 201 5 5 4 5	4 -259 5 2016 54 5	5 20 1 3 2
Totals: Capacity: Open Seats: AcKinley Elen Grade K 1	0 -340 nentary 2004 62 60	0 -324 / 2005 55 58	-283 2006 60 52	2007 6 ⁷ 60	 2008 2008 600 590 600 	-278 2009 59 58 58	2010 2010 3 5 ⁻² 5 5 5 5	 -280 201 5 5 6 7 7 8 6 	0 -285 1 201 59 55 57 55 57 55	-276 2 201: 7 5 6 5 7 5	 -270 2014 5 5 5 5 	 -264 4 5 5 5 5 5 5 5 	4 -259 5 2016 54 5 53 5	5 20 1 3 2 3
Totals: Capacity: Open Seats: AcKinley Elen Grade K 1 2	0 -340 nentary 2004 62 60 72	0 -324 2005 55 58 60	-283 2006 600 522 59	2007 6 ⁷ 60 59	 2008 2008 600 559 600 559 	-278 2009 59 59 59 59 59 60	2010 2010 3 5 5 5 5 5 5 5 5 5	 -280 201 5 6 7 6 7 7 8 9 9 9 9 	0 -285 1 201 59 55 57 55 58 55	-276 2 201: 7 5 6 5 7 5 7 5 7 5	 -270 2014 5 5 5 5 5 5 7 	 -264 4 5 5 5 5 6 5 	4 -259 5 2016 54 5 53 5 54 5	5 201 3 2 3 3 4
Totals: Capacity: Open Seats: AcKinley Elen Grade K 1 2 3	0 -340 enentary 2004 62 60 72 58	0 -324 2005 55 58 60 75	-283 2006 60 52 59 65	2007 60 50 60	 -289 2008 600 559 600 559 600 600	-278 2009 259 259 259 260 259 260 259	276 2010 <	 -280 201 201 5 6 5 6 6 7 7 2 2 2 4 4	285 1 201 59 55 57 55 58 55 59 55	 -276 201: 7 55 6 55 7 55 8 55 	 -270 2014 5 5 5 5 5 5 7 5 7 5 	 -264 4 2013 5 5 5 4 5 5 5 5 6 5 6 5 5 7 5 5 	 4 -259 5 2016 54 5 54 5 55 5 	 201 3 2 3 4 5
Totals: Capacity: Open Seats: AcKinley Elen Grade K 1 2 3 3 4 5	0 -340 enentary 2004 62 60 72 58 71 57	0 -324 2005 55 58 60 75 58 72	-283 2006 600 522 599 655 777 555	2007 2007 6 6 6 6 6 6 6 6 6 6	-289 2008 600 559 600 559 600 559 660 559 660 559 660 559 660 559 660 559 660 559 660 559 660 559 660 559 660 560 570 660 570 660 570 660 570 670 670 670 670 670 670 670 670 670 670 670 670 670 670 670 670	-278 2009 259 259 259 259 260 259 260	 276 2010 50 55 55 55 660 55 	 -280 201 8 9 6 7 6 7 7 8 8 9 9<!--</td--><td> 285 285 201 55 55 55 55 55 55 55 55 56 55 </td><td> -276 201: 7 55 6 55 7 55 8 55 8 55 8 55 </td><td> -270 2014 5 5 5 5 5 7 5 7 5 8 </td><td> -264 2011 5 5 5 5 5 6 5 7 5 7 7 </td><td>4 -259 5 2016 54 55 53 55 55 55 56 55</td><td> 201 3 2 3 4 5 6 </td>	 285 285 201 55 55 55 55 55 55 55 55 56 55 	 -276 201: 7 55 6 55 7 55 8 55 8 55 8 55 	 -270 2014 5 5 5 5 5 7 5 7 5 8 	 -264 2011 5 5 5 5 5 6 5 7 5 7 7 	4 -259 5 2016 54 55 53 55 55 55 56 55	 201 3 2 3 4 5 6
Totals: Capacity: Open Seats: AcKinley Elen Grade K 1 2 3 4	0 -340 2004 62 60 72 58 71	0 -324 2005 555 58 600 755 588 725 378	-28 2006 60 52 59 65 77 55 368	2007 67 60 69 69 69 69 69 69 69 69 69 69 69	-289 2008 600 559 600 559 600 559 669 669	-278 2009 259 559 559 660 559 669 669 669 669	 -276 2010 50 55 56 57 <	 -280 201 201 5 5 6 5 6 6 6 7 6 7 7 8 8 9 9 10 10	285 201 201 57 57 58 559 550 560 560	-276 2 201: 7 55 6 55 7 55 7 55 8 55 8 55 3 33	 -270 2014 5 5 5 5 5 5 7 5 7 5 8 5 9 33 	 -264 4 5 5 5 5 5 5 6 5 7 7 5 4 32 	4 -259 5 2016 54 55 53 55 55 55 56 55	 201 3 2 3 4 5 6 3 3
Totals: Capacity: Open Seats: AcKinley Elen Grade K 1 2 3 4 5 Subtotals: Pct Chg: SDC:	0 -340 2004 62 60 72 58 71 57 380 28	0 -324 2005 55 58 60 75 58 72 378 -0.5% 22	-28 2006 60 52 59 65 77 55 368 -2.6% 26	2007 67 60 50 60 80 80 10.6% 20	-289 2008 4 600 559 600 9 659 659 7 376 7 376 159	-278 2009 559 559 559 60 559 60 559 60 559 60 559 60 60 559 60 60 60 60 60 60 60 60 60 60 60 60 60	 -276 2010 500 500 510 510	 -280 201 5 5 6 3 5 5 6 3 5 6 6 6 6 6 7 2 2 3 5 6 6 7 2 2 3 5 5 6 6 7 6 7 7 8 7 8 7 9 9<!--</td--><td>20 -285 1 201 59 55 57 55 58 55 59 55 50 55 50 55 50 34 50 34 60 25</td><td>-276 2 2013 7 55 6 55 7 55 8 55 8 55 8 55 8 55 3 33 3 -1.29</td><td>-270 3 2014 6 5 5 55 6 55 7 55 8 55 9 33 -1.59 3</td><td>-264 2011 5 5 4 5 5 5 6 5 7 5 4 32</td><td>4 -259 5 2016 53 55 53 55 54 55 55 55 56 55 56 56 88 322 3 -1.5%</td><td>201 3 2 3 4 5 6 3 3 4 5 6 3 3 4 5 5 6 3</td>	20 -285 1 201 59 55 57 55 58 55 59 55 50 55 50 55 50 34 50 34 60 25	-276 2 2013 7 55 6 55 7 55 8 55 8 55 8 55 8 55 3 33 3 -1.29	-270 3 2014 6 5 5 55 6 55 7 55 8 55 9 33 -1.59 3	-264 2011 5 5 4 5 5 5 6 5 7 5 4 32	4 -259 5 2016 53 55 53 55 54 55 55 55 56 55 56 56 88 322 3 -1.5%	201 3 2 3 4 5 6 3 3 4 5 6 3 3 4 5 5 6 3
Totals: Capacity: Open Seats: AcKinley Elen Grade K 1 2 3 4 5 Subtotals: Pct Chg: SDC: Totals:	0 -340 2004 62 60 72 58 71 57 380 28 408	0 -324 2005 55 58 60 75 58 72 58 72 378 -0.5% 22 400	-28 2006 60 52 59 65 77 55 368 -2.6% 26 394	2007 6 6 6 6 6 6 6 6 6 6 6 6 6 6 6 6 6 6	-289 2008 600 559 600 559 660 559 650 559 650 7 376 5 7 391	-278 2009 559 559 559 600 600 559 600 600 559 600 600 559 600 600 559 600 600 600 600 559 600 600 600 600 600 600 600 600 600 60	-276 2010 9 50 3 55 9 56 9 56 9 56 9 56 9 56 9 56 9 56 9 56 9 55 9 56 9 56 9 56 9 352 9 361	 -280 201 201 5 5 6 6 6 6 7 6 7 8 9 9 1 3 9 1 2 2 2 3 5 5 4 4	20 -285 1 201 59 55 57 55 58 55 59 55 50 55 50 55 50 55 50 34 65 34	-276 2 2013 7 5 6 55 7 55 8 55 8 55 8 55 8 55 8 55 8 55 8	 -270 2014 5 5 5 5 5 5 7 5 8 5 9 33 4 -1.5% 3 33 	-264 2011 5 5 4 5 5 5 6 5 7 5 4 32 7 33 7 33	4 -259 5 2016 53 55 53 55 54 55 55 55 56 55 56 52 58 32 31 32	5 201 3 2 3 3 4 5 5 6 3 3 % -1.9 3 3 6 3
Totals: Capacity: Open Seats: AcKinley Elen Grade K 1 2 3 3 4 5 Subtotals: Pct Chg: SDC: Totals: Capacity:	0 -340 2004 62 60 72 58 71 57 380 28	0 -324 2005 55 58 60 75 58 72 378 -0.5% 22	-28 2006 60 52 59 65 77 55 368 -2.6% 26	2007 67 60 50 60 80 80 10.6% 20	2008 2008 600 559 600 559 669 7 7 391 7 391 0 0	-278 2009 559 559 660 559 660 559 669 659 669 659 669 669 669 669 669	-276 2010 9 50 3 55 9 56 9 56 9 56 9 56 9 56 9 56 9 56 9 56 9 56 9 56 9 56 9 56 9 36 9 36 9 60	 -280 201 201 5 5 6 6 6 6 6 6 7 8 9 9	20 -285 1 201 59 55 57 55 58 55 59 55 50 55 50 34 65 34 65 34	 -276 201: 7 5 6 55 7 55 8 55 8 55 8 55 3 33 6 34 0 	 -270 2014 5 55 56 57 57 58 57 58 56 57 57 58 56 57 58 59 58 58 58 59 58 <l< td=""><td>-264 2011 5 5 4 5 5 5 6 5 7 5 4 32 3 33 0 33</td><td>4 -259 5 2016 54 55 55 55 56 55 56 55 56 52 31 32 0 32</td><td> 201 3 2 3 4 5 6 3 3 6 3 6 3 0 </td></l<>	-264 2011 5 5 4 5 5 5 6 5 7 5 4 32 3 33 0 33	4 -259 5 2016 54 55 55 55 56 55 56 55 56 52 31 32 0 32	 201 3 2 3 4 5 6 3 3 6 3 6 3 0
Totals: Capacity: Open Seats: AcKinley Elen Grade K 1 2 3 3 4 5 Subtotals: Pct Chg: SDC: Totals: Capacity:	0 -340 2004 62 60 72 58 71 57 380 28 408 0	0 -324 2005 55 58 60 75 58 72 378 -0.5% 22 400 0	-28 2006 60 52 59 65 77 55 368 -2.6% 26 394 0	2007 6 6 6 6 6 6 6 6 6 6 6 6 6 6 6 6 6 6	2008 2008 600 559 600 559 669 7 7 391 7 391 0 0	-278 2009 559 559 660 559 660 559 669 659 669 659 669 669 669 669 669	-276 2010 9 56 3 55 9 56 9 56 9 56 9 56 9 56 9 56 9 56 9 56 9 57 9 60 9 57 9 60 9 57 9 352 9 36 9 36 9 36 9 36 9 36 9 36 9 36 9 36 9 36 9 36	 -280 201 5 5 6 6 6 6 6 6 7 8 9 9<!--</td--><td>20 -285 1 201 59 55 57 55 58 55 59 55 50 55 50 34 65 34 65 34</td><td> -276 201: 7 5 6 55 7 55 8 55 8 55 8 55 3 33 6 34 0 </td><td> -270 2014 5 55 56 57 57 58 57 58 56 57 57 58 56 57 58 59 58 58 58 59 58 <l< td=""><td>-264 2011 5 5 4 5 5 5 6 5 7 5 4 32 3 33 0 33</td><td>4 -259 5 2016 54 55 55 55 56 55 56 55 56 52 31 32 0 32</td><td> 201 3 2 3 4 5 6 3 3 6 3 6 3 0 </td></l<></td>	20 -285 1 201 59 55 57 55 58 55 59 55 50 55 50 34 65 34 65 34	 -276 201: 7 5 6 55 7 55 8 55 8 55 8 55 3 33 6 34 0 	 -270 2014 5 55 56 57 57 58 57 58 56 57 57 58 56 57 58 59 58 58 58 59 58 <l< td=""><td>-264 2011 5 5 4 5 5 5 6 5 7 5 4 32 3 33 0 33</td><td>4 -259 5 2016 54 55 55 55 56 55 56 55 56 52 31 32 0 32</td><td> 201 3 2 3 4 5 6 3 3 6 3 6 3 0 </td></l<>	-264 2011 5 5 4 5 5 5 6 5 7 5 4 32 3 33 0 33	4 -259 5 2016 54 55 55 55 56 55 56 55 56 52 31 32 0 32	 201 3 2 3 4 5 6 3 3 6 3 6 3 0
Totals: Capacity: Open Seats: AcKinley Elen Grade K 1 2 3 4 5 Subtotals: Pct Chg: SDC: Totals: Capacity: Open Seats:	0 -340 2004 62 60 72 58 71 57 380 28 408 0 -408	0 -324 2005 55 58 60 75 58 72 378 -0.5% 22 400 0 -400	-28 2006 60 52 59 65 77 55 368 -2.6% 26 394 0	2007 6 6 6 6 6 6 6 6 6 6 6 6 6 6 6 6 6 6	2008 2008 600 559 600 559 669 7 7 391 7 391 0 0	-278 2009 559 559 660 559 660 559 669 659 669 659 669 669 669 669 669	-276 2010 9 56 3 55 9 56 9 56 9 56 9 56 9 56 9 56 9 56 9 56 9 57 9 60 9 57 9 60 9 57 9 352 9 36 9 36 9 36 9 36 9 36 9 36 9 36 9 36 9 36 9 36	 -280 201 5 5 6 6 6 6 6 6 7 8 9 9<!--</td--><td>20 -285 1 201 59 55 57 55 58 55 59 55 50 55 50 34 65 34 65 34</td><td> -276 201: 7 5 6 55 7 55 8 55 8 55 8 55 3 33 6 34 0 </td><td> -270 2014 5 55 56 57 57 58 57 58 56 57 57 58 56 57 58 59 58 58 58 59 58 <l< td=""><td>-264 2011 5 5 4 5 5 5 6 5 7 5 4 32 3 33 0 33</td><td>4 -259 5 2016 54 55 55 55 56 55 56 55 56 52 31 32 0 32</td><td> 201 3 2 3 4 5 6 3 3 6 3 6 3 0 </td></l<></td>	20 -285 1 201 59 55 57 55 58 55 59 55 50 55 50 34 65 34 65 34	 -276 201: 7 5 6 55 7 55 8 55 8 55 8 55 3 33 6 34 0 	 -270 2014 5 55 56 57 57 58 57 58 56 57 57 58 56 57 58 59 58 58 58 59 58 <l< td=""><td>-264 2011 5 5 4 5 5 5 6 5 7 5 4 32 3 33 0 33</td><td>4 -259 5 2016 54 55 55 55 56 55 56 55 56 52 31 32 0 32</td><td> 201 3 2 3 4 5 6 3 3 6 3 6 3 0 </td></l<>	-264 2011 5 5 4 5 5 5 6 5 7 5 4 32 3 33 0 33	4 -259 5 2016 54 55 55 55 56 55 56 55 56 52 31 32 0 32	 201 3 2 3 4 5 6 3 3 6 3 6 3 0
Totals: Capacity: Open Seats: AcKinley Elen Grade K 1 2 3 4 5 Subtotals: Pct Chg: SDC: Totals: Capacity: Open Seats: Point Dume E	0 -340 2004 62 60 72 58 71 57 380 28 408 0 -408	0 -324 2005 55 58 60 75 58 72 378 -0.5% 22 400 0 -400	-28 2006 60 52 59 65 77 55 368 -2.6% 26 394 0 -394	2007 6° 6° 6° 6° 6° 8° 10.6% 20 427 (10.6%	2008 2008 600 559 600 559 669 7 7 391 7 391 0 0	-278 2009 559 559 660 559 660 559 660 559 660 559 660 559 660 559 660 559 660 559 660 559 660 559 660 759 660 759 760 760 760 760 760 760 760 760 760 760	 -276 2010 50 55 550 550	 -280 201 5 7 5 7 5 7 5 6 7 6 7 6 7 7 8 9 9<!--</td--><td>20 -285 1 201 59 55 57 55 58 55 59 55 50 34 6 34 6 34 6 34 6 34 6 34 6 34 6 34 7 56</td><td>-276 2 2013 7 5 6 55 7 55 8 55 8 55 8 55 8 55 3 33 3 33 6 34 0 -1.29 3 6 34 0 -1.29 3 6 34</td><td>-270 3 2014 6 5 5 55 6 55 7 55 8 55 9 33 2 33 0 2 2 -33</td><td>-264 2011 5 5 4 5 5 5 6 5 7 5 4 32 3 33 0 33</td><td>4 -259 5 2016 54 55 55 55 56 55 56 55 56 52 31 32 0 32</td><td>201 3 2 3 4 5 6 3 3 4 5 6 3 3 3 6 3 6 3 6 3 6 3 6 3 6 3 6 3 6 3 4</td>	20 -285 1 201 59 55 57 55 58 55 59 55 50 34 6 34 6 34 6 34 6 34 6 34 6 34 6 34 7 56	-276 2 2013 7 5 6 55 7 55 8 55 8 55 8 55 8 55 3 33 3 33 6 34 0 -1.29 3 6 34 0 -1.29 3 6 34	-270 3 2014 6 5 5 55 6 55 7 55 8 55 9 33 2 33 0 2 2 -33	-264 2011 5 5 4 5 5 5 6 5 7 5 4 32 3 33 0 33	4 -259 5 2016 54 55 55 55 56 55 56 55 56 52 31 32 0 32	201 3 2 3 4 5 6 3 3 4 5 6 3 3 3 6 3 6 3 6 3 6 3 6 3 6 3 6 3 6 3 4
Totals: Capacity: Dpen Seats: AcKinley Elen Grade K 1 2 3 4 5 Subtotals: Pct Chg: SDC: Totals: Capacity: Dpen Seats: oint Dume E	0 -340 2004 62 60 72 58 71 57 380 28 408 0 -408	0 -324 2005 55 58 60 75 58 72 378 -0.5% 22 400 0 -400	-28 2006 60 52 59 65 77 55 368 -2.6% 26 394 0 -394	2007 6° 6° 6° 6° 6° 8° 10.6% 20 427 (10.6%	5 -289 2008 600 5 59 600 59 600 59 600 59 600 59 600 59 610 59 620 59 630 59 640 59 7 391 7 -391	-278 2009 559 559 660 559 660 559 660 559 660 559 660 559 660 559 660 559 660 559 660 559 660 559 660 759 660 759 760 760 760 760 760 760 760 760 760 760	 -276 2010 50 55 550 550	 -280 201 5 7 5 7 5 7 5 6 7 6 7 6 7 7 8 9 9<!--</td--><td>20 -285 1 201 59 55 57 55 58 55 59 55 50 34 6 34 6 34 6 34 6 34 6 34 6 34 6 34 7 56</td><td>-276 2 2013 7 5 6 55 7 55 8 55 8 55 8 55 8 55 3 33 3 33 6 34 0 -1.29 3 6 34 0 -1.29 3 6 34</td><td>-270 3 2014 6 5 5 55 6 55 7 55 7 55 8 55 9 33 2 33 0 2 2 -33</td><td>-264 2011 5 5 4 5 5 5 6 5 7 5 4 32 7 33 7 33 7 -33 7 -33</td><td>4 -259 5 2016 54 5 53 5 54 5 55 5 56 5 56 5 31 32 31 -32</td><td>201 3 2 3 4 5 6 3 3 4 5 6 3 3 3 6 3 6 3 6 3 6 3 6 3 6 3 6 3 6 3 3 3 3 3 3 5 6 3 6 3 6 3 3 3 3 3 3 4 5 6 3 6 3 3 4</td>	20 -285 1 201 59 55 57 55 58 55 59 55 50 34 6 34 6 34 6 34 6 34 6 34 6 34 6 34 7 56	-276 2 2013 7 5 6 55 7 55 8 55 8 55 8 55 8 55 3 33 3 33 6 34 0 -1.29 3 6 34 0 -1.29 3 6 34	-270 3 2014 6 5 5 55 6 55 7 55 7 55 8 55 9 33 2 33 0 2 2 -33	-264 2011 5 5 4 5 5 5 6 5 7 5 4 32 7 33 7 33 7 -33 7 -33	4 -259 5 2016 54 5 53 5 54 5 55 5 56 5 56 5 31 32 31 -32	201 3 2 3 4 5 6 3 3 4 5 6 3 3 3 6 3 6 3 6 3 6 3 6 3 6 3 6 3 6 3 3 3 3 3 3 5 6 3 6 3 6 3 3 3 3 3 3 4 5 6 3 6 3 3 4
Totals: Capacity: Dpen Seats: AcKinley Elen Grade K 1 2 3 4 5 Subtotals: Pct Chg: SDC: Totals: Capacity: Dpen Seats: Oint Dume E Grade	0 -340 2004 62 60 72 58 71 57 380 28 408 0 -408 lement 2004	0 -324 2005 55 58 60 75 58 72 378 -0.5% 22 400 0 -400 23 400 0 -400	-28 2006 60 52 59 65 77 55 368 -2.6% 26 394 0 -394 2006	2007 6 6 6 6 6 6 6 6 6 6 6 6 6 6 6 6 6 6	 2008 2008 600 559 600 559 669 659 659	-278 2009 59 59 59 60 59 60 59 60 59 60 59 60 59 60 59 60 59 60 59 60 59 60 59 60 59 60 59 60 59 60 59 60 59 60 59 60 60 59 60 60 59 60 60 60 60 60 60 60 60 60 60	 -276 2010 50 55 56 57 <	 -280 201 201 5 5 6 6 6 6 7 6 8 9 6 9 6 9 1 -35 	20 -285 1 201 59 55 57 55 58 55 59 55 50 34 60 34 00 -34 2012	-276 2 2013 7 55 6 55 7 55 8 55 8 55 8 55 8 55 8 55 8 55 8	 -270 2014 5 5 5 5 5 5 5 7 5 7 5 8 5 9 33 4 -1.5 33 2 -33 	-264 4 2013 5 5 4 5 5 5 6 5 7 5 4 32 7 33 0 7 7 -33 2015	4 -259 5 2016 54 5 55 5 56 5 56 5 31 -32 2016 -32	5 20° 3 2 3 3 4 5 5 6 3 3 6 -1.0° 3 3 6 -3 0 -3 6 -3 2017 43
Totals: Capacity: Dpen Seats: IcKinley Elen Grade K 1 2 3 4 5 Subtotals: Pct Chg: SDC: Totals: Capacity: Dpen Seats: oint Dume E Grade K	0 -340 2004 62 60 72 58 71 57 380 28 408 0 -408 lement 2004 49 48	0 -324 2005 55 58 60 75 58 72 378 -0.5% 22 400 0 -400 ****************************	-28 2006 60 52 59 65 77 55 368 -2.6% 26 394 0 -394 2006 48 48	2007 6 6 6 6 6 6 6 6 6 6 6 6 6 6 6 6 6 6	5 -289 2008 600 5 59 6 59 9 600 9 69 <t< td=""><td>-278 2009 559 559 600 559 600 559 600 559 600 559 600 559 600 559 600 559 600 559 600 559 600 559 600 759 600 759 760 760 760 760 760 760 760 760 760 760</td><td>-27€ 2010 2 2 2 2 2 2 3 5 5 3 5 3 5 3 5 3 5 3 5 3 5 3 6 3 6 3 6 3 6 3 6 3 6 3 6 3 6 3 6 3 6 3 6 3 6 3 6 3 6 3 6 3 6 3 6 3 6 6 7 6 7 7 7 7 7 7 </td></t<> <td> -280 201 5 5 6 6 7 5 6 7 6 7 7 8 9 6 9 1 1 2 1 4 9 4 4 </td> <td>0 -285 1 201 59 5 57 5 58 5 59 5 50 34 0 -29 6 34 0 -34 2012 48 44</td> <td>-276 2 2013 7 5 6 5 7 5 8 5 8 5 8 5 8 5 8 5 8 5 8 5 8 5 8 5 8</td> <td> -270 2014 5 5 5 5 5 5 7 5 8 5 9 33 4 -1.59 33 2 33 0 -1.59 33 2 33 33 2 33 33 2 33 33 4 46 42 </td> <td> -264 -264 2011 5 5 6 5 6 6 7 6 7 7 7 33 7 34 45 41 </td> <td>4 -259 5 2016 54 5 53 5 54 5 55 5 56 5 56 5 57 3 31 32 31 -32</td> <td>5 20° 3 2 3 4 5 6 3 -1.0 3 -3 6 -3 0 -3 2017 43 30 -3</td>	-278 2009 559 559 600 559 600 559 600 559 600 559 600 559 600 559 600 559 600 559 600 559 600 559 600 759 600 759 760 760 760 760 760 760 760 760 760 760	-27€ 2010 2 2 2 2 2 2 3 5 5 3 5 3 5 3 5 3 5 3 5 3 5 3 6 3 6 3 6 3 6 3 6 3 6 3 6 3 6 3 6 3 6 3 6 3 6 3 6 3 6 3 6 3 6 3 6 3 6 6 7 6 7 7 7 7 7 7	 -280 201 5 5 6 6 7 5 6 7 6 7 7 8 9 6 9 1 1 2 1 4 9 4 4 	0 -285 1 201 59 5 57 5 58 5 59 5 50 34 0 -29 6 34 0 -34 2012 48 44	-276 2 2013 7 5 6 5 7 5 8	 -270 2014 5 5 5 5 5 5 7 5 8 5 9 33 4 -1.59 33 2 33 0 -1.59 33 2 33 33 2 33 33 2 33 33 4 46 42 	 -264 -264 2011 5 5 6 5 6 6 7 6 7 7 7 33 7 34 45 41 	4 -259 5 2016 54 5 53 5 54 5 55 5 56 5 56 5 57 3 31 32 31 -32	5 20° 3 2 3 4 5 6 3 -1.0 3 -3 6 -3 0 -3 2017 43 30 -3
Totals: Capacity: Open Seats: AcKinley Elen Grade K 1 2 3 4 5 Subtotals: Pct Chg: SDC: Totals: Capacity: Open Seats: Point Dume E Grade K 1 2	0 -340 2004 62 60 72 58 71 57 380 28 408 0 -408 lement 2004 49 48 49	0 -324 2005 55 58 60 75 58 72 378 -0.5% 22 400 0 -400 ****************************	-28 2006 60 52 59 65 77 55 368 -2.6% 26 394 0 -394 2006 48 48 48 48	2007 6° 6° 6° 6° 6° 6° 6° 8° 10.6% 20 427 (° 427 (°) 49 46 48	5 -289 2008 600 5 559 6 559 6 559 6 559 6 559 6 559 6 559 6 559 6 559 7 3716 7 -3911 7 -3911 7 -3911 2008 49 44 44	-278 2009 59 59 60 59 60 59 60 59 60 59 60 59 60 59 60 59 60 59 60 59 60 59 60 59 60 59 60 59 60 59 60 59 60 59 60 59 60 59 60 60 60 60 60 60 60 60 60 60	 -276 2010 2010 50 570 580 560 560	 -280 201 201 5 5 6 6 7 5 6 6 7 6 7 7 8 9 9	0 -285 1 201 59 55 57 55 58 55 59 55 50 34 56 34 6 34 0 -34 2012 48 44 43	 -276 2013 7 55 6 55 7 55 8 55 8 55 8 55 3 33 6 34 0 -34 2013 47 43 43 	 -270 2014 5 5 5 5 5 5 7 5 7 5 8 5 9 33 2 33 2 33 2 33 2 33 2 33 33 33 4 4 42 42 	 -264 4 5 5 4 5 5 6 5 7 5 6 7 7 33 7 34 45 41 41 	4 -259 5 2016 54 5 55 5 54 5 55 5 56 5 56 5 57 3 31 32 31 -32 2016 44 40 40	3 3 2 3 4 5 6 3 6 3 6 3 6 3 6 3 6 3 6 3 6 3 6 3 6 3 6 3 6 3 4 3 4 3 4 3 4
Totals: Capacity: Open Seats: AcKinley Elen Grade K 1 2 3 4 5 Subtotals: Pct Chg: SDC: Totals: Capacity: Open Seats: Coint Dume E Grade K 1 2 3	0 -340 2004 62 60 72 58 71 57 380 28 408 0 -408 1ement 2004 49 48 49 48	0 -324 2005 55 58 60 75 58 72 378 -0.5% 22 400 0 -400 0 -400 2005 47 48 49 50	-28 2006 60 52 59 65 77 55 368 -2.6% 26 394 0 -394 2006 48 48 48 48 47 50	2007 6 6 6 6 6 6 6 6 6 6 6 6 6 6 6 6 6 6	-289 2008 600 59 600 9 600 9 601 9 602 9 603 9 604 9 605 9 607 15 391 0 15 391 0 15 391 0 15 391 0 16 17 18 19 44 44 44	-278 2009 59 59 59 60 60 60 60 60 60 60 60 60 60	 -276 2010 503 550 550	 -280 201 201 5 5 6 6 6 7 8 9 6 9 6 9 6 9 6 9 9	0 -285 1 201 59 55 57 55 58 55 59 55 50 34 56 34 6 34 6 -34 48 44 43 40 40	 -276 2013 7 55 6 55 7 55 8 55 8 55 8 55 3 33 6 34 6 -34 	 -270 2014 5 5 5 5 5 5 5 7 5 7 5 8 5 9 33 -1.59 33 2 33 3 2 33 3 2 33 3 4 4 40 	-264 4 2011 5 5 4 5 5 5 6 5 7 5 4 32 7 -33 0 -33 7 -33 2011 45 45 41 39	4 -259 5 2016 54 5 53 5 54 5 55 5 56 5 57 3 31 -32 2016 -44 44 40 41 39	3 3 2 3 4 5 6 3 6 3 6 3 6 3 6 3 6 7 42 39 40 36 37 42 39 40 38
Totals: Capacity: Open Seats: AcKinley Elen Grade K 1 2 3 4 5 Subtotals: Pct Chg: SDC: Totals: Capacity: Open Seats: Capacity: Open Seats: Capacity: Capacity: Open Seats: Capacity: Open Seats: Capacity: Capac	0 -340 2004 62 60 72 58 71 57 380 28 408 0 -408 lement 2004 49 48 49 50 57	0 -324 2005 555 58 60 75 58 72 378 -0.5% 22 400 0 -400 2005 47 400 2005 47 48 49 50 45	-28 2006 60 52 59 65 77 55 368 -2.6% 26 394 0 -394 2006 48 48 48 48 47 50 49	2007 6 6 6 6 6 6 6 6 6 6 7 6 6 6 7 6 6 7 6 7	 -289 2008 600 559 660 559 669 679 679 679 679 679 679 679 679 670 770 780 791 700 710 710	-278 2009	 -276 2010 50 550 550	 -280 201 201 5 5 6 6 6 6 7 8 6 6 7 8 9 9 8 9 9	0 -285 1 201 59 55 57 55 58 55 59 55 50 55 50 34 6 34 6 34 6 34 6 34 7 55 7 34 8 44 43 40 40 40	 -276 2013 7 55 6 55 7 55 8 55 9 55 <li< td=""><td> -270 2014 5 5 5 5 5 5 7 5 8 5 9 33 -1.5 33 2 33 3 2 33 3 4 4</td><td>-264 1 2011 5 5 4 5 5 5 6 5 7 5 4 32 7 33 7 33 7 -33 0 -33 7 -33 0 -33 7 -33 0 -33 2 15 45 41 41 39 40</td><td>4 -259 54 2016 54 5 55 5 56 5 56 5 57 31 31 32 031 -32</td><td>5 20° 3 2 3 4 5 6 3 -1.° 3 -3 6 -3 6 -3 6 -3 6 -3 7 43 3 3 4 3 6 -3 7 43 3 3 40 3 38 38</td></li<>	 -270 2014 5 5 5 5 5 5 7 5 8 5 9 33 -1.5 33 2 33 3 2 33 3 4 4	-264 1 2011 5 5 4 5 5 5 6 5 7 5 4 32 7 33 7 33 7 -33 0 -33 7 -33 0 -33 7 -33 0 -33 2 15 45 41 41 39 40	4 -259 54 2016 54 5 55 5 56 5 56 5 57 31 31 32 031 -32	5 20° 3 2 3 4 5 6 3 -1.° 3 -3 6 -3 6 -3 6 -3 6 -3 7 43 3 3 4 3 6 -3 7 43 3 3 40 3 38 38
Totals: Capacity: Open Seats: AcKinley Elen Grade K 1 2 3 4 5 Subtotals: Pct Chg: SDC: Totals: Capacity: Open Seats: Capacity: Open Seats: Capacity: Den Seats: Capacity: Den Seats: Capacity: Capacity: Den Seats: Capacity: Den Seats: Capacity: Cap	0 -340 2004 62 60 72 58 71 57 380 28 408 0 -408 lement 2004 49 48 49 50 57 57	0 -324 2005 55 58 60 75 58 72 378 -0.5% 22 400 0 -400 2005 47 48 49 50 45 56	-28 2006 60 52 59 65 77 55 368 -2.6% 26 394 0 -394 2006 48 48 48 48 47 50 49 43	2007 6 6 6 6 6 6 6 6 6 6 6 6 6 6 6 6 6 6	-289 2008 600 59 600 59 600 59 600 59 69 69 7 391 0 -391 0 -391 2008 49 44 44 44 44 45	-278 2009 559 559 560 560 560 560 560 560 560 560	 -276 2010 50 55 56 57 56 57 <	 -280 201 201 5 5 5 6 6 7 5 6 6 7 6 7 7 8 7 7 8 7 8 7 7 8 7 7 8 7 8 7 7 8 8 9 9	0 -285 1 201 59 5 57 5 58 5 59 5 50 5 50 34 6 34 0 -29 6 34 0 -34	 -276 2013 7 5 6 55 7 55 8 55 9 55 	 -270 2014 5 5 5 5 5 5 7 5 8 5 9 33 4 5 33 2 33 33 33 33 33 33 33 33 34 45 46 42 42 40 40 39 	-264 4 2014 5 5 4 5 5 5 6 5 7 7 8 -1.8° 7 33 7 33 7 33 7 -33 7 -33 7 -33 2015 45 41 39 40 39	4 -259 5 2016 54 5 55 5 56 5 56 5 56 5 57 31 31 32 0 -32	5 20° 3 2 3 4 5 6 3 -1.0 3 -1.0 3 -3 6 -3 0 -3 6 -3 2017 43 30 -3 41 -3 2017 43 30 -3 42 -3 32 -3 34 -3 43 -3 35 -3
Totals: Capacity: Open Seats: AcKinley Elen Grade K 1 2 3 3 4 5 Subtotals: Pct Chg: SDC: Totals: Capacity: Open Seats: Point Dume E Grade K 1 2 3 Capacity: Open Seats: Subtotals: Subtotals: Capacity: Open Seats:	0 -340 2004 62 60 72 58 71 57 380 28 408 0 -408 lement 2004 49 48 49 50 57	0 -324 2005 55 58 60 75 58 72 378 -0.5% 22 400 0 -400 2400 -400 2400 -400 -400	-28 2006 60 52 59 65 77 55 368 -2.6% 26 394 0 -394 2006 48 48 48 48 47 50 49 43 285	3 -299 2007 6° 6° 6° 6° 6° 6° 8° 10.6% 20 407 10.6% 20 407 10.6% 20 407 10.6% 20 407 10.6% 20 5° 6° 8° 10.6% 20 20 20 20 20 20 20 20 20 20	-289 2008 600 559 660 559 669 670 70 70 70 70 70 70 70 71 72 73 74 75 75 76 77 78 79 70 <t< td=""><td>-278 2009</td><td> -276 2010 50 55 56 57 56 57 57 56 57 57 56 56 57 56 <</td><td> -280 201 201 5 5 6 6 7 5 6 6 7 8 9 6 9 6 9 6 9 6 9 6 9 1 2 2 2 2 2 2 2 2 4 4</td><td>0 -285 1 201 59 5 57 5 58 5 59 5 50 5 50 34 6 34 6 34 6 34 6 34 7 48 44 43 40 39 254 254</td><td> -276 2013 7 5 6 55 7 55 8 55 9 55 8 47 43 40 40 39 252 </td><td> -270 2014 5 5 5 5 5 5 7 5 8 5 9 33 2 33 33 2 33 33 2 33 33 34 45 42 42 42 42 40 39 249 </td><td>-264 4 2011 5 5 4 5 5 5 6 5 7 5 4 32 7 5 4 32 7 33 0 -1.8° 3 -1.8° 3 -1.8° 7 33 0 -33 2 -1.18° 4 40 39 40 39 245</td><td>4 -259 5 2016 54 5 55 5 56 5 56 5 56 5 57 3 64 -5 56 5 56 5 57 -1.59 31 32 0 -32</td><td>5 20° 3 2 3 4 5 6 3 -1.0 6 3 6 -3 6 -3 6 -3 6 -3 7 42 30 -4 6 -3 7 42 39 40 38 38 38 38 236 236</td></t<>	-278 2009	 -276 2010 50 55 56 57 56 57 57 56 57 57 56 56 57 56 <	 -280 201 201 5 5 6 6 7 5 6 6 7 8 9 6 9 6 9 6 9 6 9 6 9 1 2 2 2 2 2 2 2 2 4 4	0 -285 1 201 59 5 57 5 58 5 59 5 50 5 50 34 6 34 6 34 6 34 6 34 7 48 44 43 40 39 254 254	 -276 2013 7 5 6 55 7 55 8 55 9 55 8 47 43 40 40 39 252 	 -270 2014 5 5 5 5 5 5 7 5 8 5 9 33 2 33 33 2 33 33 2 33 33 34 45 42 42 42 42 40 39 249 	-264 4 2011 5 5 4 5 5 5 6 5 7 5 4 32 7 5 4 32 7 33 0 -1.8° 3 -1.8° 3 -1.8° 7 33 0 -33 2 -1.18° 4 40 39 40 39 245	4 -259 5 2016 54 5 55 5 56 5 56 5 56 5 57 3 64 -5 56 5 56 5 57 -1.59 31 32 0 -32	5 20° 3 2 3 4 5 6 3 -1.0 6 3 6 -3 6 -3 6 -3 6 -3 7 42 30 -4 6 -3 7 42 39 40 38 38 38 38 236 236
Totals: Capacity: Open Seats: AcKinley Elen Grade K 1 2 3 3 4 5 Subtotals: Pct Chg: SDC: Totals: Capacity: Open Seats: Point Dume E Grade K 1 2 3 4 5 Subtotals: Subtotals: Capacity: Open Seats: Capacity: Open Seats: Subtotals: Subtotals: Subtotals: Subtotals: Capacity: Capacity: Copen Seats: Capacity: Copen Seats: Capacity: Capacity: Copen Seats: Capacity	0 -340 2004 62 60 72 58 71 57 380 28 408 0 -408 lement 2004 49 48 49 50 57 59 312	0 -324 2005 555 58 600 755 58 72 378 -0.5% 22 400 0 -400 0 -400 2005 407 400 2005 47 48 49 50 45 56 295 5.4%	-28 2006 60 52 59 65 77 55 368 -2.6% 26 394 0 -394 8 48 48 48 48 48 48 47 50 49 43 285 -3.4%	2007 6 6 6 6 6 6 6 6 6 6 6 6 6 6 7 6 6 7 6 7	-289 2008 600 559 660 559 660 570 670 70 70 70 70 70 70 71 72 73 74 75 75 76 77 78 79 70 <	-278 2009	-276 2010 2 2 2 3 5 3 5 4 35: 5 5 6 6 7 6 7 </td <td> -280 201 201 5 5 6 6 7 5 6 6 7 6 7 7 8 9 9</td> <td>0 -285 1 201 59 55 57 55 58 55 59 55 50 34 56 34 66 34 65 34 66 34 66 34 7 48 44 43 40 39 254 -1.6%</td> <td> -276 2013 7 5 6 55 7 55 8 55 9 55 9 252 -0.8% </td> <td> -270 2014 5 5 5 5 5 5 7 5 8 5 9 33 2 33 33 2 33 33 2 33 33 34 45 42 40 39 249 -1.2% </td> <td>-264 4 2011 5 5 4 5 5 5 6 5 7 5 4 32 7 33 0 -1.8° 3 7 7 33 0 -1.8° 7 33 0 -3.3 2011 45 411 39 400 39 245 -1.6%</td> <td>4 -259 5 2016 54 5 55 5 56 5 56 5 56 5 57 3 61 32 61 32 61 -1.59 31 32 031 -32</td> <td>5 20° 3 2 3 3 4 5 5 6 3 3 6 3 3 6 3 6 3 6 3 6 3 6 6 -3 6 -3 6 -3 6 -3 7 43 39 40 38 38 236 -2.5%</td>	 -280 201 201 5 5 6 6 7 5 6 6 7 6 7 7 8 9 9	0 -285 1 201 59 55 57 55 58 55 59 55 50 34 56 34 66 34 65 34 66 34 66 34 7 48 44 43 40 39 254 -1.6%	 -276 2013 7 5 6 55 7 55 8 55 9 55 9 252 -0.8% 	 -270 2014 5 5 5 5 5 5 7 5 8 5 9 33 2 33 33 2 33 33 2 33 33 34 45 42 40 39 249 -1.2% 	-264 4 2011 5 5 4 5 5 5 6 5 7 5 4 32 7 33 0 -1.8° 3 7 7 33 0 -1.8° 7 33 0 -3.3 2011 45 411 39 400 39 245 -1.6%	4 -259 5 2016 54 5 55 5 56 5 56 5 56 5 57 3 61 32 61 32 61 -1.59 31 32 031 -32	5 20° 3 2 3 3 4 5 5 6 3 3 6 3 3 6 3 6 3 6 3 6 3 6 6 -3 6 -3 6 -3 6 -3 7 43 39 40 38 38 236 -2.5%
Totals: Capacity: Open Seats: AcKinley Elen Grade K 1 2 3 3 4 5 Subtotals: Pct Chg: SDC: Totals: Capacity: Open Seats: Point Dume E Grade K 1 2 3 4 5 Subtotals: Subtotals: Capacity: Open Seats: Capacity: Open Seats: Subtotals: Subtotals: Subtotals: Subtotals:	0 -340 2004 62 60 72 58 71 57 380 28 408 0 -408 lement 2004 49 48 49 50 57 57	0 -324 2005 55 58 60 75 58 72 378 -0.5% 22 400 0 -400 2400 -400 2400 -400 -400	-28 2006 60 52 59 65 77 55 368 -2.6% 26 394 0 -394 2006 48 48 48 48 47 50 49 43 285	3 -299 2007 6° 6° 6° 6° 6° 6° 8° 10.6% 20 407 10.6% 20 407 10.6% 20 407 10.6% 20 407 10.6% 20 5° 6° 8° 10.6% 20 20 20 20 20 20 20 20 20 20	-289 2008 600 559 660 559 669 670 70 70 70 70 70 70 70 71 72 73 74 75 75 76 77 78 79 70 <t< td=""><td>-278 2009</td><td> -276 2010 50 55 56 57 56 57 57 56 57 57 57 57 56 57 56 57 57 56 57 56 57 57 57 56 57 <</td><td> -280 201 201 5 5 6 6 7 5 6 6 7 8 9 6 9 6 9 6 9 6 9 6 9 1 2 2 2 2 2 2 2 2 4 4</td><td>0 -285 1 201 59 5 57 5 58 5 59 5 50 5 50 34 6 34 6 34 6 34 6 34 7 48 44 43 40 39 254 254</td><td> -276 2013 7 5 6 55 7 55 8 55 9 55 8 40 40 40 39 252 </td><td> -270 2014 5 5 5 5 5 5 7 5 8 5 9 33 2 33 33 2 33 33 2 33 33 34 45 42 42 42 42 40 39 249 </td><td>-264 4 2011 5 5 4 5 5 5 6 5 7 5 4 32 7 5 4 32 7 33 0 -1.8° 3 -1.8° 3 -1.8° 7 33 0 -33 2011 45 41 39 40 39 245</td><td>4 -259 5 2016 54 5 55 5 56 5 56 5 56 5 57 3 64 -5 56 5 56 5 57 -1.59 31 32 0 -32</td><td>201 3 3 4 5 6 3 3 6 3 6 3 6 3 6 3 6 3 7 4 3 8 6 3 7 4 3 9 4 0 6 4 3 8 3 9 4 0 6 3 8 3 9 4 1.9 3 8 3 9 4 4 5 5 5 6 5 7 8 7 8 7 8 7 8 7 8 7 8 7 8 7 8 7 8 7</td></t<>	-278 2009	 -276 2010 50 55 56 57 56 57 57 56 57 57 57 57 56 57 56 57 57 56 57 56 57 57 57 56 57 <	 -280 201 201 5 5 6 6 7 5 6 6 7 8 9 6 9 6 9 6 9 6 9 6 9 1 2 2 2 2 2 2 2 2 4 4	0 -285 1 201 59 5 57 5 58 5 59 5 50 5 50 34 6 34 6 34 6 34 6 34 7 48 44 43 40 39 254 254	 -276 2013 7 5 6 55 7 55 8 55 9 55 8 40 40 40 39 252 	 -270 2014 5 5 5 5 5 5 7 5 8 5 9 33 2 33 33 2 33 33 2 33 33 34 45 42 42 42 42 40 39 249 	-264 4 2011 5 5 4 5 5 5 6 5 7 5 4 32 7 5 4 32 7 33 0 -1.8° 3 -1.8° 3 -1.8° 7 33 0 -33 2011 45 41 39 40 39 245	4 -259 5 2016 54 5 55 5 56 5 56 5 56 5 57 3 64 -5 56 5 56 5 57 -1.59 31 32 0 -32	201 3 3 4 5 6 3 3 6 3 6 3 6 3 6 3 6 3 7 4 3 8 6 3 7 4 3 9 4 0 6 4 3 8 3 9 4 0 6 3 8 3 9 4 1.9 3 8 3 9 4 4 5 5 5 6 5 7 8 7 8 7 8 7 8 7 8 7 8 7 8 7 8 7 8 7
Totals: Capacity: Open Seats: McKinley Elen Grade K 1 2 3 4 5 Subtotals: Pct Chg: SDC: Totals: Capacity: Open Seats: Point Dume E Grade K 1 2 3 4 5 Subtotals: Capacity: Open Seats: Point Dume E Grade Subtotals: Subtotals: Subtotals: Capacity: Open Seats:	0 -340 2004 62 60 72 58 71 57 380 28 40 0 -408 28 40 0 -408 28 40 0 -408 28 57 59 50 57 59 312 0	0 -324 2005 55 58 60 75 58 72 378 -0.5% 22 400 0 -400 0 -400 0 -400 205 56 47 48 49 50 45 56 56 295 5-5.4%	-28 2006 60 52 59 65 77 55 368 -2.6% 26 394 0 -394 2006 48 48 48 48 48 48 48 47 50 49 43 285 -3.4% 0	3 -299 2007 6° 6° 6° 6° 8° 407 10.6% 20 427 (° 42 (° 42 (° 42 (° 42) (°	-289 2008 600 559 600 559 600 7 600 7	-278 2009 2009 2009 2009 2009 2009 2009 2009 2009 2009 49 2009 49 40 40 40 40 40 40 40 40 40 40	i -276 i 2010 i 50 i 50 i 50 i 50 i 50 i 350 i 360 i 360 i 43 41 43 43 46 266 0% 0 0	 -280 201 201 5 5 6 6 6 6 6 6 6 6 7 8 8 9 9	0 -285 1 201 59 55 50 55 50 55 50 55 50 34 50 34 6 34 6 34 6 -34 201 2 48 44 43 40 39 254 -1.6% 0	 -276 2013 7 55 6 55 7 55 8 55 8 55 3 33 6 34 6 34 6 34 6 34 6 34 6 34 7 43 43 40 40 39 252 -0.8% 0 	-270 3 2014 6 5 5 5 6 55 7 55 7 55 8 50 9 33 2 33 2 33 2 -33 2 -33 2 -33 2 -33 2 -33 2 -33 2 -33 2 -33 2 -33 2 -33 2 -33 2 -33 2 -33 3 -33 2 -33 2 -33 2 -33 3 -33 40 -39 249 -1.2% 0	-264 4 2011 5 5 4 5 5 5 6 5 7 5 4 32 7 -33 0 -33 7 -33 7 -33 0 -33 2 -1.6% 0 -1.6%	4 -259 5 2016 54 5 55 5 54 5 55 5 56 5 56 5 57 3 31 32 31 -32	5 20° 3 2 3 3 4 5 5 6 3 3 6 3 3 3 6 3 6 -3 6 -3 6 -3 6 -3 6 -3 6 -3 7 43 3 3 40 3 38 38 236 -2.5% 0 -2.5%

Grade	2004	2005	2006	2007	2008	2009	2010	2011	2012	2013	2014	201	5 20	16	2017
K	120	118	119	116	111	108	105	104	102	2 100) 9	3 9	6	94	92
1	108	119	111	124	116	111	107	105	104	102	2 10	9	8	96	94
2	127	114	116	110	120	112	108	104	102	2 10	9	9 9	7	95	93
3	139	125	113	122	112	123	115	110	106	104	10	3 10	1	99	97
4	128	141	125	109	120	110	120	113	108	10	5 10	2 10	1	99	97
5	134	120	146	127	110	121	111	122	114	109	9 10	5 10	3	102	100
Subtotals:	756	737	730	708	689	685	666	658	636	62	60	3 59	6 !	585	573
Pct Chg:		-2.5%		-3%			-2.8%	-1.2%			5 -2.19				-2.1%
SDC: Totals:	25 781	21 758	25 755	25 733	25 714	26 711	26 692	26 684	26 662				5 1	24 509	24 597
Capacity:	0	0		0	0	0	0,2	0	002				0	0	0
Open Seats:	-781	-758	-755	-733	-714	-711	-692	-684	-662	-646	-63	3 -62	1 -0	609	-597
/ebster Elem	nentary	,													
Grade	2004	2005	2006	2007	2008	2009	2010	2011	2012	2013	2014	2015	201	6 2	017
К	67	73	64	71	70	70	70	69	68	67	65	64		63	61
1	84	59	66	53	63	62	61	61	61	60	59	57		56	55
2	58	80	59	65	53	62	61	61	61	61	59	58		57	56
3	78	53	83	59	63	51	60	60	59	59	59	58		56	55
4	68	75	54	82	59	63	51	60	59	59	59	58		57	56
5	69	63	78	49	81	58	62	50	59	59	58	58		58	57
Subtotals:	424	403	404	379	389	366	365	361	367	365	359	353		47	340
Pct Chg:	727								1.7% ·			-1.7%			-2%
SDC:	0	0	0	0 379	0	0	0	0	0	0	0 359	0 353		0 47	0
Totals:	424	403	404		389	366	365	361	367	365	359	353			340
Capacity:	0	0	0	0	0	0	0	0	0	0	0	C)	0	0
Capacity: Open Seats:	0 -424	0 -403	0 -404	0 -379	0 -389	0 -366	0 -365	0 -361	0 -367	0 -365	0 -359	0 -353			0 -340
Open Seats:	-424	-403													
Dpen Seats: /ill Rogers E	-424 lement	-403		-379							-359	-353	-34		
Dpen Seats: /ill Rogers E	-424 lement 2004	-403 ary	-404	-379	-389	-366	-365	-361	-367	-365 2013	-359 2014	-353	-34	47 -	-340
Dpen Seats: /ill Rogers E Grade	-424 lement 2004	-403 ary 2005	-404 2006	-379 2007	-389 2008	-366 2009	-365 2010 69	-361 2011	-367 2012	-365 2013	-359 2014	-353 201 4	-34 5 20	47)16	2017
Dpen Seats: /ill Rogers E Grade K	-424 lement 2004 78 119	-403 ary 2005 91	-404 2006 78	-379 2007 77	-389 2008 73	-366 2009 70	-365 2010 69	-361 2011 68	-367 2012 67	-365 2013 6! 60	-359 2014 5 6 5 6	-353 201 4 0 4 0	5 20 63	47 - 0 16 61	-340 2017 60
Open Seats: /ill Rogers E Grade K 1	-424 lement 2004 78 119	-403 ary 2005 91 81	-404 2006 78 91 77	-379 2007 77 82	-389 2008 73 76	-366 2009 70 72	-365 2010 69 69 71	-361 2011 68 68	-367 2012 67 67	-365 2013 68 60 60	-359 2014 5 6 6 6 5 6	-353 201 4 (5 (-34 5 20 63 63	47 - 016 61 62	2017 60 61
Dpen Seats: /ill Rogers E Grade K 1 2	-424 lement 2004 78 119 93	-403 ary 2005 91 81 101	-404 2006 78 91 77 96	-379 2007 77 82 90	-389 2008 73 76 81	-366 2009 70 72 75	-365 2010 69 69 71	-361 2011 68 68 69	-367 2012 67 67	-365 2013 6 6 6 6 6 6 6 6 6 6 6 6 6 6 6 6 6 6 6	-359 2014 5 6 5 6 6 6 7 6	-353 201 4 () 5 () 6 ()	5 20 63 63 64	47 016 61 62 62	2017 60 61 61 62
Open Seats: Vill Rogers E Grade K 1 2 3	-424 lement 2004 78 119 93 93	-403 ary 2005 91 81 101 95	-404 2006 78 91 777 96 92	-379 2007 77 82 90 79	-389 2008 73 76 81 89	-366 2009 70 72 75 80	-365 2010 69 69 71 75 80	-361 2011 68 68 69 71	-367 2012 67 67 67	-365 2013 66 66 3 66 3 66	-359 2014 5 60 5 60 5 60 7 60 7 60 9 6	-353 201 4 0 5 0 6 0 7 0	5 20 6 3 6 4 6 4	 47 47 61 62 62 63 	-340 2017 60 61 61 62 63
Open Seats: Vill Rogers E Grade K 1 2 3 4 5	-424 lement 78 119 93 93 124 101	-403 ary 2005 91 81 101 95 95 95 117	-404 2006 78 91 77 96 92 92	-379 2007 77 82 90 79 95 90	-389 2008 73 76 81 89 79 92	-366 2009 70 72 75 80 89 77	-365 2010 69 69 71 75 80 80	-361 2011 688 689 711 755 777	-367 2012 67 67 67 67 68 71 72	-365 2013 265 266 266 366 366 266	-359 2014 5 66 5 66 7 66 9 66 9 66	-353 201 4 0 5 0 6 0 7 0 6 0	5 20 6 7 7 7 7 7 7 7 7 7 7	 47 516 61 62 62 63 65 64 	2017 60 61 61 62 63 63
Open Seats: Vill Rogers E Grade K 1 2 3 4	-424 lement 2004 78 119 93 93 93 124	-403 ary 2005 91 81 101 95 95	-404 2006 78 91 77 96 92 94 528	-379 2007 77 82 90 79 95 90 513	-389 2008 73 76 81 89 79	-366 2009 70 72 75 80 89 77 463	-365 2010 69 69 71 75 80	-361 2011 688 689 711 755 777 428	-367 2012 67 67 67 67 67 68 71 72 412	-365 2013 265 266 266 266 266 2402	-359 2014 5 66 5 66 5 66 7 66 9 66 9 66 2 392	-353 201 4 (4) 5 (4) 5 (4) 7 (4) 6 (4) 2 (38)	 -34 5 63 64 64 65 855 	 47 5 61 62 62 63 65 64 377 	2017 60 61 61 62 63 63 370
Dpen Seats: Vill Rogers E Grade K 1 2 3 3 4 5 Subtotals: Pct Chg: SDC:	-424 lement 2004 78 119 93 93 93 124 101 608 28	-403 ary 2005 91 81 101 95 95 117 580 -4.6% 23	-404 2006 78 91 77 96 92 94 528 -9% 23	-379 2007 77 82 90 79 95 90 513 -2.8% 16	-389 2008 73 76 81 89 79 92 490 -4.5% 13	-366 2009 70 72 75 80 89 77 463 -5.5% 10	-365 2010 69 69 71 75 80 80 86 450 -2.8%	-361 2011 68 68 69 71 75 77 428 -4.9% 5	-367 2012 67 67 67 67 68 71 72 -3.7%	-365 2013 66 66 66 66 66 66 66 66 66 6	-359 2014 5 66 5 66 7 66 7 66 7 66 9 7 9 7 9 7 9 7 9 7 9 7 9 7 9 7	-353 201 4 0 5 0 6 0 7 0 6 0 2 38 -1.8	5 200 53 200 53 5 54 5 54 5 54 5 55 5 55 5 56 5 57 57 5 57 57 57 57 5 57 5	 47 47 61 62 62 63 65 64 377 .1% 3 	-340 2017 60 61 61 62 63 63 63 370 -1.9% 3
Vill Rogers E Grade K 1 2 3 4 5 Subtotals: Pct Chg: SDC: Totals:	-424 lement 2004 78 119 93 93 124 101 608 28 636	-403 ary 2005 91 81 101 95 95 117 580 -4.6% 23 603	-404 2006 78 91 777 96 92 94 528 -9% 23 551	-379 2007 77 82 90 79 95 90 513 -2.8% 16 529	-389 2008 73 76 81 89 79 92 490 -4.5% 13 503	-366 2009 70 72 75 80 89 77 463 -5.5% 10 473	-365 2010 69 69 71 75 80 86 450 -2.8% 8 458	-361 2011 68 68 69 71 75 77 428 -4.9% 5 433	-367 2012 67 67 67 67 68 71 72 -3.7% 3 415	-365 2013 66 66 66 66 66 66 66 66 66 6	-359 2014 5 66 5 66 5 66 7 66 7 66 9 7 9 7 9 7 9 7 9 7 9 7 9 7 9 7	-353 201 4 0 5 0 6 0 7 0 8 0 7 0 8 0 7 0 8 0 7 0 8 0 1 0 8 0 1	 -34 5 20 63 63 64 64 64 65 35 38 	47 61 62 62 63 65 64 377 .1% 3380	-340 2017 60 61 61 62 63 63 63 63 70 -1.9% 373
Vill Rogers E Grade K 1 2 3 4 5 Subtotals: Pct Chg: SDC: Totals: Capacity:	-424 lement 2004 78 119 93 93 93 124 101 608 28	-403 ary 2005 91 81 101 95 95 117 580 -4.6% 23	-404 2006 78 91 777 96 92 94 528 -9% 23 551 0	-379 2007 77 82 90 79 95 90 513 -2.8% 16	-389 2008 73 76 81 89 79 92 490 -4.5% 13	-366 2009 70 72 75 80 89 77 463 -5.5% 10	-365 2010 69 69 71 75 80 80 86 450 -2.8%	-361 2011 68 68 69 71 75 77 428 -4.9% 5	-367 2012 67 67 67 68 71 72 -3.7% 3415 0	-365 2013 2013 206 206 206 206 206 206 206 206	-359 2014 5 66 5 66 5 66 7 66 9 70 9 70	-353 201 4 0 5 0 5 0 5 0 5 0 6 0 7 0 6 0 7 0 6 0 7 0 6 0 7 0 6 0 7 0 6 0 7 0 8 0 7 0 8 0 7 0 8 0 7 0 8 0 7 0 8 0 8 0 9 0 1	5 20 63 63 65 64 66 65 65 85 7 88 0	 47 47 61 62 62 63 65 64 377 .1% 3 	-340 2017 60 61 61 62 63 63 63 370 -1.9% 3
Dpen Seats: Vill Rogers E Grade K 1 2 3 4 5 Subtotals: Pct Chg: SDC: Totals: Capacity: Dpen Seats:	-424 lement 2004 78 119 93 93 124 101 608 28 636 0 -636	-403 ary 2005 91 81 101 95 95 117 580 -4.6% 23 603 0	-404 2006 78 91 777 96 92 94 528 -9% 23 551 0	-379 2007 77 82 90 79 95 90 513 -2.8% 16 529 0	-389 2008 73 76 81 89 79 92 92 -4.5% 13 503 0	-366 2009 70 72 75 80 89 77 463 -5.5% 10 473 0	-365 2010 69 69 71 75 80 86 450 -2.8% 8 458 0	-361 2011 68 68 69 71 75 77 75 77 428 -4.9% 5 433 0	-367 2012 67 67 67 68 71 72 -3.7% 3415 0	-365 2013 2013 206 206 206 206 206 206 206 206	-359 2014 5 66 5 66 5 66 6 66 7 66 9 7 9 66 9 7 9 7 9 7 9 7 9 7 9 7 9 7 9 7	-353 201 4 0 5 0 5 0 5 0 5 0 6 0 7 0 6 0 7 0 6 0 7 0 6 0 7 0 6 0 7 0 6 0 7 0 8 0 7 0 8 0 7 0 8 0 7 0 8 0 7 0 8 0 8 0 9 0 1	5 20 63 63 65 64 66 65 65 85 7 88 0	47 61 62 62 63 65 64 377 .1% 380 0	-340 2017 60 61 61 62 63 63 63 63 70 -1.9% 3373 0
Appen Seats: /III Rogers E Grade K 1 2 3 4 5 Subtotals: Pct Chg: SDC: Totals: Capacity: Dpen Seats: Dhn Adams P	-424 lement 2004 78 119 93 93 124 101 608 28 636 0 -636	-403 ary 2005 91 81 101 95 95 117 580 -4.6% 23 603 0 0 -603	-404 2006 78 91 777 96 92 94 528 -9% 23 551 0	-379 2007 77 82 90 79 95 90 513 -2.8% 16 529 0	-389 2008 73 76 81 89 79 92 490 -4.5% 13 503 0 -503	-366 2009 70 72 75 80 89 77 463 -5.5% 10 473 0 -473	-365 2010 69 69 71 75 80 86 450 -2.8% 8 458 0 -458	-361 2011 68 68 69 71 75 77 75 77 428 -4.9% 5 433 0	-367 2012 67 67 67 67 67 67 67 67 72 -3.7% 3412 -3.7% 2412 -3.7% 2415 00 -415	-365 2013 66 66 66 86 66 86 66 86 86 86 86 86 86	-359 2014 5 66 5 66 7 66 7 66 9 7 9 7 9 7 9 7 9 7 9 7 9 7 9 7	-353 4 00 4 00 5 00 6 00 7 00 6 00 2 38 6 -1.8 3 5 38 5 38 5 -38	 -34 -34 53 53 53 54 54 55 55 55 55 56 57 58 58 58 59 49 40 41 42 42 43 44 <li< td=""><td>47 61 62 62 63 65 64 377 .1% 380 0</td><td>-340 2017 60 61 61 62 63 63 63 370 -1.9% 373 0 -373</td></li<>	47 61 62 62 63 65 64 377 .1% 380 0	-340 2017 60 61 61 62 63 63 63 370 -1.9% 373 0 -373
Appen Seats: /III Rogers E Grade K 1 2 3 4 5 Subtotals: Pct Chg: SDC: Totals: Capacity: Dpen Seats: Dhn Adams P	-424 lement 2004 78 119 93 93 124 101 608 28 636 0 -636 Viddle 2004	-403 ary 2005 91 81 101 95 95 117 580 -4.6% 23 603 0 -603 0 -603	-404 2006 78 91 77 96 92 94 528 -9% 23 551 0 -551 8 2006	-379 2∪∪7 82 90 79 95 90 -513 -2.8% 16 529 0 -529 200	-389 2∪∪8 73 76 81 89 79 92 490 -4.5% 13 503 0 -503 7 200	-366 2009 70 72 75 80 89 77 463 -5.5% 10 473 0 -473 8 200	-365 2010 69 71 75 80 86 450 -2.8% 8 458 0 -458 9 201	-361 2∪11 68 68 69 71 75 77 428 -4.9% 5 433 0 -433 0 201	-367 2012 67 67 67 67 68 71 72 412 -3.7% 3 415 0 -415 1 201	-365 2013 2015 2013 2013 2013 2013 2015	-359 2014 5 6 5 6 6 6 6 6 7 6 7 6 9 6 9 6 9 6 9 6 9 6 9 6 9 6 9	-353 4 00 4 00 5 00 6 00 7 00 6 00 2 38 6 -1.8 3 5 38 5 38 5 -38	 -34 -34 53 53 53 54 54 55 55 55 55 56 57 58 58 58 59 49 40 41 42 42 43 44 <li< td=""><td>47 61 62 62 63 65 64 377 .1% 380 0 380 0 380</td><td>-340 2017 60 61 62 63 63 63 370 -1.9% 3373 0 -373 6 201</td></li<>	47 61 62 62 63 65 64 377 .1% 380 0 380 0 380	-340 2017 60 61 62 63 63 63 370 -1.9% 3373 0 -373 6 201
Arrow Seats: All Rogers E Grade K 1 2 3 4 5 Subtotals: Pct Chg: SDC: Totals: Capacity: Dpen Seats: Capacity: Dpen Seats: Chn Adams M Grade	-424 lement 2004 78 119 93 93 124 101 608 28 636 0 -636 Widdle 2004 362	-403 ary 2005 91 81 101 95 95 117 580 -4.6% 23 603 0 -603 8 2005 333	-404 2006 78 91 777 96 92 94 528 -9% 23 551 0 -551 8 2006 3 32	-379 2UU 77 82 90 79 95 90 -513 -2.8% 16 529 0 -529 0 -529 0 53 30 53 30 53 16 529 0 53 53 16 529 0 53 16 53 16 53 16 53 16 53 16 53 16 53 16 53 16 53 16 53 16 53 16 53 16 53 16 16 16 16 16 16 16 16 16 16	-389 2008 73 76 81 89 79 92 4.5% 13 503 0 -503 7 200 9 3 3 0 -503 7 200 9 3 1 1 1 1 1 1 1 1 1 1 1 1 1	-366 2009 70 72 75 80 89 77 463 -5.5% 10 473 0 -473 8 200 24 31	-365 2010 69 69 71 75 80 86 -2.8% 8458 0 -458 9 201 9 20 1 9 20 20 20 20 20 20 20 20 20 20	-361 2011 68 68 69 71 75 77 428 -4.9% 5 433 0 -433 0 -433 0 201	-367 2012 67 67 67 68 71 72 -3.7% 3 415 (-415 1 201 2 2 2	-365 2013 206 206 206 206 206 207 207 307 207 307 207 307 307 307 307 307 307 307 3	-359 2014 5 66 5 66 5 66 7 66 9 66 9 66 9 66 399 0 1399 130 130 130 130 130 130 130 130	-353 201 4 0 4 0 5 0 6 0 7 0 7 0 8 0 7 0 8 0 7 0 8 0 7 0 8 0 7 0 8 0 8 0 8 0 8 0 8 0 8 0 8 0 8	-34 5 5 5 5 5 5 5 5 5 5 5 5 5 5 5 5 5 5 5	447 61 62 63 64 377 .1% 380 0 380 0 380 2010	-340 2017 60 61 61 62 63 63 370 -1.9% 3373 0 -373 6 201 88 23
Arrow Seats: All Rogers E Grade K 1 2 3 4 5 Subtotals: Pct Chg: SDC: Totals: Capacity: Dpen Seats: Capacity: Dpen Seats: Adams I Grade 6	-424 lement 2004 78 119 93 93 124 101 608 28 636 0 -636 Viddle 2004 362 407	-403 ary 2005 91 81 101 95 95 117 580 -4.6% 23 603 0 -603 2005 333 375	-404 2006 78 91 77 96 92 94 528 -9% 23 551 0 -551 8 2006 322 31	-379 2UU 77 82 90 79 95 90 513 -2.8% 16 529 0 -529 200 5 30 7 32	-389 2008 73 76 81 89 79 92 490 -4.5% 13 503 0 -503 7 200 9 30 24 30 24 30 20 20 20 20 20 20 20 20 20 2	-366 2∪∪9 70 72 75 80 89 77 463 -5.5% 10 473 0 7 7 7 7 7 7 7 7 7 7 7 7 7	-365 2∪10 69 69 71 75 80 86 450 -2.8% 8458 0 -458 9 201 09 20 9 20 30 30 30 30 30 30 30 30 30 3	-361 2011 68 68 69 71 75 77 428 -4.9% 5 433 0 -433 0 -433 0 20 0 20 20 20 20 20 20 20	-367 2012 67 67 67 67 67 67 67 67 67 67	-365 2013 66 66 66 26 73 73 22 88 82 20 73 26 73 73 26 73 73 73 73 73 73 73 73 73 73	-359 2014 5 66 5 66 7 66 7 66 9 66 9 66 9 66 9 -2.59 3 39 5 -2.59 3 39 5 -39 13 20 61 2 64 2 65 -39 14 20 15	-353 4 201 4 4 4 5 4 6 4 7 4 6 4 7 4 6 4 7 4 6 4 7 4 6 4 7	 -34 -34	447 61 62 62 63 65 64 377 .1% 380 0 380 0 380 2010 23 24	-340 2∪17 60 61 61 62 63 63 370 -1.9% 373 0 -373 6 201 88 23 10 23
Open Seats: Vill Rogers E Grade K 1 2 3 4 5 Subtotals: Pct Chg: SDC: Totals: Capacity: Open Seats: ohn Adams P Grade 6 7 8	-424 lement 2004 78 119 93 93 124 101 608 28 636 0 -636 Viddle 2004 362 407 355	-403 ary 2005 91 81 101 95 95 117 580 -4.6% 23 603 0 -4.6% 23 603 0 0 -603 2005 333 375 413	-404 2006 78 91 77 96 92 94 528 -9% 23 551 0 -551 2006 32 31 3 355	-379 2UU7 77 82 90 79 95 90 513 -2.8% 16 529 0 -529 8 200 5 3(7 32 32 32 32 32 32 32 32 32 32	-389 2008 73 76 81 89 79 92 490 -4.5% 13 503 0 -503 7 200 3(24 3(3(24) 3(3(20) 3(3(20) 3() 3() 3() 3() 3() 3() 3() 3(-366 2009 70 72 75 80 89 77 463 -5.5% 10 473 0 -473 8 200 24 33 24 24 34 24 34 24 34 24 34 34 34 34 34 34 34 34 34 3	-365 2010 69 69 71 75 80 -2.8% 8458 0 -2.8% 8 458 0 -458 9 201 0 2 2 3 2 2 3 2 2 3 2 2 3 2 2 2 2 3 2 2 2 2 2 2 2 2 2 2 2 2 2	-361 2011 68 68 69 71 75 77 428 -4.9% 5 433 0 -433 0 -433 0 20 20 20 3 20 20 20 20 20 20 20 20 20 20	-367 2012 67 67 67 67 67 72 412 -3.7% 3 415 0 -415 72 201 201 201 201 201 201 201 20	-365 2013 66 66 66 26 66 26 405 26 405 66 26 405 66 73 20 66 73 20 73 20 73 20 73 20 73 20 73 20 73 20 73 20 75 75 75 75 75 75 75 75 75 75	-359 2014 5 66 5 66 7 66 7 66 7 66 7 -2.59 3 -2.5	-353 4 201 4 4 4 5 4 6 4 7 6 6 7 7 6 6 7 7 6 6 7 7 6 6 7 7 7 7 7	 -34 -34	447 61 62 62 63 65 64 377 .1% 380 0 380 0 380 2010 23 24 24 24	-340 2∪17 60 61 61 62 63 63 370 -1.9% 3373 0 -373 6 201 8 20 20 20 20 20 20 20 20 20 20
Dpen Seats: Vill Rogers E Grade K 1 2 3 4 5 Subtotals: Pct Chg: SDC: Totals: Capacity: Dpen Seats: Dohn Adams N Grade 6 7	-424 lement 2004 78 119 93 93 124 101 608 28 636 0 -636 Viddle 2004 362 407	-403 ary 2005 91 81 101 95 95 117 580 -4.6% 23 603 0 -4.6% 23 603 0 0 -603 2005 333 375 413	-404 2006 78 91 77 96 92 94 528 -9% 23 551 0 -551 8 2006 32 331 355 99	-379 2UU 77 82 90 79 95 90 513 -2.8% 16 529 0 -529 0 5 30 7 32 0 32 9 5 32 9 16 16 529 0 13 16 529 0 16 529 0 16 529 0 16 529 0 13 16 529 0 16 53 16 529 0 13 16 529 0 13 16 529 13 16 529 13 16 529 13 16 529 13 16 529 16 529 13 16 529 13 16 529 13 16 529 13 16 529 16 53 16 53 17 16 53 16 16 16 16 16 16 16 16 16 16	-389 2008 73 76 81 89 79 92 490 -4.5% 13 503 0 -503 7 200 9 3 2 2 3 5 9 2 5 9 2 3 3 3 3 3 3 3 3 3 3 3 3 3	-366 2009 70 72 75 80 89 77 463 -5.5% 10 473 0 -473 8 200 24 33 24 24 25 200 24 33 24 24 24 24 24 24 24 24 24 24	-365 2010 69 69 71 75 80 -2.8% 8458 0 -2.8% 9 201 9 9 201 9 9 9 9 9 9 9 9 9 9 9 9 9	-361 2011 68 68 69 71 75 77 428 -4.9% 5 433 0 -433 0 -433 0 20 20 20 20 20 20 20 20 20	-367 2012 67 67 67 67 67 72 -3.7% 3 412 -3.7% 1 201 2 -3.7% 3 415 0 2 5 8 8	-365 2013 660 660 660 660 70 600 700 700	-359 2014 5 66 5 66 7 66 7 66 7 66 7 66 7 66 7 -2.59 3 39 5 -39 13 20 61 2 65 -39 13 20 13 20	-353 4 201 4 4 4 5 4 6 4 7 4 6 4 7 4 6 4 7 4 6 4 7 4 6 4 7 4 6 4 7	-3/ 5 20 53 -3/ 54 - 55 - 54 - 55 - 55 - 56 - 57 - 38 - 38 - 58 - 58 - 58 - 58 - 58 - 59 - 50 - 50 - 50 - 50 - 50 - 50 - 50 - 50 - 50 - 50 - 50 - 50 - 50 - 50 - 50 - 50 - 50 - 50	447 61 62 62 63 65 64 377 .1% 380 0 380 0 380 2010 23 24 24 72	-340 2∪17 60 61 61 62 63 63 370 -1.9% 3373 0 -373 6 201 8 20 20 20 20 20 20 20 20 20 20
Dpen Seats: Vill Rogers E Grade K 1 2 3 4 5 Subtotals: Pct Chg: SDC: Totals: Capacity: Dpen Seats: Ohn Adams M Grade 6 7 8 Subtotals: Pct Chg: SDC: Totals: Capacity: Dpen Seats: Capacity: Dpen Seats: Capacity: Dpen Seats: Capacity: Dpen Seats: Capacity: Dpen Seats: Capacity: Dpen Seats: Capacity: Dpen Seats: Capacity: Dpen Seats: Capacity: Dpen Seats: Capacity: Dpen Seats: Capacity: Capacity: Dpen Seats: Capacity: Dpen Seats: Capacity: Dpen Seats: Capacity: Dpen Seats: Capacity: C	-424 lement 2004 78 119 93 93 124 101 608 28 636 0 -636 Viddle 2004 362 407 355 1124 28	-403 ary 2005 91 81 101 95 95 117 580 -4.6% 23 603 0 -603 8 2005 333 375 413 1121 -0.3% 27	-404 2006 78 91 777 96 92 94 528 -9% 23 551 0 -551 2006 322 331 355 999 -11.5° 55	-379 2UU 77 82 90 79 95 90 -513 -2.8% 16 529 0 -529 0 -529 200 5 3(7 3(3(2 95 -3,7 0 3(2 95 -3,7 -5,2	-389 2∪∪8 73 76 81 89 79 92 490 -4.5% 13 503 0 -503 7 200 9 30 24 30 25 92 31 35 30 0 -503 7 200 24 30 25 20 20 20 20 20 20 20 20 20 20	-366 2∪∪9 70 72 75 80 89 77 463 -5.5% 10 473 0 474 1 473 0 474 1 477 1 1 477 1 1 1 1 1 1 1 1 1 1 1 1 1	-365 2∪10 69 69 71 75 80 86 -2.8% 8458 0 -2.8% 8 458 0 -458 9 201 09 20 9 20 7 8 30 09 20 7 1 1 1 1 1 1 1 1 1 1 1 1 1	-361 2011 68 68 69 71 75 77 428 -4.9% 5 433 0 -433 0 -433 0 20 20 20 20 20 20 20 20 20	-367 2012 67 67 67 67 67 67 67 67 72 -3.7% 3415 (0) -415 02 22 55 8 20 55 8 6 -4.6	-365 2013 660 660 660 660 760 760 730 730 730 730 730 730 730 73	-359 2014 5 66 5 66 5 66 7 66 9 66	-353 4 201 4 4 4 4 5 4 6 4 6 4 7 7 6 7 6 7 7 6 6 7 7 7 7 8 7 8 7 8 7 8 7 8 7 8 7 8 7 8 7	 -34 -34 -34 -34 -34 -34 -34 -44 -44	47 61 62 62 63 65 64 377 .1% 380 0 380 0 380 2010 23 24 24 24 24 24 24 24 24 24 24	-340 2∪17 60 61 61 62 63 63 370 -1.9% 3373 0 -373 6 201 8 201 23 70 24 25 20 23 70 20 20 20 20 20 20 20 20 20 2
Dpen Seats: Vill Rogers E Grade K 1 2 3 4 5 Subtotals: Pct Chg: SDC: Totals: Capacity: Dpen Seats: ohn Adams P Grade 6 7 8 Subtotals: Pct Chg: SDC: Totals: Capacity: Dpen Seats: 0 0 0 1 1 1 1 1 1 1 1 1 1 1 1 1	-424 lement 2004 78 119 93 93 124 101 608 28 636 0 -636 Widdle 2004 362 407 355 1124 28 1152	-403 ary 2005 91 81 101 95 95 117 580 -4.6% 23 603 0 -603 8 2005 333 375 413 1121 -0.3% 27 1148	-404 2006 78 91 777 96 92 94 528 -9% 23 551 0 -551 2006 322 313 355 999 -11.5° 5 104	-379 2UU 77 82 90 79 95 90 -513 -2.8% 16 529 0 -529 -529	-389 2008 73 76 81 89 79 92 -4.5% 13 503 0 -503 7 200 24 30 25 92 30 24 30 25 92 400 -4.5% 13 503 0 -503 7 200 20 20 20 20 20 20 20 20 2	-366 2009 70 72 75 80 89 77 463 -5.5% 10 473 0 -473 8 200 04 30 24 30 30 24 30 30 24 30 30 24 30 30 24 30 30 30 30 30 30 30 30 30 30	-365 2U10 69 69 71 75 80 86 -2.8% 8 458 0 -2.8% 8 458 0 -458 9 201 09 20 20 20 20 20 20 20 20 20 20	-361 2011 68 68 69 71 75 77 428 -4.9% 5 433 0 -433 0 -433 0 20 20 20 30 20 20 30 20 20 30 4 30 20 20 20 30 20 20 20 20 20 20 20 20 20 2	-367 2012 67 67 67 67 67 67 67 72 -3.7% 3415 0 -415 0 22 55 8 8 6 -4.6 8 8 9 8 8 9 8 8 8 9 8 8 1 1 1 1 1 1 1 1 1 1 1 1 1	-365 2013 660 660 660 660 760 760 730 730 730 730 730 730 730 73	-359 2014 5 66 5 66 5 66 7 66 9 66 1 2 5 39 6 -39 1 3 5 20 1 3 5 20 1 3 5 20 1 3 5 20 1 3 5 20 1 4 1 20 1 20	-353 201 4 4 4 4 4 4 4 4 4 4 4 4 4	 -34 -34 -34 -34 -34 -34 -44 -44	47 61 62 62 63 65 64 377 .1% 380 0 380 0 380 2010 23 24 24 24 24 72 -3.1%	-340 2017 60 61 61 62 63 63 370 -1.9% 3373 0 -373 6 201 8 23 10 23 15 23 20 23 70 23 23 70 23 23 20 23 23 20 23 20 20 20 20 20 20 20 20 20 20
Dpen Seats: Vill Rogers E Grade K 1 2 3 4 5 Subtotals: Pct Chg: SDC: Totals: Capacity: Dpen Seats: Dhn Adams N Grade 6 7 8 Subtotals: Pct Chg: SDC: Totals: Capacity: Dpen Seats: Capacity: Dpen Seats: Capacity: Capacity: Capacity: Dpen Seats: Capacity:	-424 lement 2004 78 119 93 93 124 101 608 28 636 0 -636 Widdle 2004 362 407 355 1124 28 1152 0	-403 ary 2005 91 81 101 95 95 117 580 -4.6% 23 603 0 -603 8 2005 333 375 413 1121 -0.3% 27 1148 0	-404 2006 78 91 77 96 92 94 528 -9% 23 551 0 -551 2006 32 31 355 31 355 104 99 99 11.55 51 51 99 90 105 105 105 105 105 105 105 10	-379 2UU 77 82 90 79 95 90 -513 -2.8% 16 529 0 -529 0 -529 200 5 3(7 3(3(2 95 -3,7 0 3(2 95 -3,7 -5,2	-389 2008 73 76 81 89 79 92 490 -4.5% 13 503 0 -503 7 200 9 30 24 30 25 92 9 30 24 30 20 20 20 20 20 20 20 20 20 2	-366 2009 70 72 75 80 89 77 463 -5.5% 10 473 0 -473 8 200 04 30 24 30 30 24 30 30 24 30 30 24 30 30 30 30 30 30 30 30 30 30	-365 2010 69 69 71 75 80 86 450 -2.8% 8 458 0 -458 9 201 0 20 20 20 20 20 20 20 20 20	-361 2011 68 68 69 71 75 77 428 -4.9% 5 433 0 -433 -433 -433 0 -433 -433 -435 -433 0 -433 -435	-367 2012 67 67 67 67 67 67 67 67 67 67	-365 2013 66 66 66 26 66 26 402 67 73 20 64 20 64 20 64 20 64 20 64 20 64 20 66 66 66 66 66 66 66 66 66 6	-359 2014 5 66 5 66 6 66 7 66 9 7 9 7 9 7 9 7 9 7 9 7 9 7 9 7	-353 4 201 4 4 4 5 4 6 4 6 4 7 6 6 7 7 6 6 7 7 6 6 7 7 6 6 7 7 7 7 7	 -34 -34 -34 -34 -34 -34 -34 -44 -44	47 61 62 62 63 65 64 377 .1% 380 0 380 0 380 2010 23 24 24 24 24 24 24 24 24 24 24	-340 2017 60 61 61 62 63 63 370 -1.9% 3373 0 -373 6 201 8 23 70 6 201 8 23 70 6 23 70 6 23 70 6 23 70 6 23 70 6 23 70 6 23 70 6 23 70 6 7 7 7 7 7 7 7 7 7 7 7 7 7

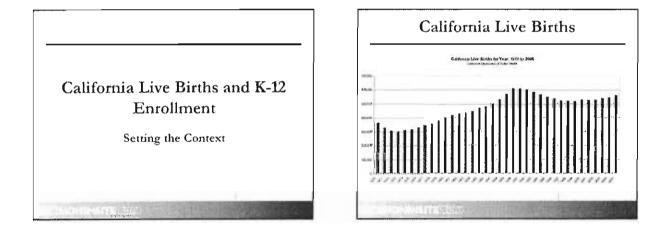
Grade	2004	2005	2006	2007	2008	2009	2010	2011	2012	2013	2014	2015	2016	2017
6	396	369	364	374	4 373	345	5 361	354	348	333	320	310	304	301
7	396	407	375	374	4 372	370	338	356	350	348	329	316	306	300
8	447	392	392	373	3 366	363	3 361	331	348	342	340	322	309	300
Subtotals:	1239	1168	1131	1121	1111	1078	3 1060	1041	1046	1023	989	948	919	901
Pct Chg:		-5.7%	-3.2%						0.5%	-2.2%				-2%
SDC: Totals:	44 1283		57 1188						77 1123	76 1099	74 1063	72 1020	71 990	70 971
Capacity:	0		0				0 0		0	0	0	0	0	0
Open Seats:	-1283	-1215	-1188	-1176	5 -1171	-1141	1 -1127	-1112	-1123	-1099	-1063	-1020	-990	-971
Malibu 6-8														
Grade	2004	2005	2006	200	7 2008	3 20	09 201	0 201	1 201	2 20	13 201	4 201	5 2016	2017
6	181	177	15	8 14	2 1	30 1	60 1:	22 12	25 1	15 1	28 12	25 12	2 12	1 12
7	226	177	17	1 15	5 1	39 1	27 1	57 11	9 1	23 1	12 12	26 12	2 120	0 11
8	204	213	15	9 16	9 1	47 1	32 12	20 14	18 1	13 1	15 10	07 11	9 11	5 11
Subtotals:	611	567	48					- 0 79 39				58 36		
Pct Chg:	011	-7.2%	-13.99		% -10.7									
SDC:	0	0	2						5			14 1		
Totals:	611 0	567 0	50	9 48 0	3 4 0	31 4 0	35 4 ⁻ 0	14 40 0)7 3 0	364 3 0	69 37 0	72 37 0	7 37 [.] 0 (
Capacity: Open Seats:	-611	-567	-50				0 35 -4			0 364 -3				
Santa Monica			2006	2007	2008	2000	2010	2011	2012	2012	2014	2015	2016	2017
Grade		2005	2006											
K	20	20	19	20	19	19	19	19	18	18	18	17	17	17
1	19	20	19	20	19	19	18	18	18	18	17	17	17	16
2	19	19	20	20	19	19	18	18	18	17	17	17	16	16
3	21	20	20	20	20	20	19	19	19	18	18	18	17	17
4	20	21	24	23	20	21	20	20	19	19	19	18	18	18
5	24	23	26	23	23	20	21	20	20	19	19	19	19	18
6	24	20	23	24	23	23	20	20	19	20	19	19	18	18
7	24	23	22	18	24	22	23	20	20	19	19	19	19	18
8	20	24	23	23	18	23	22	22	19	20	19	19	18	18
Subtotals:	191	190	196	191	185	186	180	176	170	168	165	163	159	156
Pct Chg:		-0.5%	3.2%	-2.6%	-3.1%	0.5%	-3.2%	-2.2%	-3.4%	-1.2%	-1.8%	-1.2%	-2.5% -	1.9%
SDC: Totals:	0 191	0 190	0 196	0 191	0 185	0 186	0 180	0 176	0 170	0 168	0 165	0 163	0 159	0 156
Capacity:	0	0	0	0	0	0	0	0	0	0	0	0	0	0
Open Seats:	-191	-190	-196	-191	-185	-186	-180	-176	-170	-168	-165	-163	-159	-156
Malibu High														
Grade	2004	2005	2006	2007	2008	2009	2010	2011	2012	2013	2014	2015	2016	2017
9	213	194	213	162	165	148	133	123	150	113	117	108	120	116
		204	194	213	161	163	146	132	121	148	112	116	107	119
10	166	204	174				157		127					103
10 11				183	205	155	1.07		/					111
11	158	164	204			155 201			130	125	115	141	106	
11 12	158 178	164 160	204 168	204	179	201	152	155			115		106	110
11	158	164 160 722	204 168 779	204 762	179 710	201 667		155 551	537	503	487	473	445	449 0.9%
11 12 Subtotals: Pct Chg: SDC:	158 178 715 0	164 160 722 1% 5	204 168 779 7.9% 25	204 762 -2.2% 30	179 710 -6.8% 22	201 667 -6.1% 15	152 588 -11.8% 6	155 551 -6.3% 0	537 -2.5% 0	503 -6.3% 0	487 -3.2% 0	473 -2.9% 0	445 -5.9% 0	0.9% 0
11 12 Subtotals: Pct Chg: SDC: Totals:	158 178 715 0 715	164 160 722 1% 5 727	204 168 779 7.9% 25 804	204 762 -2.2% 30 792	179 710 -6.8% 22 732	201 667 -6.1% 15 682	152 588 -11.8% 6 594	155 551 -6.3% 0 551	537 -2.5% 0 537	503 -6.3% 0 503	487 -3.2% 0 487	473 -2.9% 0 473	445 -5.9% 0 445	0.9% 0 449
11 12 Subtotals: Pct Chg: SDC: Totals: Capacity:	158 178 715 0 715 0	164 160 722 1% 5 727 0	204 168 779 7.9% 25 804 0	204 762 -2.2% 30 792 0	179 710 -6.8% 22 732 0	201 667 -6.1% 15 682 0	152 588 -11.8% 6 594 0	155 551 -6.3% 0 551 0	537 -2.5% 0 537 0	503 -6.3% 0 503 0	487 -3.2% 0 487 0	473 -2.9% 0 473 0	445 -5.9% 0 445 0	0.9% 0 449 0
11 12 Subtotals: Pct Chg: SDC: Totals: Capacity:	158 178 715 0 715	164 160 722 1% 5 727	204 168 779 7.9% 25 804	204 762 -2.2% 30 792	179 710 -6.8% 22 732	201 667 -6.1% 15 682	152 588 -11.8% 6 594	155 551 -6.3% 0 551 0	537 -2.5% 0 537	503 -6.3% 0 503 0	487 -3.2% 0 487 0	473 -2.9% 0 473 0	445 -5.9% 0 445 0	0.9% 0 449
11 Subtotals: Pct Chg: SDC: Totals: Capacity: Open Seats: Dlympic High	158 178 715 0 715 0 - 715 (Conti	164 160 722 1% 5 727 0 -727 nuation	204 168 779 7.9% 25 804 0 -804	204 762 -2.2% 30 792 0 - 792	179 710 -6.8% 22 732 0 -732	201 667 -6.1% 15 682 0 -682	152 588 -11.8% 6 594 0 -594	155 551 -6.3% 0 551 0 -551	537 -2.5% 0 537 0 -537	503 -6.3% 0 503 0 -503	487 -3.2% 0 487 0 -487	473 -2.9% 0 473 0 -473	445 -5.9% 0 445 0 -445	0.9% 0 449 0 -449
11 Subtotals: Pct Chg: SDC: Totals: Capacity: Open Seats: Olympic High Grade	158 178 715 0 715 0 -715 (Conti 2004	164 160 722 1% 5 727 0 -727 nuation 2005	204 168 779 7.9% 25 804 0 -804	204 762 -2.2% 30 792 0 -792 200	179 710 -6.8% 22 732 0 -732 7 2008	201 667 -6.1% 15 682 0 -682	152 588 -11.8% 6 594 0 -594 9 2010	155 551 -6.3% 0 551 0 -551 2011	537 -2.5% 0 537 0 -537	503 -6.3% 0 503 0 -503	487 -3.2% 0 487 0 -487 2014	473 -2.9% 0 473 0 -473 2015	445 -5.9% 0 445 0	0.9% 0 449 0 -449
11 Subtotals: Pct Chg: SDC: Totals: Capacity: Open Seats: Dlympic High	158 178 715 0 715 0 - 715 (Conti	164 160 722 1% 5 727 0 -727 nuation	204 168 779 7.9% 25 804 0 -804	204 762 -2.2% 30 792 0 -792 200	179 710 -6.8% 22 732 0 -732 7 2008	201 667 -6.1% 15 682 0 -682	152 588 -11.8% 6 594 0 -594	155 551 -6.3% 0 551 0 -551 2011	537 -2.5% 0 537 0 -537	503 -6.3% 0 503 0 -503 2013	487 -3.2% 0 487 0 -487 2014	473 -2.9% 0 473 0 -473 2015	445 -5.9% 0 445 0 -445 2016	0.9% 0 449 0 -449

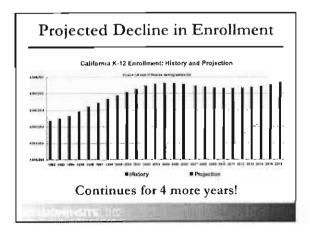
11	28	30	37	29	33	3 3	1 30	29	27	27	27	25	26	25	
12	87	97	58	8 69	5	7 6	1 56	5 54	52	50	49	50	46	47	
Subtotals:	122	137	101		90				85	83	81	80			
Pct Chg:			-26.3%			6 2.19		5 -3.3%			-2.4%				
SDC:	0	0	(-	(-	0 0		0	0	0	0	-	-	
Totals:	122	137	101		90		8 92			83	81	80			
Capacity: Open Seats:	0 -122	0 -137	0 -101		-9(0 (8 -92			0 -83	0 -81	0 -80			
open seats.	-122	-137	-101	-105	- 70	<u> </u>	0 -72	-07	-03	-03	-01	-00	-11	-77	
Santa Monica	0														
Grade				2007	2008			2011			2014	2015	2016		
9	892	839	763	741	700	68	3 663	654	639	610	624	601	575	553	
10	852	854	802	759	723	68	2 668	648	637	625	596	610	586	563	
11	781	815	779	760	703	66	8 630	618	600	590	579	553	564	543	
12	846	746	710	729	700	64	9 615	580	569	54 9	541	531	505	515	
Subtotals:	3371	3254	3054	2989	2826				2445	2374	2340	2295	2230	2174	
Pct Chg:	0	-3.5%		-2.1%	-5.5%						-1.4%	-1.9%		-2.5%	
SDC: Totals:	0 3371	0 3254	94 3148	114 3103	113 2939	11 279			107 2552	105 2479	104 2444	103 2398	100 2330	99 2273	
	3371	3254 0	3140	3103	2939		3 2000 0 0		2552	2479	2444	2398	2330	2273	
Canacity					0		0 0		0	0	0	0	0	0	
	-	-3254	-3148	-3103	-2939	-279	3 -2686	-	-2552	-2479	-2444	-2398	-2330	-2273	
Open Seats: Totals Grade	-3371 2004	-3254 2005	2006	5 200	07 20	008	2009	-2609 2010	2011	2012	2013	2014	2015	2016	
Open Seats: Fotals Grade K	-3371 2004 800	-3254 2005 9 81	200 9 7	5 200 78	7 90)08 761	2009 740	2010 728	2011 720	2012 706	2013 692	2014 2 679	2015 9 665	2016 5 652	201
Open Seats: Fotals Grade K 1	-3371 2004 809 858	-3254 2005 9 81 3 77	2000 9 7 7 7	5 200 78 -	77 20 790 772)08 761 768	2009 740 739	2010 728 717	2011 720 706	2012 706 699	2013 692 686	2014 2 679 6 671	2015 9 665 657	2016 5 652 7 644	6
Open Seats: Totals Grade K 1 2	-3371 2004 809 858 807	-3254 2005 9 81 3 77 7 83	2000 9 77 7 77 5 77	5 200 78 - 95 - 60 -	790 20 790 7 7772 7 7977 7)08 761 768 753	2009 740 739 750	 -2609 2010 728 717 723 	2011 720 706 702	2012 706 699 692	2013 692 686 683	2014 2 679 6 671 8 669	2015 6655 657	 2016 652 6644 644 	6: 6: 6:
Open Seats: Fotals Grade K 1 2 3	-3371 2004 809 858 809 859	-3254 2005 2 81 3 777 7 83 2 80	2000 9 77 7 7 5 7 8	200 78 - 95 - 60 - 300 -	770 200 7700 7 7707 7 7775 7	DO8 761 768 753 793	2009 740 739 750 753	2010 728 717 723 749	2011 720 706 702 722	2012 706 699 692 700	2013 692 686 683 689	2014 2 679 5 671 8 669 9 681	2015 665 657 657 668	 2016 652 6644 6644 6653 	6 6 6
Open Seats: Totals Grade K 1 2 3 4	-3371 2004 800 858 800 859 872	-3254 2005 9 811 3 777 7 833 9 800 2 84	2006 9 77 7 77 5 77 5 88 3 88	200 78 - 95 - 60 - 30 - 10 8	77 20 7790 772 7772 7777 7775 3447	DO8 761 768 753 793 776	2009 740 739 750 753 797	2010 728 717 723 749 755	2011 720 706 702 722 751	2012 706 699 692 700 722	2013 692 686 683 689 704	2014 2 679 5 671 8 669 681 691	2015 6655 657 657 668	 2016 652 6644 6643 653 669 	6 6 6 6
Open Seats: Fotals Grade K 1 2 3 4 5	-3371 2004 800 850 800 850 872 843	-3254 2005 2 81 3 777 7 833 7 830 2 84 3 85	2000 9 77 7 77 5 77 5 88 3 88 3 88	5 2000 778 - 975 - 600 - 300 - 110 8 448 8	20 7790 7772 7775 3477 3224)08 761 768 753 793 776 843	2009 740 739 750 753 797 772	2010 728 717 723 749 755 794	2011 720 706 702 722 751 752	2012 706 699 692 700 722 746	2013 692 683 683 689 704 720	2014 679 671 669 669 681 699	 2015 665 657 668 681 686 	 2016 652 6644 6644 653 669 680 	63 63 64 64 64
Open Seats: Fotals Grade K 1 2 3 4 5 6	-3371 2004 800 858 800 859 872 843 963	-3254 2005 2 81 3 77 7 83 3 80 2 84 3 85 3 89	2000 9 77 7 77 5 77 5 88 3 88 3 88 3 88 9 88	200 78 - 95 - 60 - 300 - 448 8 470 8	770 7772 7775 3447 3449	008 761 768 753 793 776 843 830	2009 740 739 750 753 797 772 837	2010 728 717 723 749 755 794 772	2011 720 706 702 722 751 752 791	2012 706 699 692 700 722 746 755	2013 692 686 683 689 704 720 742	2014 679 667 669 669 669 699 699 2 715	2015 665 657 657 668 681 9 686 5 694	2016 5 652 7 644 8 653 669 5 680 4 681	6: 6: 6: 6: 6: 6: 6: 6: 6: 6: 6: 6: 6: 6
Open Seats: Totals Grade K 1 2 3 4 5 6 7	-3371 2004 800 855 800 855 872 843 963 1053	-3254 2005 2 81 3 777 7 833 9 800 2 844 3 855 3 899 3 98	2000 9 77 7 77 5 77 5 88 3 88 3 88 3 88 9 88 2 88	200 78 - 95 - 600 - 300 - 110 8 448 8 770 8 855 8	770 20 7772 7775 7775 3447 3349 3349	>08 761 768 753 793 776 843 830 839	2009 740 739 750 753 797 772 837 817	2010 728 717 723 749 755 794 772 827	2011 720 706 702 751 752 791 763	2012 706 699 692 700 722 746 755 781	2013 692 688 683 689 704 720 742 742	2014 679 661 669 668 669 669 699 699 2715 732	2015 665 657 668 681 688 694 2705	2016 5 652 7 644 7 644 8 653 6 653 6 680 6 680 6 681 5 685	6 6 6 6 6 6 6
Open Seats: Totals Grade K 1 2 3 4 5 6 7 8	-3371 2004 800 858 800 850 872 843 963 1053 1053	-3254 2005 2 81 3 777 7 833 2 880 2 884 3 855 3 898 3 988 5 104	2000 9 77 7 77 5 77 5 88 3 88 3 88 3 88 9 88 2 88 2 9	5 200 778 - 975 - 600 - 300 - 310 - 448 - 855 - 824 -	77 20 7772 777 7775 7775 3347 3347 3347 3341 3343 3341	761 768 753 793 776 843 830 839	2009 740 739 750 753 797 772 837 817 818	2010 728 717 723 749 755 794 772 827 798	2011 720 706 702 722 751 752 791 763 806	2012 706 699 692 700 722 746 755 781 744	2013 692 686 683 689 704 720 742 746 762	2014 679 669 669 718 669 718 732 732	2015 665 657 657 668 681 682 694 705 715	2016 652 6644 6633 6653 669 680 681 683 688	
Open Seats: Totals Grade K 1 2 3 4 5 6 7 8 9	-3371 2004 800 858 800 859 872 843 963 1053 1020 1100	-3254 2005 2 81 3 77 7 83 3 80 2 84 3 85 3 89 3 98 5 104 7 103	2000 9 77 5 77 5 88 3 88 3 88 9 88 2 88 2 9 6 9	5 200 78 - 95 - 60 - 30 - 10 8 48 8 70 8 85 8 224 8 77 -	770 200 7702 7772 7775 7775 3474 743 3547 743 3647 743 3774 743 3775 743 3775 743 3775 743 3775 743 3775 743 3775 743 3775 743 3775 743 3775 743 3775 743	761 768 753 793 776 843 830 839 851	2009 740 739 750 753 797 772 837 817 818 832	2010 728 717 723 749 755 794 772 827 798 798	2011 720 706 702 722 751 752 791 763 806 778	2012 706 699 692 700 722 746 755 781 744 790	2013 692 688 683 689 704 720 742 746 762 724	2 2014 2 679 3 669 9 681 4 699 9 689 2 715 732 2 730 4 742	2015 6657 6577 6657 6680 6880 6880 6880 6880 6880 6880 6894 2705 0715 2710	2016 5 652 7 644 8 653 6 669 5 688 5 688 6 686 6 688 6 696 6 6	
Open Seats: Totals Grade K 1 2 3 4 5 6 7 8 9 10	-3371 2004 800 858 800 850 872 842 905 1055 1026 1100 1025	-3254 2005 2 81 3 77 7 83 2 84 3 85 3 85 3 89 3 98 5 104 7 103 3 106	2000 9 77 5 77 5 88 3 88 3 88 9 88 2 88 2 9 6 9 5 10	5 2000 778 7 975 7 600 7 300 7 110 8 448 8 448 8 855 8 224 8 777 6 001 6	77 20 7790 1 7772 1 7775 1 3474 1 3424 1 3571 1 3637 1 3637 1 3776 1 3777 1 3778 1 3779 1 3779 1 3779 1 3779 1 3779 1 3779 1	761 763 753 793 776 843 830 839 851 866 889	2009 740 739 750 753 797 772 837 817 818 832 832 850	2010 728 717 723 749 755 794 772 827 798 797 819	2011 720 706 702 751 752 791 763 806 778 785	2012 706 699 692 700 722 746 755 781 744 790 763	2013 692 688 683 689 704 720 742 746 762 724 775	2014 2679 6673 6669 681 6691 681 691 2715 2732 2732 2732 3712	2015 665 657 665 668 681 688 684 684 2705 715 2715 2710	 2016 652 644 653 669 680 681 685 688 686 686 687 	6 6 6 6 6 6 6 6 6
Open Seats: Totals Grade K 1 2 3 4 5 6 7 8 9 10 11	-3371 2004 800 855 800 855 872 843 965 1026 1100 1023 96	-3254 2005 2 81 3 777 7 833 9 800 2 844 3 855 3 899 3 988 6 104 7 103 3 106 7 100	2000 9 77 5 77 5 88 3 88 3 88 9 88 2 88 2 9. 6 9 5 100 9 100	5 200 778 7 955 7 600 7 300 7 110 8 448 8 805 8 224 8 777 6 001 6	77 20 7790 1 7772 1 7775 1 3447 1 3449 1 3847 1 3847 1 3948 1 3949	>08 761 768 753 793 776 843 830 839 851 866 889 941	2009 740 739 750 753 797 772 837 817 818 832 850 850 854	2010 728 717 723 749 755 794 772 827 798 798 797 819 817	2011 720 706 702 751 752 791 763 806 778 785 788	2012 706 699 692 700 722 746 755 781 744 790 763 754	2013 692 683 689 704 720 742 746 762 774 775	2014 2 679 669 681 669 681 669 699 2 715 2 732 2 7334 3 712 3 712 4 749	2015 665 657 6657 6657 6681 681 682 7050 7152 7300 7300 6866	2016 652 6644 663 669 680 683 668 688 689 689 689 689 689 689 689 689 689 689 696 697 697	6 6 6 6 6 6 6 6 6 6 6 6 6 6 6 6 6 6 6
Open Seats: Totals Grade K 1 2 3 4 5 6 7 8 9 10 11 12	-3371 2004 800 858 800 850 872 843 1053 1020 1002 1100 1023 966 1111	-3254 2005 9 81 3 77 7 833 9 800 2 844 3 855 3 988 5 1044 7 1033 3 1066 7 1000	2000 9 77 5 77 5 88 3 88 3 88 3 88 9 88 2 88 2 9 6 9 5 100 9 100 3 9	5 200 78 - 95 - 60 - 30 - 10 8 48 8 70 8 224 8 77 - 01 - 020 - 036 10	77 20 7790 775 7775 347 347 344 349 3371 387 3904 9748 9972 9772 9722	>08 761 768 753 793 776 843 830 851 866 889 941 936	2009 740 739 750 753 797 772 837 817 818 832 850 854 911	2010 728 717 723 749 755 794 772 827 798 798 797 819 817 817	2011 720 706 702 751 752 791 763 806 778 785 788 788 789	2012 706 699 692 700 722 746 755 781 744 790 763 754 754	2013 692 686 683 689 704 720 742 746 762 734 734 734	2014 2 679 669 681 669 681 669 712 732 732 733 742 742 749 749 749	2015 665 657 6657 6657 6681 6865 6694 7050 7152 7162 7300 6866 7300 6866 7300 7300 6866 7300	2016 652 6644 653 669 680 681 683 683 683 683 683 683 683 683 683 683 683 694 683 683 694 695 697 702 657	6 6 6 6 6 6 6 6 6 6 6 6 6 6 6
Open Seats: Totals Grade K 1 2 3 4 5 6 7 8 9 10 11 12 Subtotals:	-3371 2004 800 855 800 855 872 843 965 1026 1100 1023 96	-3254 2005 2 81 3 777 7 833 9 800 2 844 3 855 3 898 3 988 4 104 7 103 3 106 7 1000 1 1000 3 1196	2000 9 77 5 77 5 88 3 88 3 88 9 88 2 88 2 9 6 9 5 100 9 100 3 9 8 114	5 200 778 - 975 - 600 - 301 - 401 - 448 - 458 - 855 - 224 - 220 - 220 - 334 -	77 20 7790 775 7775 347 3447 3449 3347 3347 3871 3871 904 972 972 972 2268 1	>08 761 768 753 793 776 843 830 851 866 889 941 936 0846	2009 740 739 750 753 797 772 837 817 818 832 850 854 911 10470	2010 728 717 723 749 755 794 772 827 798 798 797 819 819 817 823 10119	2011 720 706 702 751 752 791 763 806 778 785 788 788 789 9853	2012 706 699 692 700 722 746 755 781 744 790 763 754 754 760 9612	2013 692 688 683 689 704 720 742 746 746 746 746 746 746 746 746 746 746	2014 2 679 669 681 669 681 669 681 691 699 2 715 2 732 2 733 4 742 3 712 4 749 4 705 9175 9175	2015 9 6657 9 6657 9 6657 9 6657 9 6657 9 6657 9 6657 9 6657 9 6686 5 6944 2 7705 9 7152 7102 7302 9 6886 5 722 6 8976	 2016 652 644 663 669 680 681 685 688 696 697 702 657 8748 	6 6 6 6 6 6 6 6 6 6 6 6 6 8 5
Open Seats: Totals Grade K 1 2 3 3 4 5 6 7 8 9 10 11 12 Subtotals: Pct Chg:	-3371 2004 800 855 800 855 800 855 800 855 800 872 843 963 1026 1100 1026 9111 12298	-3254 2005 2 81 3 777 7 833 9 800 2 844 3 855 3 899 3 988 6 104 7 103 3 106 7 100 1 100 8 1196 -2.79	2000 9 77 5 77 5 88 3 88 3 88 9 88 2 88 2 9. 6 9 5 100 9 100 3 9 8 114 -4.5	5 200 78 - 95 - 60 - 30 - 110 8 48 8 70 8 85 8 224 8 777 - 011 - 020 - 336 10 334 112 % -1.	77 20 7790 772 7775 73347 3347 3347 3349 3349 3671 3387 904 9778 9778 902 2268 1 55% -	>08 761 768 753 793 776 843 830 839 851 866 889 941 936 0846 3.7%	2009 740 739 750 753 797 772 837 817 818 832 850 854 911 10470 -3.5%	2010 728 717 723 749 755 794 772 827 798 797 819 819 817 823 10119 -3.4%	2011 720 706 702 751 752 791 763 806 778 785 788 785 788 789 9853 -2.6%	2012 706 699 692 700 722 746 755 781 744 790 763 754 760 9612 -2.4%	2013 692 688 683 689 704 720 742 746 762 774 774 774 774 774 774 774 774 774 77	2014 2 679 669 681 669 681 669 681 669 712 732 732 742 742 742 742 749 749 9175 9175 9272% 9278	2015 665 657 6657 6657 6681 681 682 7050 7152 7162 7300 6866 7300 6866 7300 6866 722 8976 -2.2%	2016 652 644 653 664 663 669 680 681 683 669 680 681 683 683 696 697 702 657 8748 -2.5%	6 6 6 6 6 6 6 6 6 6 6 6 8 5 -2
Open Seats: Totals Grade K 1 2 3 3 4 5 6 7 8 9 10 11 12 Subtotals: Pct Chg: SDC:	-3371 2004 800 855 800 857 843 963 1002 1002 966 111 12298 248	-3254 2005 2 81 3 777 7 833 9 800 2 844 3 855 3 899 3 986 4 104 7 103 3 1066 7 1000 1 1000 3 1196 -2.79 3 21	2000 9 77 5 77 5 88 3 88 3 88 9 88 2 88 2 99 6 9 5 100 9 100 3 9 8 114 -4.5 9 3	5 200 778 - 975 - 600 - 301 - 488 8 870 - 885 8 224 - 601 - 602 - 603 - 770 - 825 - 824 - 820 - 601 - 603 - 610 - 620 - 633 - 734 - 735 -	77 20 7790 772 7775 7737 3447 7434 3244 7434 3347 7434 3347 7434 3347 7434 3449 7434 3741 7434 3742 7434 3743 7444 3744 7444 3745 7444 3745 7444 3745 7444 3745 7444 3745 7444 3745 7444 3745 7444	D08 761 763 753 773 776 843 830 839 851 866 889 941 936 0846 3.7% 362	2009 740 739 750 753 797 772 837 817 818 832 850 854 911 10470 -3.5% 346	2010 728 717 723 749 755 794 772 827 798 797 819 817 817 823 10119 -3.4% 329	2011 720 706 702 751 752 791 763 806 778 785 788 788 789 9853 -2.6% 317	2012 706 699 692 700 722 746 755 781 744 790 763 754 760 9612 -2.4% 309	2013 692 686 683 689 704 720 742 746 762 774 774 774 774 774 774 774 774 774 77	2014 2 679 669 681 669 681 669 681 669 715 732 732 733 712 742 742 742 742 705 9175 -2.2% 298	2015 665 657 6657 6657 6657 6657 6657 6657 6657 6657 6657 6657 6651 6652 6654 6654 6654 6654 6654 6654 7050 7152 </td <td>2016 652 644 653 664 663 669 680 683 669 680 669 680 681 683 696 697 697 702 657 8748 -2.5% 288</td> <td>66 66 66 66 66 66 66 66 85 -22</td>	2016 652 644 653 664 663 669 680 683 669 680 669 680 681 683 696 697 697 702 657 8748 -2.5% 288	66 66 66 66 66 66 66 66 85 -22
Open Seats: Totals Grade K 1 2 3 3 4 5 6 7 8 9 10 11 12 Subtotals: Pct Chg:	-3371 2004 800 850 800 850 872 842 963 1002 1002 966 1111 12298 248 12540	-3254 2005 2 81 3 77 7 83 9 80 2 84 3 85 3 89 3 98 4 104 7 103 3 106 7 100 1 100 3 1196 -2.79 3 21 1218	2000 9 77 5 77 5 88 3 88 3 88 9 88 2 88 2 99 6 9 5 100 9 100 3 9 8 114 -4.5 9 3	5 200 778 - 975 - 975 - 300 - 310 - 448 - 448 - 870 - 885 - 224 - 201 - 202 - 336 - 337 - 338 - 339 - 340 - 370 -	77 20 7790 772 7775 7737 3447 7434 3244 7434 3347 7434 3347 7434 3347 7434 3449 7434 3741 7434 3742 7434 3743 7444 3744 7444 3745 7444 3745 7444 3745 7444 3745 7444 3745 7444 3745 7444 3745 7444	>08 761 768 753 793 776 843 830 839 851 866 889 941 936 0846 3.7%	2009 740 739 750 753 797 772 837 817 818 832 850 854 911 10470 -3.5%	2010 728 717 723 749 755 794 772 827 798 797 819 819 817 823 10119 -3.4%	2011 720 706 702 751 752 791 763 806 778 785 788 785 788 789 9853 -2.6%	2012 706 699 692 700 722 746 755 781 744 790 763 754 760 9612 -2.4% 309 9921	2013 692 688 683 689 704 720 742 746 762 774 774 774 774 774 774 774 774 774 77	2014 2 679 669 681 669 681 669 681 669 715 732 732 734 742 742 736 742 749 705 715 705 722 705 722 705 749 705 722 705 722 705 722 705 722 705 749 705 722 705 722 705 749 705 749 705 749 707 749 707 749 707 749 707 749 707 749 747 749 747 749 747 749 747 749 747 749	2015 665 657 6657 6657 6657 6657 6657 6657 6657 6657 6657 6657 6651 6652 6653 6644 6654 6654 6674 7055 7102 7103 7104 7105 7105 7104 </td <td>2016 652 644 653 664 663 669 680 683 669 680 681 683 696 697 702 657 8748 -2.5% 9036</td> <td>66 66 66 66 66 66 66 66 66 66 85 -22 22</td>	2016 652 644 653 664 663 669 680 683 669 680 681 683 696 697 702 657 8748 -2.5% 9036	66 66 66 66 66 66 66 66 66 66 85 -22 22




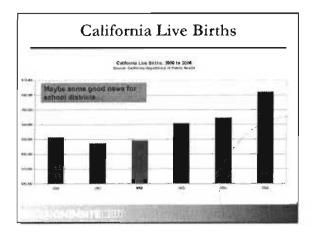
Presentation


- Setting the context: Live Births and K-12 Enrollment in the State of CA
- Key Community Demographic Trends within the SMMUSD
- SMMUSD Student Enrollment Forecast

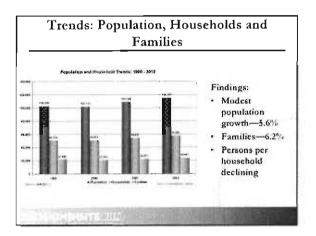


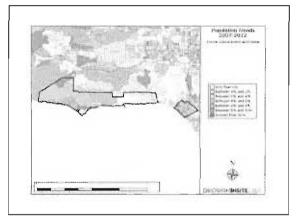


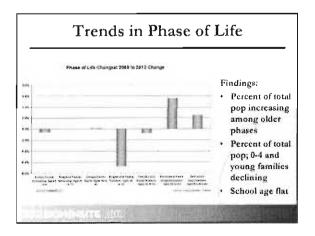


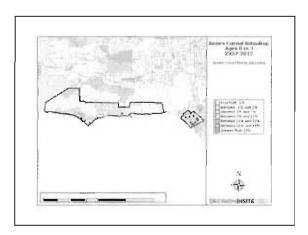


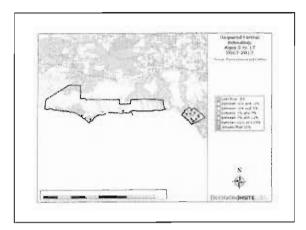










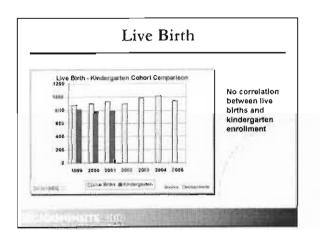






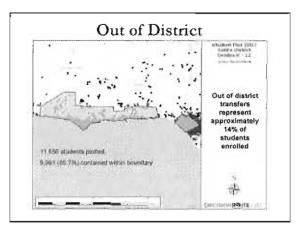
4 Year History	Change
Kindergarten	98%
Gr K-5	95%
Gr 6-8	86%
Gr 9-12	92%
District	93%




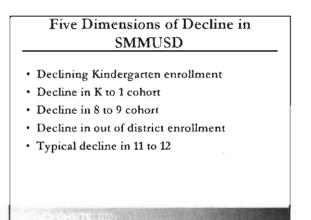



	Cohort Chang	a floot Th	Waran
Cohort	Percent Percent	e Past 11 +/-	Significar
K - I	0.00		Dignatod
1 = 2	9756		
2>3	0.8%		1.000
3 > 4	100%		
4 > 5	100%		
5 9 11	100%		
8 > 7	103%	****	
2 6 B	100%		1
8 = 11	9.0%		
9 × 10	BB %		
10 + 11	99%		
11 > 12	07m	_	

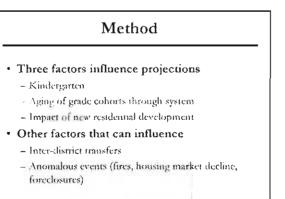
ada di	200.4	2005	2006	2007	NOTE:
	609	919	376	150	
	100	1 227	195	.12	Kindergarten history show decline
2	807	810	7¢0	192	accune
	808	005	890	725	Unusual decline as cohorts
4	372	047	-10	947	age from
5	841	195.3	848	824	K to 1
6	261	499	873	040	•8 to 9
7	1053	1962	225	971	•8 10 9
1.00	11110	1842	. 104.		More typical decline
. 15	1491	10100	9.75	434	•10 to 11
20	102.3	1005	1022	979	
13	188.0	1009	1000	972	•11 to 12
17	1111	1003	\$26	1002	



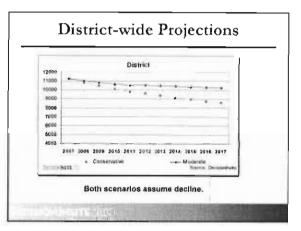




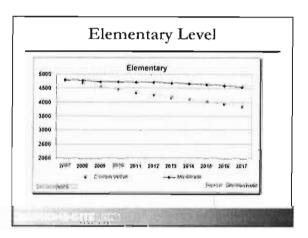


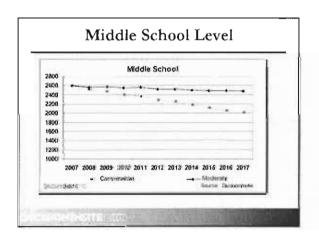


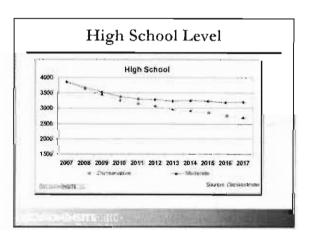
	Key Assump	tions
1,	ections completed	
		nlanuur
– Moderate	sunable for facilities	
– Moderate		rojection
– Moderate	sunable for facilities	rojection



	ompared	
Change by Level	Conservative	Moderate
Kindergarten Only	N.	75
Change	695)	905
GrK-6	4266	472
Chango	0Ph	961
Gr6-8	2282	251
Charge	.88%	073
Gr 9-13	3068	329
Charge	90%	85.9
District	9515	10533
Change	.85%	835



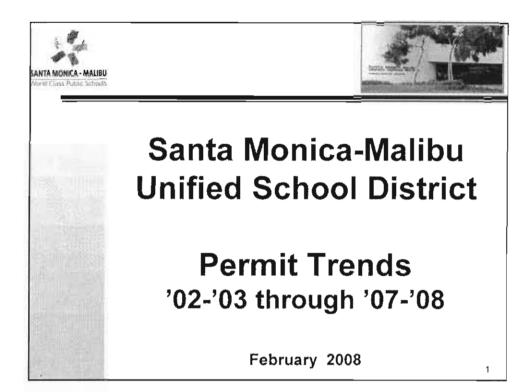




General Conclusions

- The community served by SMMUSD is aging
- Kindergarten enrollment is flat to declining and projected to decline in both conservative and moderate projections
- Declines in cohort history between grades 1 and 2 and 8 and 9 contributes to projected decline
- Out of district enrollment declining
- Overall, the district is projected to decline in both the conservative and moderate projections

Thank you



	Enrolime	nt & Darm	100/02-03	to 03.041	—— r		hange (+/-	
	2002-2003			2003-2004			-03 to 03-0	,
Enroll.	Permits	Total	Enroll.	Permits	Total	Enroll.	Permits	Total
								1
y l								-
8					_			
						-		
lit								-
				1	-	1		
		_		-				
		-						
IS								
AS								
1								
10,349	2,440	12,789	10,561	2,281	12,842	212	-159	53
	y e e f f f f f f f f f f f f f f f f f	y ee olt f f is As	y	y y ee is s s s s s s s s s s s s s s s s s	y	y	y	y

SANTA MONICA - MALIBI Monici Classe Publice Scholar	J	rollm	ent &	Perr	nit Da	<u>ibu U</u> ata by ough	Sch			
			Enrollme	nt & Perm	1its (03-04	to 04-05)		C	hange (+/-)
			2003-2004			2004-2005			-04 to 04-0	
		Enroll	Permits	Total	Enroll.	Permits	Total	Enroll.	Permits	Total
	Cabrillo				275	65	340			
	Franklin	· · · · · ·			725	02	787			
	Grant				586	74	660			
	McKinley				335	73	408		1	
	Muir			-	310	41	351			
	Pt. Dume	Ĩ			303	9	312			
Note:	Rogers		-		512	124	636			
Detailed	Roosevelt				705	76	781	1		
	Wøbster		1		365	59	424			
data by site	JAMS				944	208	1,152			
is not	Lincoln				1,094	189	1,283			
available for	Malihu HS				635	80	715			
the 02-03	Malibu MS				534	77	611			
and 03-04	SAMOHI	1	-		2,550	821	3,371			
	District*	10.561	2,281	12,842	9,873	1,958	11,831	-688	-323	-1,011

	EU					ata by				
Public Scho	Fis	cal Y	ear 20	004-0	5 thr	ough	2005	-06		
			r* +1				T			
			Enrollmer 2004-2005	at & Perm		2005-2006			hange (+/-	<i>,</i>
		Enroll.	Permits	Total	Enroll.	Permits	Total	Enroll.	Permits	Total
	Cabrillo	275	65	340	263	61	324	-12	-4	-11
	Franktin	725	62	767	744	53	797	19	-9	10
	Grant	586	74	660	588	68	656	2	-6	
	McKinley	335	73	408	337	63	400	2	-10	
	Muir	310	41	351	288	32	320	-22	-9	-3
	Pt. Dume	303	9	312	289	6	295	-14	-3	-1
	Rogers	512	124	636	496	107	603	-16	17	.3
	Roosevelt	705	76	781	702	56	758	-3	-20	-2
	Webster	365	501	424	355	40	403	-10	-11	-2
	JAMS	944	208	1,152	927	221	1,148	-17	13	
	Lincoln	1,094	189	1,283	1,048	167	1,215	-46	-22	-61
	Malihu HS	635	80	715	642	80	722	7	Ũ	
	Malibu MS	534	77	611	498	69	567	-36	-8	-4
	SAMOHI	2,550	1321	3,371	2,538	716	3,254	-12	-105	-11
		9.873	1.958	11.831	9,715	1.747	11,462	-158	-211	-369

Santa Monica-Malibu USD

Enrollment & Permit Data by School

Fiscal Year 2005-06 through 2006-07

18

		Enrollmer	st&Perm	nits (05-06	to 06-07)		C	hange (+/-	}
		2005-2006			2006-2007		05	-06 to 06-0	7
2	Enroll.	Permits	Total	Enroll.	Permits	Total	Enroll.	Permits	Total
Cabrillo	263	61	324	225	58	283	-38	-3	-4
Franklin	744	53	797	766	35	901	22	-18	
Grant	588	68	656	588	68	656	0	0	1
McKinley	337	63	400	351	43	394	14	-20	-4
Muir	288	32	320	278	31	309	-10	-1	-1
Pt. Dume	289	6	295	280	5	285	-9	-1	-10
Rogers	496	107	603	472	79	551	-24	-28	-5:
Roosevelt	702	56	758	717	38	755	15	18	
Webster	355	48	403	369	35	404	14	-13	1
JAMS	927	221	1,148	816	226	1.042	-111	5	+10
Lincoln	1,048	167	1,215	1,028	160	1,188	-20	.7	-2
Malihu HS	642	80	722	687	92	779	45	12	5
Malibu MS	498	69	567	454	55	509	-44	-14	-51
SAMOHI	2,538	716	3,254	2.461	593	3,054	-77	-123	-200
District*	9,715	1,747	11,462	9,492	1,518	11,010	-223	-229	-452

	LIBU	rollm	ent &	Perr	nit Da	<u>ibu U:</u> ata by ough	Sch			
Jaio Politik, M.O				-00		ougn	2007	-00		
	1.		Enrollmer	nt & Perm	and the second se				hange (+/-	
			2008-2007			2007-2008	40.00		-07 to 07-0	
	0.0.0	Enroil,	Permits	Total	Enroli	Permits	Total	Enroll.	Permits	Total
	Cabrillo	225	58	283	238	57	295	13 D	-1	12
	Franklin	766	35	801	766	26	792		-9	
	Grant	588	68 43	656 394	584 392	56	640 427	4	-12	-16
	McKinley Muir	351 278	43	394	283	25	308	41	-8	3.
	Pt. Dume	280	5	285	282	20	288	2		
	Rogers	472	79	551	471	58	529	-1	-21	-22
	Roosevelt	717	38	755	699	34	733	18	-4	-22
	Webster	369	35	404	351	28	379	-18	-71	-25
	JAMS	816	226	1.042	789	213	1.002	-27	-13	-40
	Lincoln	1.028	160	1,188	1.052	124	1,176	24	-36	-12
	Malihu HS	687	92	779	677	85	762	-10	-7	-1
	Malibu MS	454	55	509	435	48	483	-19	.7	-26
	SAMOHI	2,461	593	3,054	2,453	536	2,989	-8	-57	-65
	District*	9,492	1.518	11,010	9,472	1,331	10,803	-20	-187	-207

Santa Monica-Malibu USD

Enrollment & Permit Percentage by School

Fiscal Year 2004-05 through 2007-08

ANTA MONICA - MALIBU

		Permit Percentage by Site by Year							
		04-05		05-06		06-07		07-08	
		Resident	Permit	Resident	Permit	Resident	Permit	Resident	Permit
Note: Detailed data by site is not available for the 02-03 and 03-04 school years	Cabrillo	80.9%	19.1%	81.2%	18.8%	79.5%	20.5%	80.7%	19.3%
	Franklin	92.1%	7.9%	93 4%	6.6%	95.6%	4,4%	96.7%	3.3%
	Grant	88.8%	11.2%	89.6%	10.4%	89.6%	10,4%	91.3%	8.8%
	McKinley	82.1%	17.9%	84.3%	15.8%	89.1%	10.9%	91.8%	8 2%
	Muir	88.3%	11.7%	90.0%	10.0%	90.0%	10.0%	91,9%	8.1%
	Pt. Dume	97.1%	2.9%	98.0%	2.0%	98.2%	1.8%	97.9%	2.1%
	Rogers	80.5%	19.5%	82.3%	17.7%	85.7%	14.3%	89,0%	11.0%
	Roosevelt	90.3%	9.7%	92 6%	74%	95 0%	5.0%	95.4%	4.6%
	Webster	86.1%	13.9%	88 1%	11.9%	91 3%	8.7%	92.6%	7.4%
	JAMS	81.9%	18.1%	80.7%	19.3%	78 3%	21 7%	78.7%	21.3%
	Lincoln	85.3%	14.7%	86 31%	13.7%	86 5%	13.5%	89.5%	10.5%
	Malinu HS	88.8%	11.2%	88.9%	11.1%	88.2%	11.8%	88.8%	11.2%
	Malibu MS	87,4%	12.6%	87.8%	12.2%	89.2%	10.8%	90.1%	9,9%
	SAMOHI	75.6%	24.4%	78.0%	22.0%	80.6%	19.4%	82,1%	17.9%
	District*	83.5%	16.5%	84.8%	15.2%	86.2%	13.8%	87.7%	12.3%

